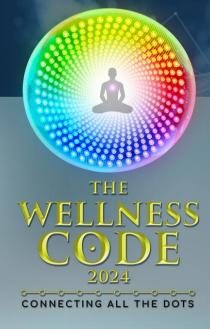



GRADUATION DAY HANDBOOK YOUR COMPLETE GUIDE TO A MEMORABLE CEREMONY





KALEWALĀNAI The venue

Location: Royal Hawaiian Center 2201 Kalākaua Avenue, Building A, Level 4 Honolulu, HI 96815

Nestled above the vibrant energy of Waikīkī, Ka Lewa Lānai is situated on the top level of Building A at the Royal Hawaiian Center. Simply head to Building A and take the escalators or elevator to Level 4.

Parking

Royal Hawaiian Center's parking garage entrance is located at the intersection of <u>Royal</u> <u>Hawaiian Avenue & Don Ho Lane</u>.

You can access the parking garage from either Lewers Street or Royal Hawaiian Avenue. From Lewers Street, turn left onto Don Ho Lane and enter to your left. If approaching from Kalākaua Avenue, turn right onto Royal Hawaiian Avenue and enter to your right into the garage.





DRESS CODE

The dress code for the Graduation Ceremony is sophisticated and semi-formal or upscale Aloha attire.

Please refrain from wearing jeans or beachwear. This is your special graduation moment, so feel free to dress to impress.

We'll be capturing numerous photos, so we encourage you to put your best foot forward. Keep in mind, you'll be wearing the same outfit for the evening portion, so opt for comfort as well.

ORDER OF EVENTS

11:00 AM Graduation Regalia Pick Up

Graduates to pick up their regalia at the designated pick-up station. Bathrooms are available for your convenience. Please make sure to collect your regalia and get ready for the Rehearsal! If you're a past graduate and did not order a re-print of your diploma and diploma casing and are bringing your own, please ensure you drop it off at the regalia pickup table before 1:00 PM.

GDV Devices Available To Scan

All event attendees can perform a final Bio-Well scan to observe the changes in their energy field since the scans on days two and/or three.

Light Refreshments will be available

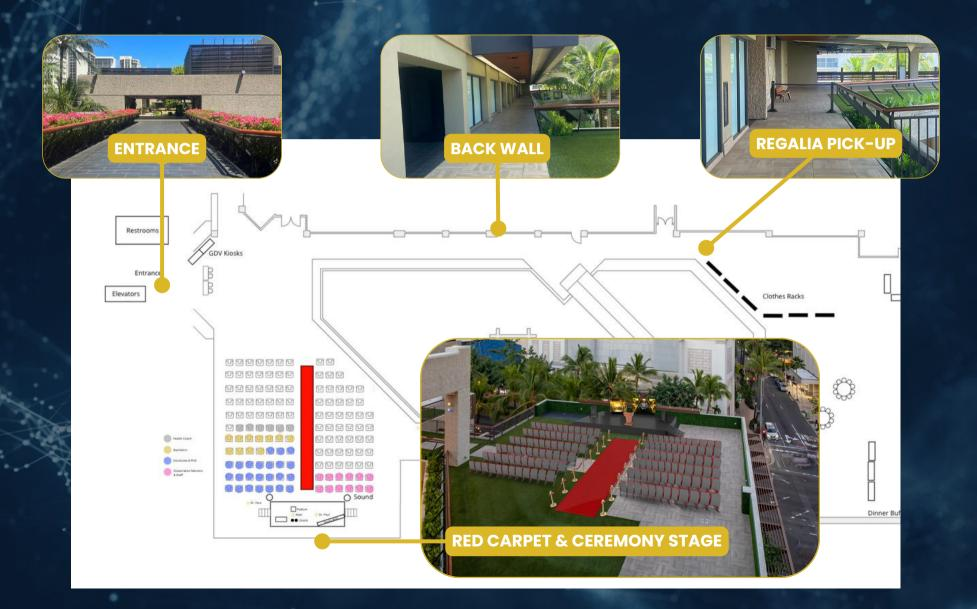
1:15 PM	Commencement Ceremony Rehearsal for Participating Graduates
2:00 PM	Graduation Ceremony of Fall 2024 Begins Guests can attend and watch the ceremony for free
4:30 PM	Graduate Group Photo



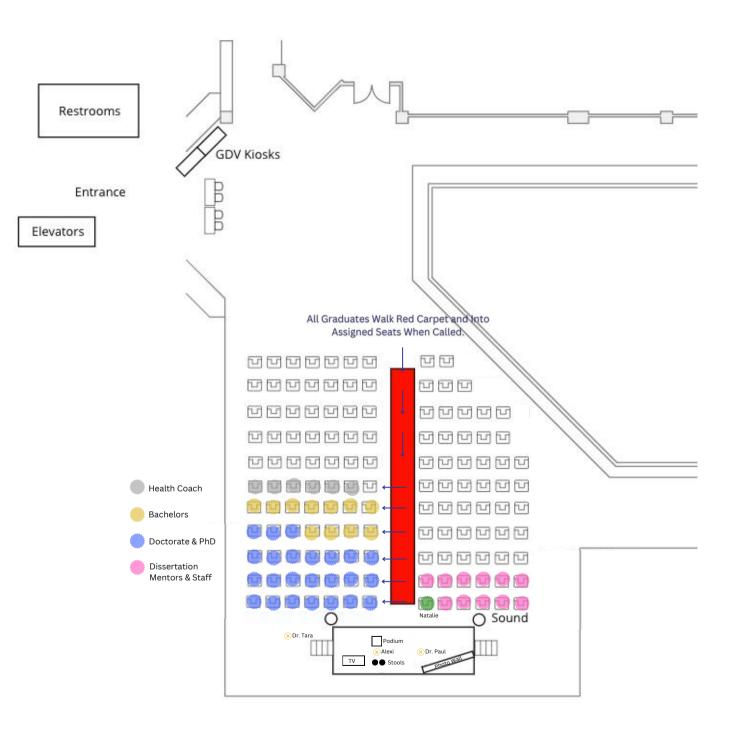
COMMENCEMENT CEREMONY SCHEDULE & INSTRUCTIONS

- 1:15 PM Graduates Rehearsal (Meet at Back Wall)
 1:45 PM Graduates Line Up for Commencement Ceremony to Begin
 2:00 PM Opening Speech by Alexi Drouin
 2:05 PM Welcome Address by Dr. Paul Drouin
 2:10 PM Graduation Ceremony
 4:25 PM Closing Speeches
 4:30 PM Group Graduate Photos
- **Preparation:** Graduates will line up against the back wall, organized by program and in alphabetical order by last name.
- Step 1 Entrance: After a brief introduction, all graduates will walk the red carpet and take their assigned seats.
- Step 2 Receiving Your Diploma:
 - When your category is called, you will get up row by row and line up at the base of the stage.
 - When the name of the person ahead of you is called, go to Dr. Tara Deniz located at the base of the stage to receive your lei and conduct a final appearance check.
 - When your name is called, proceed onto the stage where Alexi Drouin, Vice President of Quantum University, will present you with your diploma cover.
 - You will have 1 minute to share a few words after receiving your diploma from Alexi Drouin. Please do not exceed this time limit, as we will signal you and gradually increase the music if needed.
 - After your speech, proceed to the Photo Wall. A professional photo will be taken with Dr. Paul Drouin first, followed by an additional individual photo.
- **Step 3 Exit:** After your photos, you will exit the stage and return to your assigned row.

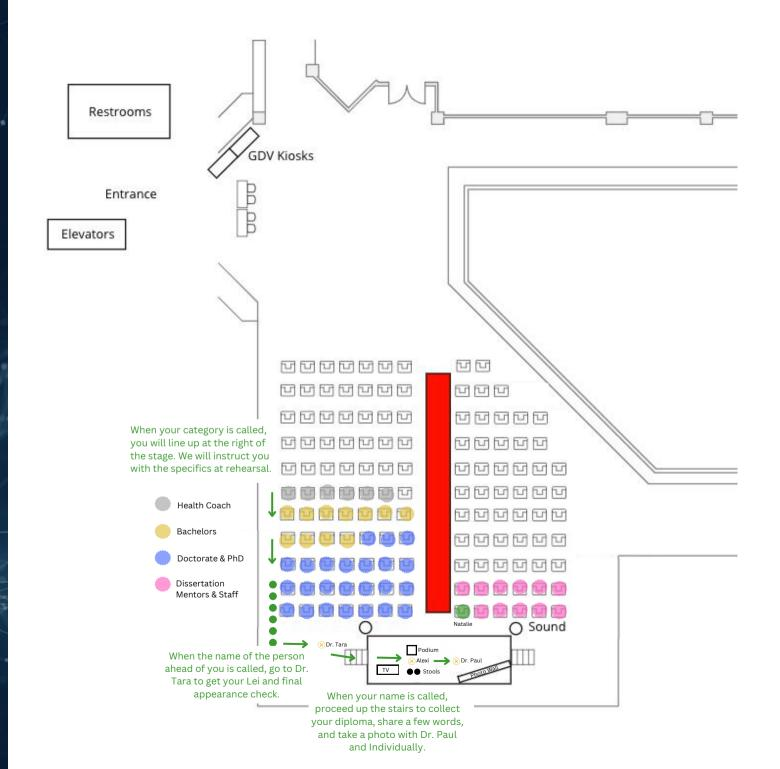
LAYOUT



STEP 1 ENTRANCE

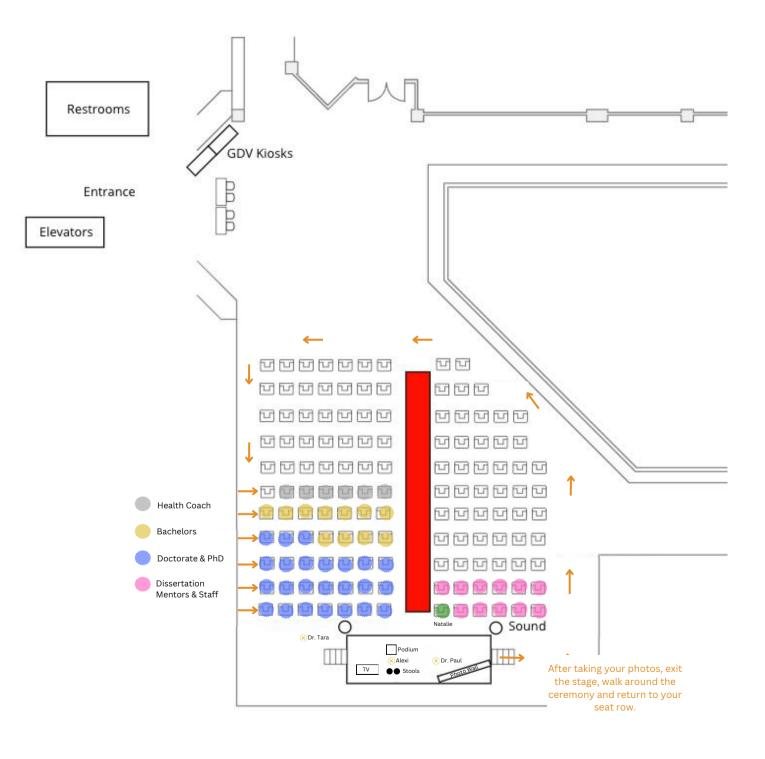


STEP 2 RECEIVING YOUR DIPLOMA



STEP 3

EXIT






GROUP GRADUATE PHOTOS INSTRUCTIONS

At the end of the ceremony, we will begin with a group photo for Health Coaches, followed by a combined photo for Bachelor's, Master's and Doctorate and PhD graduates. During the rehearsal, we will give clear instructions on where each group should gather after the ceremony and how you will be organized for the photos.

At the end of the ceremony (approximately 4:30 PM), please head to your designated gathering area as directed, and our team will guide you to your specific spot for each group photo.



EVENING LŪ'AU SCHEDULE & INSTRUCTIONS

Please note that tickets are required for this event. If you haven't purchased your ticket yet and would like to attend, be sure to secure it as soon as possible! Use the coupon code QU5024 upon check-out for 50% off your ticket.

5:00 PM Lūʿau Check-In Begins, take your seats!
6:00 PM Inaugural Student Awards Begin
7:00 PM Lūʿau Continues
8:00 PM Evening Ends

2024 Student Award Categories

Professional Achievement Awards Exponential Healthcare Master Innovation and Technology

Community Engagement Awards Alumni Association Legacy Award Community Support Champion

Academic Achievement Awards Commitment to Completion Award Outstanding Dissertation Award

Holistic Health Valedictorian Award



WE LOOK FORWARD TO WELCOMING YOU SOON!

