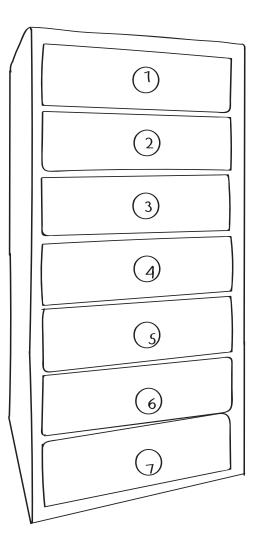


#### Waseca Reading Program

# Pink Workbook

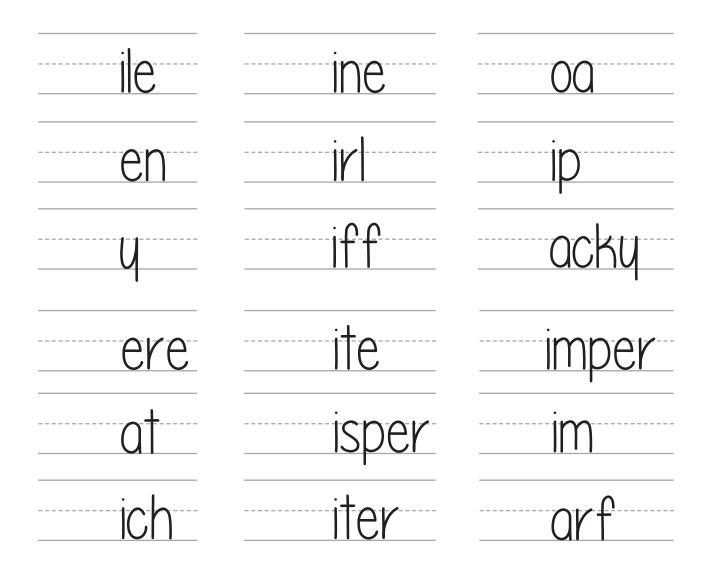





I. Spell the words in Pink I with the moveable alphabet. Check the box when you are done.



2. Add wh at the beginning to make a new word. Read the words to yourself. Notice how the h is not spoken.



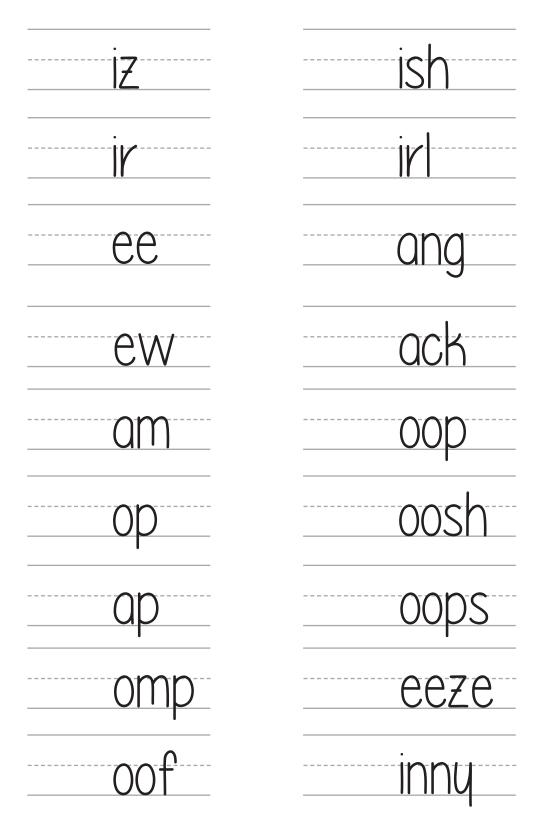
3. Match all of the labels in Pink I to the pictures. Check the box when you are done. Then, write the words in your best handwriting.



.	 Ц.	
2.	 5.	
3.	 6.	

4. Try to find new words that begin with wh and have a silent h. A dictionary may be helpful.


5. Many words that begin with wh make a word that imitates a natural sound. The words are like sound effects and are called an onamatopoeia (on-uh-mat-uh-pee-uh). Add wh at the beginning to make a new word. Read the words to yourself and listen to the sounds they make.



6. Learn the sight words below by listening to the words read aloud as they are pointed to. Then, point to the words when they are read aloud. When you are ready, read the words that you have learned.



7. Read the words in the box below. Use the words to fill in the blanks in the definitions that follow.

finally	famous	except	beautiful
guess	correct	weight	movement

\_\_\_\_\_ means at the end of a period of time.

\_\_\_\_\_ is used to say that something is true or right.

To \_\_\_\_\_\_ is to offer an idea when you don't really know.

\_\_\_\_\_ describes the act of moving something or someone from one place or position to another.

\_\_\_\_\_ is how heavy something is.

\_\_\_\_\_ describes something or someone that many people know about.

\_\_\_\_\_ describes something that is pleasing to look at.

\_\_\_\_\_ is used to not include something or someone.

8. Have a classmate or an adult read each of the Pink I label cards aloud so that you can write the words down without looking.

.	 4.	
2.	 5.	
3.	 6.	

9. Read the Pink I phonogram booklet to an adult. Check the box when you are done.



IO. Read the words in the box below. Use the words to fill in the blanks in the sentences that follow.

	whisk	when	whinny	which		
	whirl	white	whale	whispered		
Bet	ty		a secret in Sh	aron's ear.		
The	killer	is	is at the top of the food chain.			
are we going on a trip?						
He used a to beat the eggs.			Jgs.			
l listened for the			of the horse.			
She wore a			dress for her wedding.			
one do you v			o you want to	get?		
The	girls like to spin an	id		around.		

### Pink 2

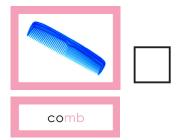
I. Spell the words in Pink 2 with the moveable alphabet. Check the box when you are done.



2. Add mb at the end to make a new word. Read the words to yourself. Notice how the b is not spoken.



3. Match all of the labels in Pink 2 to the pictures. Check the box when you are done. Then, write the words in your best handwriting.



.	
2.	
3.	
Ц.	
5.	

4. Try to find new words that use -mb. A dictionary may be helpful.


5. Learn the sight words below by listening to the words read aloud as they are pointed to. Then, point to the words when they are read aloud. When you are ready, read the words that you have learned.



6. Read the words in the box below. Use the words to fill in the blanks in the definitions that follow.

	blood	person	suggest	quickly		
	exciting	ready	minutes	front		
		means the place	at the head or b	eginning.		
To		is to give an ic	dea of something	to think about.		
	means able to be used or to do something.					
	are units of time equal to 60 seconds each.					
an	describes something that causes interest and strong good feelings.					
А	A is a human being.					
an	is the red fluid that travels through the veins and arteries of the body.					
	describes how something happens in a short time.					

7. Have a classmate or an adult read each of the Pink 2 label cards aloud so that you can write the words down without looking.

.	
2.	
3.	
Ц.	
5.	

8. Read the Pink 2 phonogram booklet to an adult. Check the box when you are done.



Read the words in the box below. Use the words to fill in the blanks in the sentences that 9. follow.

	limb	crumbs	plumber	thumbs
	divebomb	combed	lamb	numb
My	fingers were so	o cold that the	ey were	
Ste	ve	his	hair to get rec	ady for the party
The	birds like to get	the		that we drop.
Dac	Dad called a to fix the toilet.			
We were surprised to see a new in the flock of sheep.				
	A bluejay will other birds to chase then away.			
up means OK.				
Α_		fell f	from the tree	during the storm

### Pink 3

Ι.	L
dn	ΤA
uu	IU.

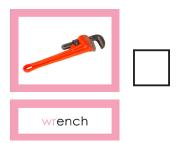
I. Spell the words in Pink 3 with the moveable alphabet. Check the box when you are done.



2. Add wr at the beginning to make a new word. Read the words to yourself. Notice how the w is not spoken.



3. Match all of the labels in Pink 3 to the pictures. Check the box when you are done. Then, write the words in your best handwriting.



-  . -	 5.	
2.	 6.	
3	 7.	
- Ч	 8.	

4. Try to find new words that use wr. A dictionary may be helpful.



5. Learn the sight words below by listening to the words read aloud as they are pointed to. Then, point to the words when they are read aloud. When you are ready, read the words that you have learned.



6. Read the words in the box below. Use the words to fill in the blanks in the definitions that follow.

dollar	course	ocean	nothing
contain	building	surface	produce

A \_\_\_\_\_ is the top or outside layer of something.

The \_\_\_\_\_ is a vast body of salt water that covers most of the Earth.

A \_\_\_\_\_ is something that has a roof and walls and is where people live, work, do things, or store things.

To\_\_\_\_\_ is to have something inside.

A \_\_\_\_\_ describes a plan or path to move along.

To \_\_\_\_\_\_ is to make something.

\_\_\_\_\_ means not anything.

\_\_\_\_\_ is the name for paper money in many countries.

7. Have a classmate or an adult read each of the Pink 3 label cards aloud so that you can write the words down without looking.

	5.
2	6.
3.	7.
Ч.	б

8. Read the Pink 3 phonogram booklet to an adult. Check the box when you are done.



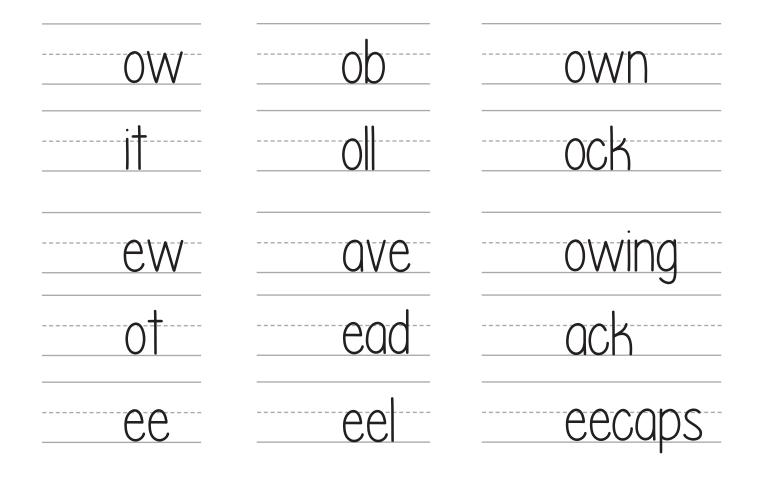
9. Read the words in the box below. Use the words to fill in the blanks in the sentences that follow.

	wretched	wreck	wrench	written		
	wreath	wring	wrong	wristbands		
	ere was a e traffic.		on the road	l that backed up		
Ιh	I handed Dad a to fix the pipe.					
Sh	She put a on the door for the holidays.					
Th	The rag will not drip if you it out.					
Fidel likes to wear when he plays tennis						
We	e took a		_ turn and got l	ost.		
Wł	nen the girl got sic	k, she felt		for days.		
	e poem was hool.		by a youn	g student at our		

I. Spell the words in Pink 4 with the moveable alphabet. Check the box when you are done.



2. Add kn at the beginning to make a new word. Read the words to yourself. Notice how the k is not spoken.



3.	Match all of the labels in Pin when you are done. Then, w		
	which you are done. Then, w	nne nie words in your best handwrnni	ig.
			knife
		Ч.	
	2.	5.	
	3.	6.	
	7		

4. Try to find new words that use kn. A dictionary may be helpful.



5. Learn the sight words below by listening to the words read aloud as they are pointed to. Then, point to the words when they are read aloud. When you are ready, read the words that you have learned.



6. Read the words in the box below. Use the words to fill in the blanks in the definitions that follow.

carefully	science	ago	stood
usually	decide	island	machine

\_\_\_\_\_ describes how something happens with care.

An \_\_\_\_\_ is a piece of land surrounded by water.

\_\_\_\_\_ is the study of the nature of the Universe that is discovered through experiments and careful watching.

To \_\_\_\_\_\_ is to choose or make up your mind about something.

\_\_\_\_\_ is what happens most often.

\_\_\_\_\_ means having gotten to your feet.

A \_\_\_\_\_ is a piece of equipment that does work when it is given power.

\_\_\_\_\_ means in the past.

7. Have a classmate or an adult read each of the Pink 4 label cards aloud so that you can write the words down without looking.

.		Ч.	
2.		5.	
3.		6.	
	7.		

8. Read the Pink 4 phonogram booklet to an adult. Check the box when you are done.



Read the words in the box below. Use the words to fill in the blanks in the sentences that 9. follow.

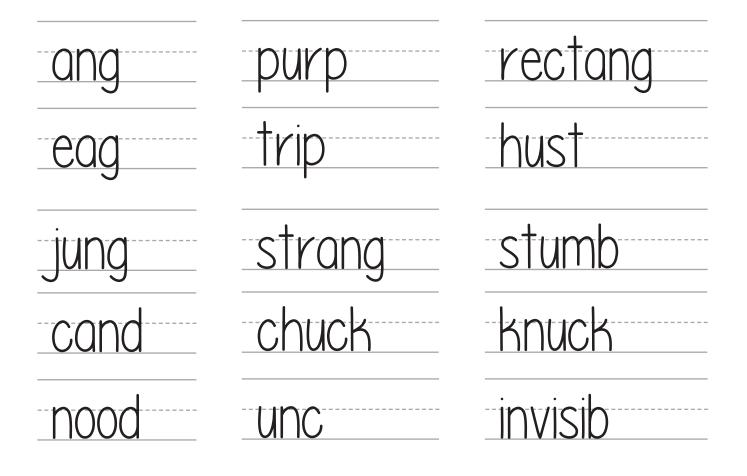
	knock	know	knitting	doorknob			
	knoll	knee	knack	knead			
Уоц	u have to		the doug	h to make bread.			
Her	Her grandmother was a cap for her.						
Charlie has a for getting out of trouble.							
Bess fell off her bike and scraped her							
lt v	vas so hot outsic	le that you co	ould burn your f	nand on a			
We walked to the top of a grassy to have a picnic.							
	I a lot about sharks.						
† is	s good manners 1	0		first.			

### Pink 5

I. Spell the words in Pink 5 with the moveable alphabet. Check the box when you are done.



2. Add le at the end to make a new word. Read the words to yourself. Notice how the e at the end is not spoken.



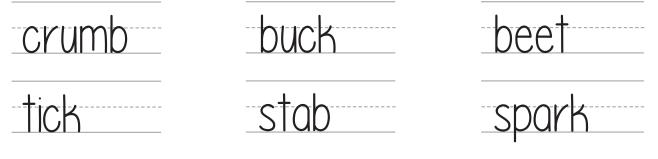
Match all of the labels in Pink 5 to the pictures. Check the box when you are done. Then, write the words in your best handwriting.

3.

4. Try to find new words that have -le at the end. A dictionary may be helpful.



5. You can add -le to the end of an existing word and change the meaning. Add -le to the words below. Read the words aloud. How does the meaning change when you add -le?



6. When you add -le to the end of a word, the first syllable can become an open syllable and have a long vowel sound. Add -le to the words below. Read the words aloud.



7. Many words with -le at the end of the word have a double consonant. This leaves a consonant at the end of the first syllable. Add -le to the words below. Read the words aloud.



 If you add -able to a word as a suffix, you can change a verb to an adjective that means capable of doing something. Add -able to the following verbs to make words. Read the words aloud.

do	bear	favor
use	read	collect
fix	laud	afford
pay	suit	reason
like	drink	remark

9. Sometimes you have to drop a silent e before adding -able as a suffix. Cross out the silent e and write -able at the end of the words. Read the words aloud.

liveable	desire	erase
cure	advise	prove
quote	excite	remove

10. Learn the sight words below by listening to the words read aloud as they are pointed to. Then, point to the words when they are read aloud. When you are ready, read the words that you have learned.



11. Read the words in the box below. Use the words to fill in the blanks in the definitions that follow.

	system	warm	force	understand			
	brought	center	common	scientist			
A tog	gether.	is a group of	related parts th	nat move or work			
		_ describes somet	hing that is almo	ost hot.			
А	A is power or strength.						
То	o is to know the meaning of something.						
А	is the middle point of something.						
pe	describes something that is true of many people.						
	means having come with something to a place.						
A WI	A is a person who is trained in science an who works in the field.						

31

12. Have a classmate or an adult read each of the Pink 5 label cards aloud so that you can write the words down without looking.

.		4.	
2		5.	
3		6.	
	7.		

13. Read the Pink 5 phonogram booklet to an adult. Check the box when you are done.



14. Read the words in the box below. Use the words to fill in the blanks in the sentences that follow.

	crumble	stable	ladle	dribble		
	marbles	saddle	candle	pebble		
The	e flame of the		flickered	out.		
The	The basketball player can for hours.					
The	The cookie will if you put it in your pocket.					
They kept the horses in a beautiful						
Mc	om used a		to dish out the	soup.		
Do you know how to put a on a horse?						
Kim has a collection of in a felt bag.						
Jac	Jack can skip a flat across the pond.					

### Pink 6

1	1.1	L
0	$\cap$	ΓA
u	U	ГU

I. Spell the words in Pink 6 with the moveable alphabet. Check the box when you are done.



2. Use each of the letters in the gray boxes to make a word with -ight, -ought, -eigh, -eight, -igh, and -ough. Write each word under its word family. Read the words in the lists. Do the words with -ough make a different sound than the other words?

t s n r fr l br m sl fl bl kn -ight	b s br f th dr -ought	sl w n -eigh	v fr sl -eight
		th h -igh	r t -ough

3. Match all of the labels in Pink 6 to the pictures. Check the box when you are done. Then, write the words in your best handwriting.





caught

.	 5.	
2.	 6.	
3.	 7.	
Ц.	 - 8	

4. Try to find new words that use a silent gh.

 _	
 -	
 -	
-	
 -	
 _	
 -	
 _	
 -	
 -	
 -	
 -	

5. Learn the sight words below by listening to the words read aloud as they are pointed to. Then, point to the words when they are read aloud. When you are ready, read the words that you have learned.



6. Read the words in the box below. Use the words to fill in the blanks in the definitions that follow.

though	observe	clear	thousand		
language	rhythm	equation	government		
Α	is a number	r equal to ten hi	undreds.		
	describes someth	ning that can be	e seen through.		
A written for people	I		I		
То	is to	watch carefullu	1 and take note.		
is a regular repeated pattern of sounds or movements.					
An is a number sentence that shows that two parts are equal.					
	_ means in spite (	of a fact.			
Α	is a gi	roup of people v	who control a city,		
state, or country and make choices that affect the people there.					

7. Have a classmate or an adult read each of the Pink 6 label cards aloud so that you can write the words down without looking.

.	 5.	
2.	 6.	
3.	 7.	
Ц.	 Ø.	

8. Read the Pink 6 phonogram booklet to an adult. Check the box when you are done.



9. Read the words in the box below. Use the words to fill in the blanks in the sentences that follow.

	dough	freight	fought	neigh
	sleigh	straight	rough	bought
Sand	dpaper feels		whe	en you touch it.
The	bucks		with their	antlers.
l hea	ard the horse _		in <sup>.</sup>	the barn.
The		trai	n transporte	d oil.
We bake	watched the ed.		rise	e as the bread
San	ta packed his		wit	h presents.
We	went		_ home after	r the party.
Tima	othy		a new lego s	set.

## Pink 7

I. Spell the words in Pink 7 with the moveable alphabet. Check the box when you are done.

2. Match all of the labels in Pink 7 to the pictures. Check the box when you are done. Then, write the words in your best handwriting.

 I.
 5.

 2.
 6.

 3.
 7.

 4.
 8.





date \_\_\_\_\_

knight	

3. Learn the sight words below by listening to the words read aloud as they are pointed to. Then, point to the words when they are read aloud. When you are ready, read the words that you have learned.



4. Read the words in the box below. Use the words to fill in the blanks in the definitions that follow.

	substance	direction	circle	suddenly	
	difficult	built	special	necessary	
A _		is a geome <sup>-</sup>	tric shape that	is round and flat.	
		describes	something that	is absolutely needed	
Α_		is the cou	irse or path tha	at is being pointed to	
		means har	d to do.		
		means having formed or constructed.			
		_ describes sor	mething that is	not common.	
A mac	le.	is a physic	al material from	n which something is	
		describes	how something	happens quickly or	
in ai	n unexpected way.				

5. Have a classmate or an adult read each of the Pink 7 label cards aloud so that you can write the words down without looking.

.	 5.	
2.	 6.	
3.	 7.	
Ц.	 S.	

6. Read the Pink 7 phonogram booklet to an adult. Check the box when you are done.



7. Read the words in the box below. Use the words to fill in the blanks in the sentences that follow.

	triangle	wrinkled	climb	thigh	
	ankle	weight	whisk	tightens	
He u	sed a	to mix	the batter.		
She	twisted her		. and it started	d to swell.	
I was out of breath after I had to so many stairs.					
Your is between your hip and your knee.					
Sometimes Dad my water bottle so that I can't open it.					
The man stepped on the scales to check his					
A	A has three sides and three angles.				
Instead of getting out an iron, she wore a shirt.					

8. Use the pictures to write a story with a beginning, middle, and end.

