

W E L C O M E H O M E

123 Not-For-Sale Lane Richmond, VA 22407







Welcome Home

\$699,000 5 Bedrooms 4 Full Baths, 2 Half Baths 5,200 sq ft • 4.91 acres Built in 2006

You've always wanted the perfect waterfront home for entertaining and this is it! Enjoy your year round view of 600 ft of water frontage on 4.91 acres located on Ni River Reservoir. Nestled in a wooded private setting in Fredericksburg, VA this home features several Smart Home security devices, two kitchens, an incredible theater room, large bedrooms, spacious baths, beautiful and hardwood floors.

Matthew Rathbun 540.455.3350 • matthew@cbeva.com540.455.2910

YOUR VERY OWN SANCTUARY

This beautiful wooded lot is a total of 4.91 acres, with a gradual slope in the backyard that brings you down to the water's edge where you can take in the 600 feet of water frontage where you can launch your canoe, fishing or simply enjoy the incredible view.

The Ni River Reservoir is a 411-acre body of water managed by Spotsylvania County. The county reports that the reservoir boasts outstanding fishing and largemouth bass up to 15 inches, angler success and a variety of other fish.



COLDWELL BANKER ELITE • VAHOMEPLACE.COM







10610 Whispering Way

Complete privacy
Tranquil waterfront setting
Spacious deck with hot tub

This home is perfect for entertaining!!!





Matthew Rathbun

540.455.3350 • matthew@cbeva.com540.455.2910

COLDWELL BANKER ELITE • VAHOMEPLACE.COM









As you enter the home, you'll be greeted with the spacious great room which includes a fireplace.

You'll find the dining room to the right boasting a beautiful picture window.

You can enjoy the seasons with these views from these spacious, light-filled rooms.



Matthew Rathbun

540.455.3350 • matthew@cbeva.com540.455.2910

COLDWELL BANKER ELITE • VAHOMEPLACE.COM







This home has a spacious kitchen with brand new granite countertops and custom cherry cabinets.

Enjoy the breakfast area with a beautiful views of nature just outside the windows.

The sunroom just off the great room features tile flooring, stunning views and access to the deck and hot tub.





Matthew Rathbun

540.455.3350 • matthew@cbeva.com540.455.2910

COLDWELL BANKER ELITE • VAHOMEPLACE.COM









You'll find the main level master bedroom with a bay window, spacious master bath, and walk-in closet.

The bonus room features a full bath, walk-in closet plus a sitting room or office area.

The main level also includes two other bedrooms that can also be used as an office plus a jack & jill bath.



Matthew Rathbun

540.455.3350 • matthew@cbeva.com540.455.2910

COLDWELL BANKER ELITE • VAHOMEPLACE.COM

The theater room in the basement has a large projection screen, video projector, bar.

A second kitchen right outside of the theater room is perfect for hosting a large group for movienight.

There is a large recreation room with enough space for games or simply enjoy lounging around.











SMART HOME

Several smart home devices have been installed to enhance your quality of life including the Nest thermostat, Nest Protect smart carbon monoxide and smoke detector, August smart lock, Lutron plug-in dimmer.



NEIGHBORHOOD REPORT

Fredericksburg, VA 22407



Matthew Rathbun

540.455.3350 • matthew@cbeva.com540.455.2910



Neighborhood: Housing Stats and Charts

	Fredericksburg	Virginia	USA
Median Estimated Home Value	\$425K	\$422K	\$352
Estimated Home Value 12-Month Change	+3%	+3.7%	K
Median List Price	\$575K	\$445K	+1.8
List Price 1-Month Change	-12.8%	-0.9%	% –
List Price 12-Month Change	+15%	-1.1%	_
Median Home Age	52	39	_
Own	39%	67%	43
Rent	61%	33%	65%
\$ Value of All Buildings for which Permits Were Issued	-	\$6.34B	35%
% Change in Permits for All Buildings	-	+15%	\$307
% Change in \$ Value for All Buildings	-	+9%	В
			+13%
			+10%

Median Sales Price vs. Sales Volume

This chart compares the listings and public records sales price trend and sales volume for homes in an area.

Data Source: Public Record and Listing data

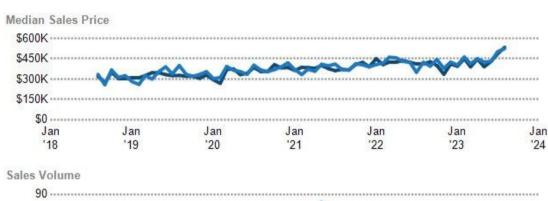
Update Frequency: Monthly



Median Sales Price

Listings
Sales Volume

Public Records
Sales Volume
Listings







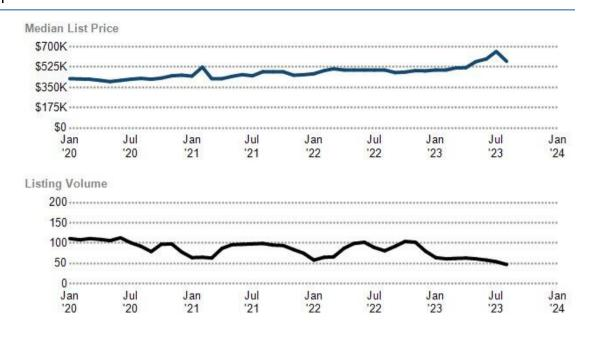
Median Listing Price vs. Listing Volume

This chart compares the listings and public records sales price trend and sales volume for homes in an area.

Data Source: Public Record and Listing data

Update Frequency: Monthly

Median List Price
Listing Volume

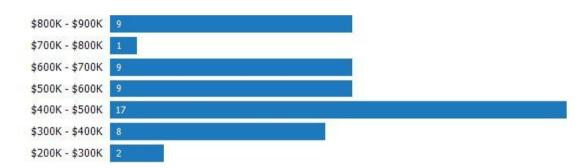


Price Range of Comps Sold

This chart shows the distribution of homes reported sold in the past three months within different price ranges in the area of your search. The amount shown for the subject property is sold data where available, or the property's estimated value when sales data is unavailable (such as a non-disclosure state) or provided in range format.

Data Source: Public records data Update Frequency: Daily

Sales Count By Price Range

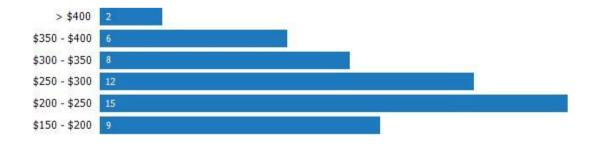


Price per Square Foot of Comps Sold

This chart shows the distribution of homes reported sold in the past three months at different prices per square foot.

Data Source: Public records data Update Frequency: Daily

Sales Count By Price Per Sq Ft





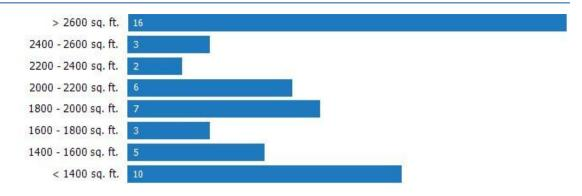


Size of Homes Sold

This chart shows the distribution of homes reported sold in the past three months of different sizes in the area of your search.

Data Source: Public records data Update Frequency: Daily

Sales Count By Living Area

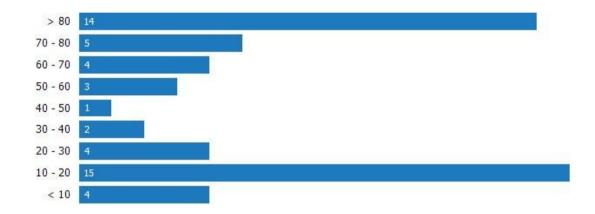


Age Range of Comps Sold

This chart shows the distribution of homes reported sold in the past three months of different age ranges in the area of your search.

Data Source: Public records data Update Frequency: Daily

Sales Count by Age of House




Number of Bedrooms in Homes Sold

This chart shows the distribution of homes reported sold in the past three months, compared by the number of bedrooms, in the area of your search.

Data Source: Public records data Update Frequency: Daily

Sales Count by Bedroom







Neighborhood: People Stats and Charts

Population 28K
Population Density per Sq Mi 2.68K
Population Change since 2010 +18.4%
Median Age 31
Male / Female Ratio 46%

Virginia	USA
8.58M	330M
217	_
+9.3%	+8.7%
39	38
49%	50%

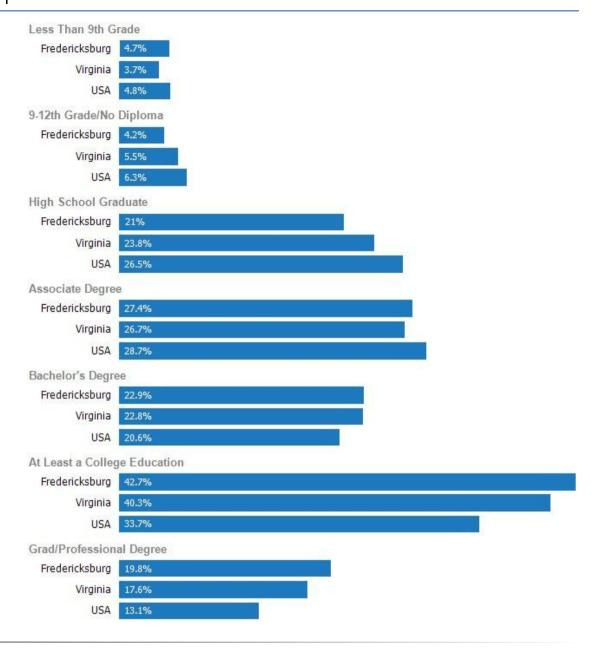




Education Levels of Population

This chart shows the educational achievement levels of adults in an area, compared with other geographies.

Data Source: U.S. Census American Community Survey via Esri, 2021 Update Frequency: Annually

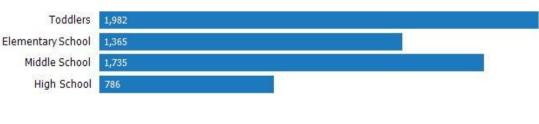


Population of Children by Age Group

This chart shows the distribution of the population of children by age range — from birth to 17 — in the area of your search.

Data Source: U.S. Census Update Frequency: Annually

Fredericksburg





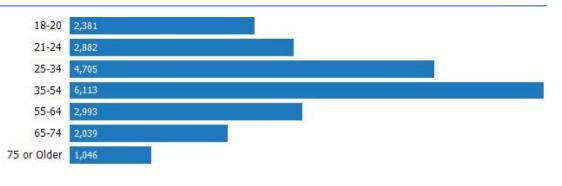


Population of Adults by Age Group

This chart shows the distribution of the population of adults by age range — from 18 to 75-plus — in the area of your search.

Data Source: U.S. Census Update Frequency: Annually

Fredericksburg



Households With Children

This chart shows the distribution of households with children, categorized by marital status, in the area of your search.

Data Source: U.S. Census Update Frequency: Annually

Fredericksburg

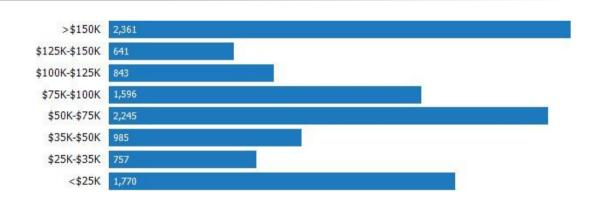


Household Income Brackets

This chart shows annual household income levels within an area.

Data Source: U.S. Census Update Frequency: Annually

Fredericksburg



Presidential Voting Pattern

This chart shows how residents of a county voted in the 2020 presidential election.

Data Source: USElectionAtlas.org Update Frequency: Quadrennially

Virginia





USA

Virginia



Neighborhood: Economic Stats and Charts

		U	
Income Per Capita	\$40,619	\$43,267	\$37,63
Median Household Income	\$72,293	\$80,615	8
Unemployment Rate	3.1%	2.7%	\$69,02
Unemployment Number	475	124K	1 3.5%
Employment Number	14.7K	4.53M	-
Labor Force Number	15.1K	4.66M	-

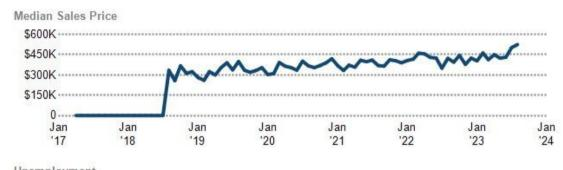
Median Sales Price vs. Unemployment

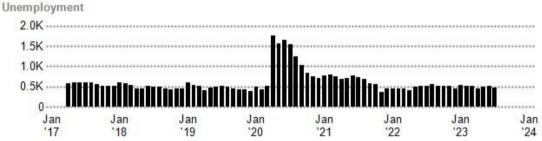
This chart shows the relationship between employment and home prices in a metro area. Employment is a good measure of the strength of the local economy. Generally speaking, the better the job market, the more likely home prices are rising.

Data Source: Moody's Analytics: economy.com

Update Frequency: Monthly







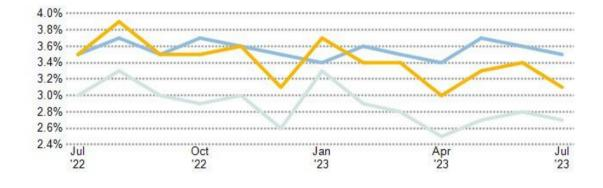
Unemployment Rate

This chart shows the unemployment trend in the area of your search. The unemployment rate is an important driver behind the housing market.

Data Source: Bureau of Labor

Update Frequency: Monthly







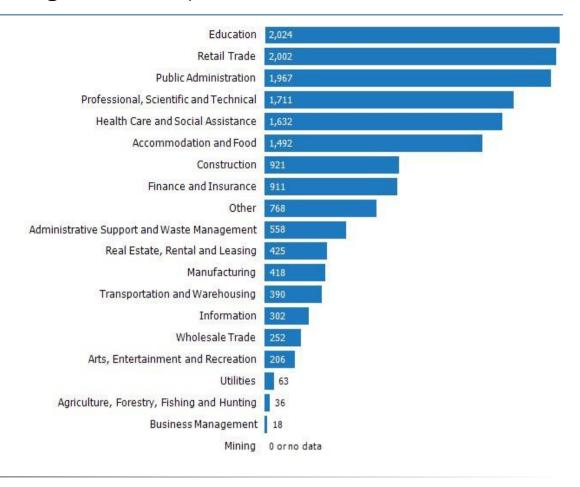
Occupational Categories

This chart shows categories of employment within an area.

Data Source: U.S. Census

Update Frequency: Annually

Fredericksburg







Neighborhood: Quality of Life Stats and Charts

Quality of Life in 22401

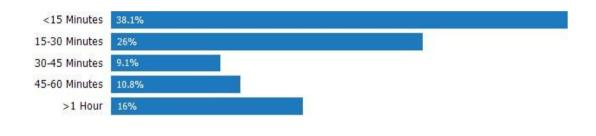
	Fredericksburg	Virginia	USA
Elevation (in feet)	160	-	_
Annual Rainfall (in inches)	45	43.85	_
Annual Snowfall (in inches)	18.05	19.86	_
Days of Full Sun (per year)	98	93	_
Travel Time to Work (in minutes)	30	28	27
Water Quality - Health Violations	_	_	_
Water Quality - Monitoring and Report	_	_	_
Violations Superfund Sites	0	38	2,438
Brownfield Sites	Yes	Yes	Yes

Average Commute Time

This chart shows average commute times to work, in minutes, by percentage of an area's population. Data Source: U.S. Census

Update Frequency: Annually



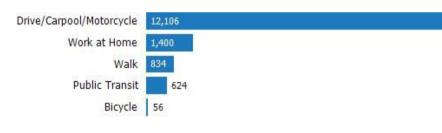


How People Get to Work

This chart shows the types of transportation that residents of the area you searched use for their commute.

Data Source: U.S. Census Update Frequency: Annually

Fredericksburg



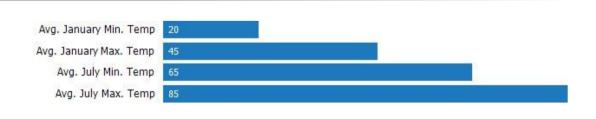
Average Monthly Temperature

This chart shows average temperatures in the area you searched.

Data Source: NOAA

Update Frequency: Annually

Fredericksburg







AARP Livability™ Index for 22401

This chart rates the overall livability of a selected ZIP code on a scale from 0 to 100. AARP Livability™ is a trademark of AARP Inc.

Data Source: AARP

Update Frequency: Annual





Area Restaurants

Name	Туре	Distance	Rating
Rubicon Cafe	Cafes, Breakfast & Brunch, Diners	1.8 mi	2 reviews
Vocelli Pizza	Pizza, Italian	1.87 mi	ooooo 14 reviews
China Garden	Chinese	1.89 mi	12 reviews
Primo Pizza	Pizza	1.97 mi	9 reviews
Pifer Bros BBQ	Barbeque, Food Trucks, Caterers	2.61 mi	4 reviews
Hardee's	Fast Food	3.03 mi	7 reviews
El Patron Authentic Mexican Restaurant	Mexican	3.09 mi	19 reviews
Red Bowl	Asian Fusion	3.11 mi	aaaaa 17 reviews
Danny's Pizza	Pizza	3.12 mi	5 reviews
C'est Bon Cafe and Patisserie	Cajun/Creole, French, Patisserie/ Cake Shop	3.16 mi	aaaaa 16 reviews
The Battlefield Country Store	Sandwiches, Bakeries, Grocery	3.32 mi	37 reviews
Courthouse Cafe	Diners, Cafes, Coffee & Tea	3.51 mi	21 reviews
Benner's Seafood & Deli	Seafood, Delis, Street Vendors	3.56 mi	6 reviews
JT's Bourbon Street	Cajun/Creole, Southern, Seafood	3.56 mi	aaaaa 86 reviews
Sams Pizza Subs	Pizza, Sandwiches	3.63 mi	12 reviews
Snack Shack	Fast Food	3.65 mi	ooooo 12 reviews

Powered by yelp*



offer assistance packet

FOR USE WHEN DRAFTING AN OFFER

123 Not-For-Sale Lane Richmond, VA

Matthew Rathbun 540.455.3350 • matthew@cbeva.com540.455.2910



The following information is provided to assist you in drafting an offer and is not intended to be a contractual agreement.

The state of the s	macroal agreement.
Seller's Names	
Street Address	
MRIS MLS ID	
TAX ID	21-7-3-
Legal Description	
EMD Escrow Deposit	
Possession Terms	Settlement
Delivery Terms	VAHomePlace@cbeva.com
Property Owners Association	
Home Warranty	AHS Home Warranty
Listing Firm	Coldwell Banker Elite 4840 Southpoint Dr Fredericksburg, VA 22407
Agent Information	Matthew Rathbun MRIS ID: 86709 Broker ID: CBE4 License Number 0225195543 540.735.2600 x373 VAHomePlace@cbeva.com
Special Terms	

Coldwell Banker Elite

Matthew Rathbun Angel Piontek 540.455.3350 • matthew@cbeva.com540.455.2910 • angel@cbeva.com



The following information is provided to assist you in drafting an offer and is not intended to be a contractual agreement.

Y	N	#	Items	Υ	N	#	Items	Υ	N	#	Items
/		2	Alarm System		/		Freezer		✓		Satellite Dish
/			Built-in Microwave		/		Furnace Humidifier		/		Storage Shed
/		8	Ceiling Fan			2	Garage Opener	~			Stove or Range
	/		Central Vaccuum	~		2	w/Remote		/		Trash Compactor
			Clothes Dryer				Gas Logs		/		Wall Oven
Ħ	/		Cooktop				Hot Tub, Equip	/			Water Treatment Sys
			Dishwasher		/		Intercom		/		Window A/C Unit
~			Disposer	L	~		Playground Equip.		~		Window Fan
	<u> </u>		Electronic Air Filter	/		2	Regrigerator		✓		Window Treatments
/			Fireplace Screen	/		1	w/ice maker		✓		Wood Stove

4 bedroom conventional septic system Other:
Leased items:
As Is Items: Hot tub sold as-is. Smart home devices sold as-is.

Coldwell Banker Elite

Matthew Rathbun Angel Piontek 540.455.3350 • matthew@cbeva.com540.455.2910 • angel@cbeva.com



Utility Information

Utility	Company Name	Contact
Electricity	Domionion Power	dominionenergy.com
Phone	Verizon	verizon.com
Internet	Verizon	verizon.com
Gas	n/a	
Water	n/a	

Fuel Tanks Fuel Tank(s) Leased# Fuel Tank(s) Owned# Number to convey:
Water Supply: □ Public ■ Private Well □ Community Well
Sewage: □ Public ■ Septic=#BR □ Community Septic
☐ Alter. Septic for #BR
Hot Water: □ Oil □ Gas ■ Elec. □ Other
Air Cond.: \square Oil \square Gas \blacksquare Elec. \blacksquare Heat Pump \square Other Zones:
Heating: □ Oil □ Gas ■ Elec. ■ Heat Pump □ Other Zones:

Coldwell Banker Elite

Matthew Rathbun Angel Piontek 540.455.3350 • matthew@cbeva.com540.455.2910 • angel@cbeva.com



Smart Home Appliances

Conveys	Manufacturer	Device
Yes	nest.com	Nest Thermostat
Yes	nest.com	Nest Protect
Yes	august.com	August Lock
Yes		August Connect
Yes	nest.com	Nest Camera
Yes	lutron.com	Lutron Caseta Lighting

Special Notes

Devices are not connected to the internet and thus will not be available to test at walkthrough.

Coldwell Banker Elite