

Non-Fading | Non-Cracking | Mold & Mildew Resistant | Excellent Joint Filler



Color Disclaimer: Actual grout color may vary from the color samples

SK-21

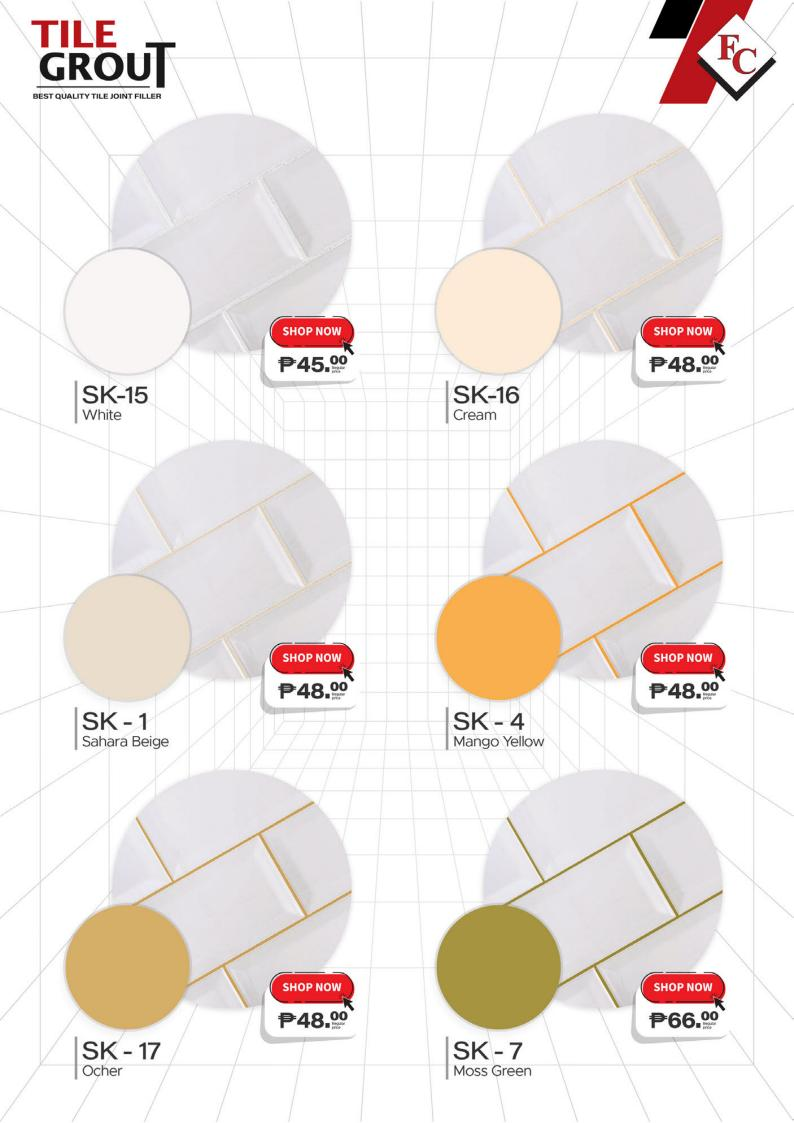
SK-5

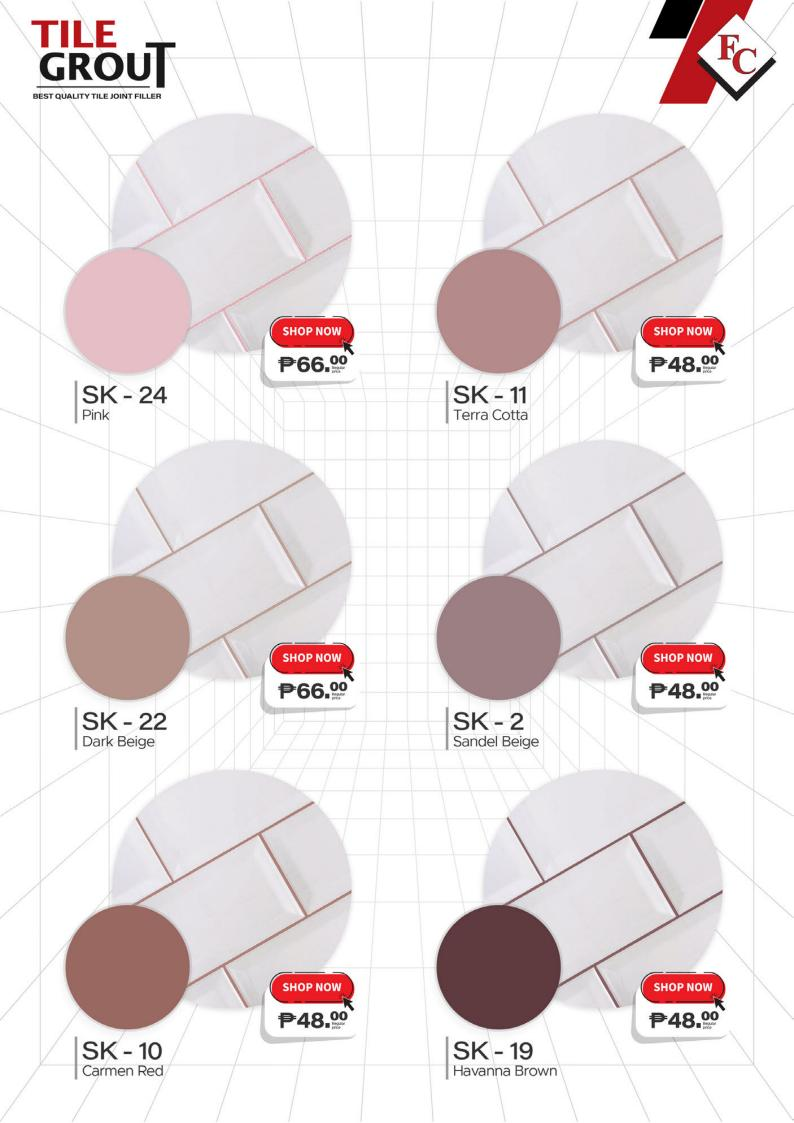



SCAN HERE

SK-23

SK-8











Non-Fading | Non-Cracking | Mold & Mildew Resistant | Excellent Joint Filler

Description:

FC Tile Grout is an excellent joint filler designed for grouting all types of ceramic tiles and natural stones. It is available in a wide range of colors to match most tiles available in the market. It is non-cracking, non-fading and mold resistant.

Mixing:

FC Tile Grout with clean water in a suitable container to form a mixture with a consistency similar to toothpaste. Allow this mixture to stand for a few minutes and then mix again before applying to joints.

Application:

- 1. Wet joint slightly before application of grout.
- 2. Mix tile grout as instructed and spread over joint by using a rubber float.
- 3. Exert some pressure to ensure grout is pressed deep into the joint space. Be sure to avoid air pocket from forming during application. Wipe off excess grout with damp sponge making use not to remove the wet grout from the joint While doing so.

Coverage:

Coverage depends upon the size of the tiles and the width of the joints. Average would be 1 kilogram grout for one square meter of 8" x 8" ceramic tiles with a 2.5-3mm width joint.

Packaging:

2 kilogram bag 10 bags per carton

