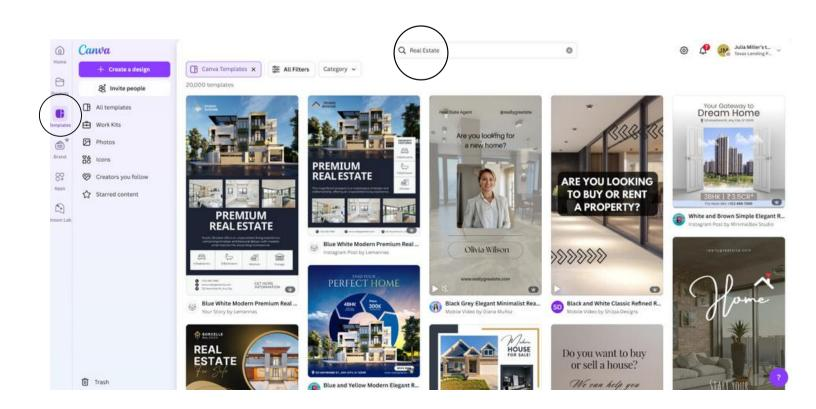
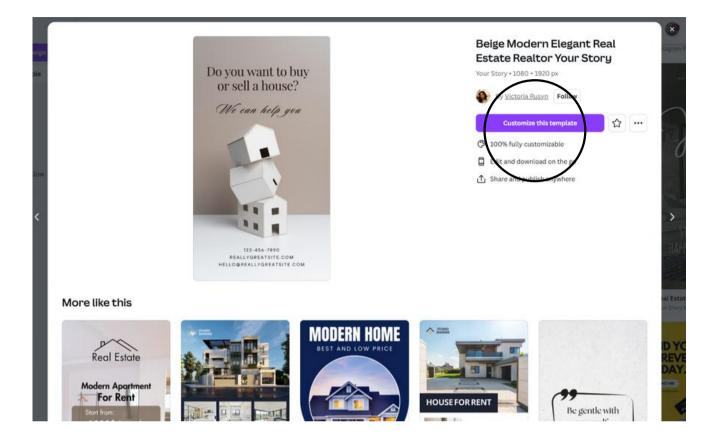


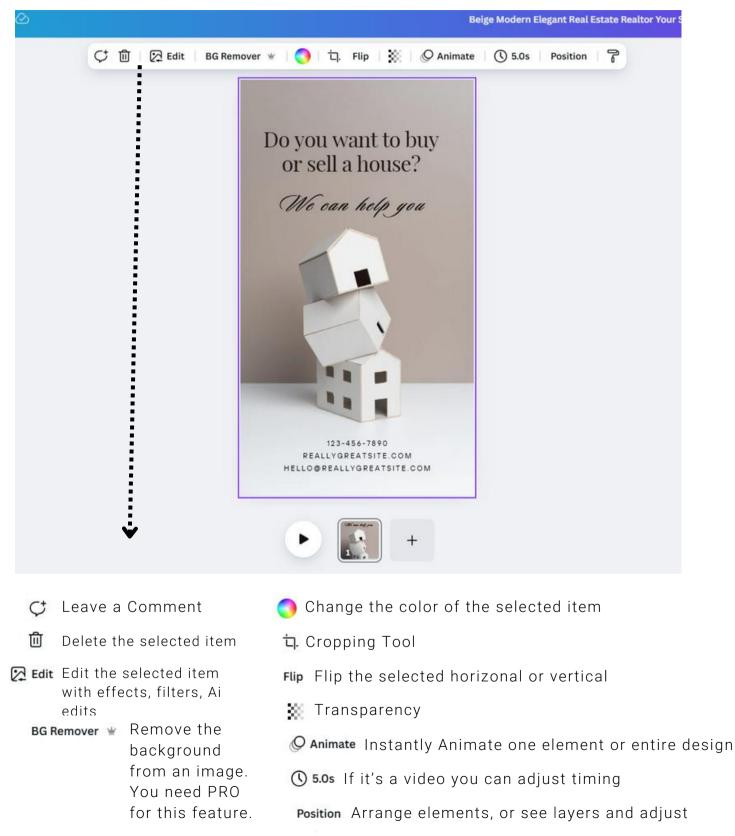
FROM THE HOME SCREEN CLICK TEMPLATES AT THE TOP SEACH BAR TYPE WHAT YOU ARE LOOKING FOR CLICK ON THE TEMPLATE YOU WANT TO EDIT SELECT CUSTOMIZE THIS TEMPLATE



CLICK ON THE TEMPLATE YOU WANT TO EDIT SELECT CUSTOMIZE THIS TEMPLATE



THE TEMPLATE WILL BE IN THE ART BOARD CLICK THE BACKGROUND

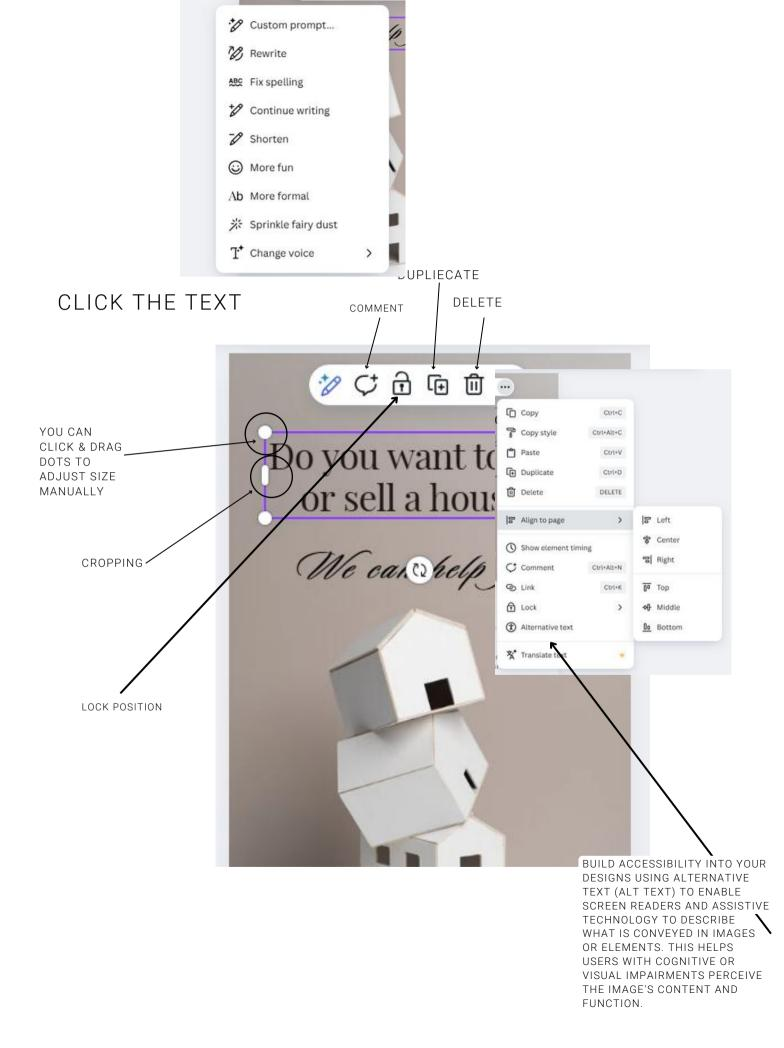


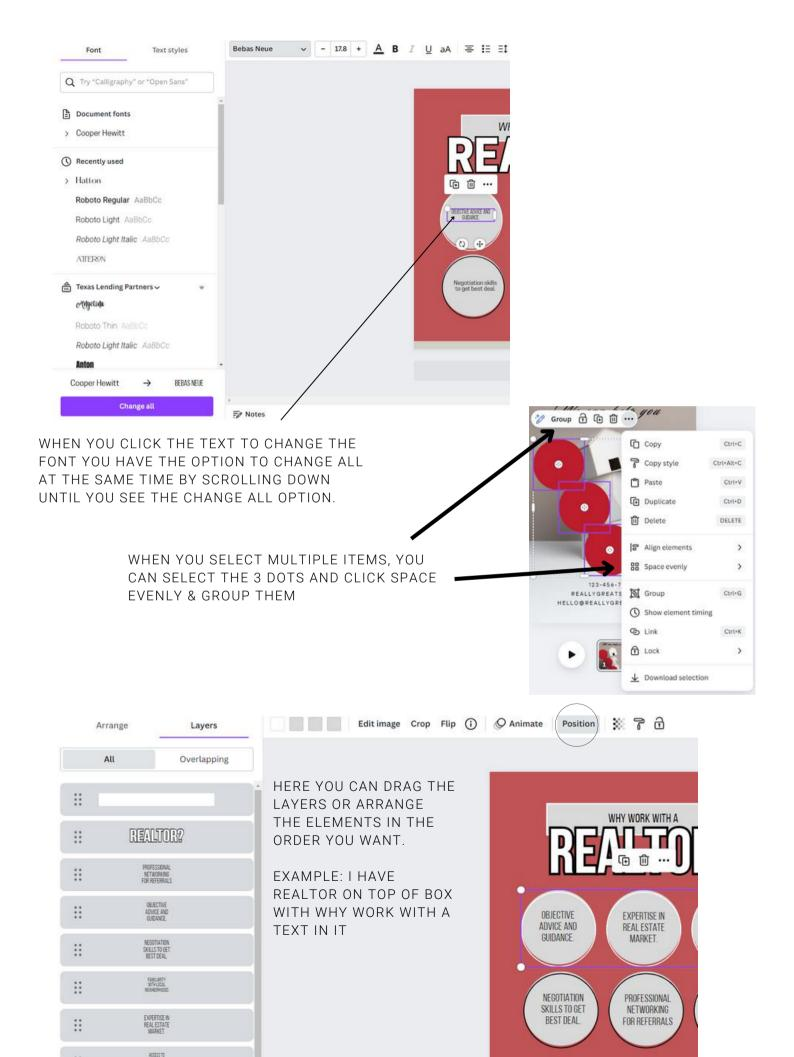
? This will copy a style and add to what you click.

CLICK THE TEXT AND AT THE TOP THESE ARE THE EDITS YOU CAN MAKE DOUBLE-CLICK TO CHANGE WHAT THE TEXT SAYS

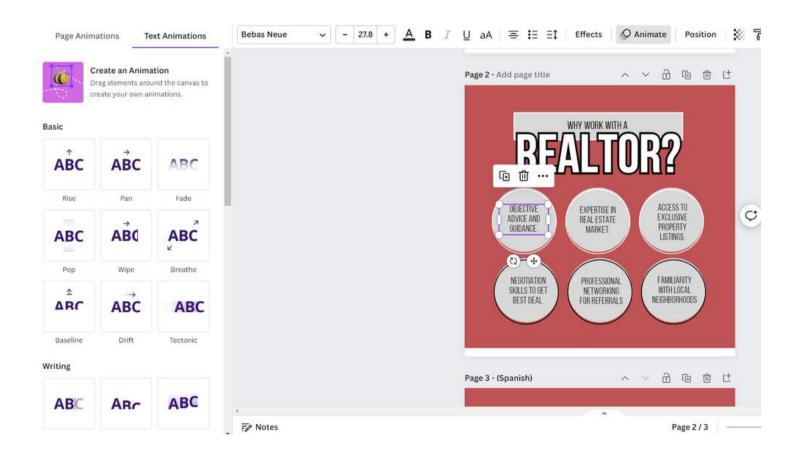
Roboto 🗸	FONT SELECTION CHOOSE YOUR FONT FROM HERE
- 27 +	FONT SIZE CHOOSE YOUR FONT SIZE FROM HERE
A	FONT COLOR CHOOSE YOUR FONT COLOR FROM HERE
BIU	FONT STYLE BOLD, ITALICIZE OR UNDERLINE YOUR TEXT
aA	CASE SETTING TURN ON UPPER CASE TO AUTO CAPITALIZE ALL SELECTED TEXT
E.	FONT ALIGNMENT CHOOSE FROM LEFT, MIDDLE, RIGHT OR JUSTIFIED ALIGNMENT
IE	BULLINTIN POINTS CHOOSE FROM NONE, DOTS OR NUMBERS
≡ĭ	LETTER SPACING + LINE HEIGHT ADJUST THE SPACE BETWEEN LETTERS AND LINES
Effects	FONT EFFECTS SPECIAL EFFECTS LIKE CURVED TEXT
O Animate	ANIMATE MAKE YOUR TEXT MOVE
Position	POSITION ARRANGE TEXT
🐹 🍞 🔂 AI	DJUST TRANSPARENCY COPY STYLE LOCK



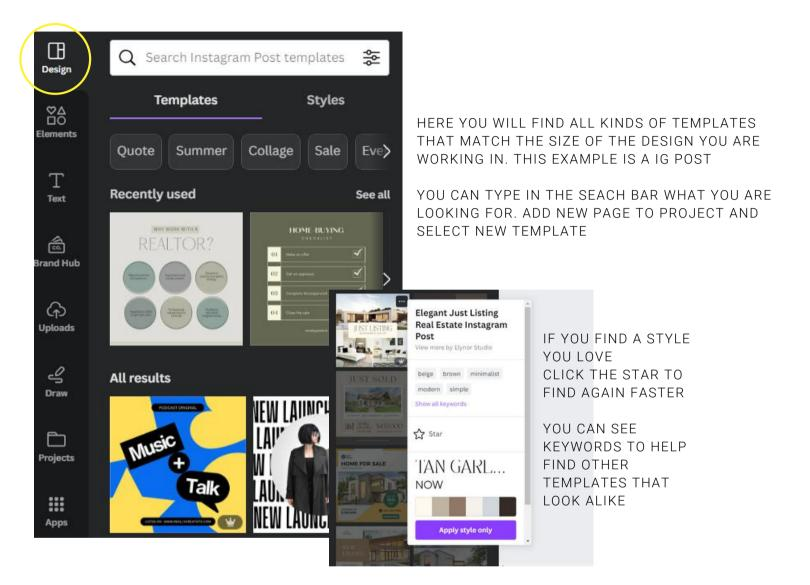




Effects			Bebas Neue	•	- 27.8	+ <u>A</u>	BI	U aA ≡ ⋮∃ ∃‡ Effec	ts 🖉 Anir	mate Positio
Style								Page 2 - Add page title	~ ~	
Ag	Ag	Ag						WEXWO	RK WITH A	-
None	Shadow	Lift								99
Ag	Ag	Ag							սաս	ng.
Hollow	Splice	Outline							RTISE IN Estate	ACCESS TO EXCLUSIVE
Ag	Ag	Ag							RKET	PROPERTY LISTINGS
Echo	Glitch	Neon						SKILLS TO GET NET	ESSIONAL WORKING EFERRALS	FAMILIARITY WITH LOCAL NEIGHBORHOODS
Ag										
Background										
Shape								Page 3 - (Spanish)	^ ~	ê @ @
ABCD	ABCD		Notes						•	Page 2 / 3

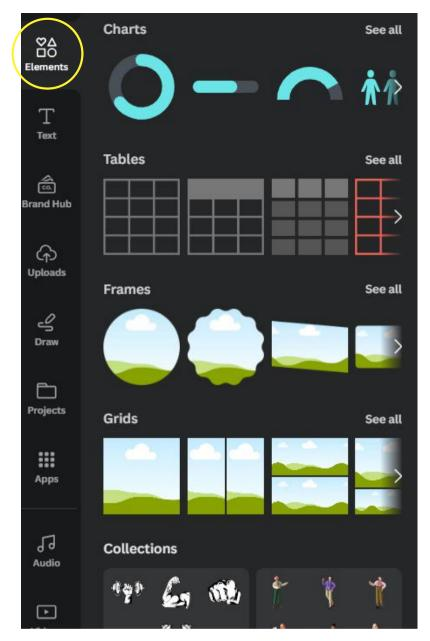


DASHBOARD ON THE LEFT







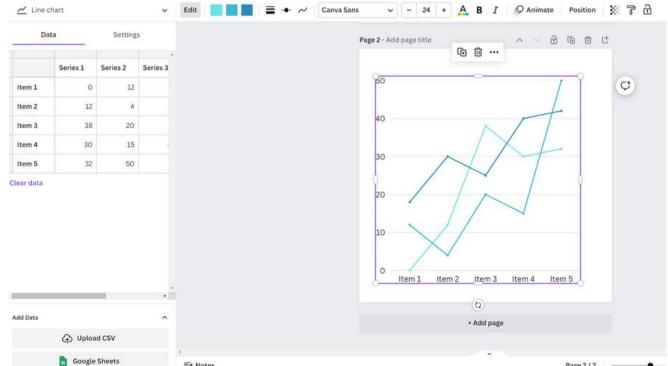


CHARTS:

YOU CAN ADD NUMBERS AND CHARTS WILL ADJUST ON ITS OWN

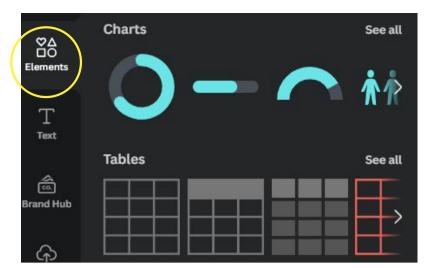
YOU CAN UPLOAD CSV FILE OR GOOGLE SHEETS FILE

YOU CAN EDIT COLORS AND SIZES



Notes

Page 2 / 2 -.



Double	Click	Box
to	add	your
Text		

← Tables	COLOR SPACING	+ <u>A</u> B I U	_ aA = ☷ ☷ ♡ Anim	nate
		Page 2 - Add page title		
	🖅 Notes	C	D Alternative text	P

TABLES




-		
6	Сору	Ctrl+C
7	Copy style	Ctrl+Alt+C
٢	Paste	Ctrl+V
6	Duplicate	Ctrl+D
Ŵ	Delete	DELETE
8	Align to page	>
¢	Comment	Ctrl+Alt+N
9	Link	Ctrl+K
6	Lock	>
€	Alternative text	
11.	Detach image	
Ô	Apply colors to pa	ge

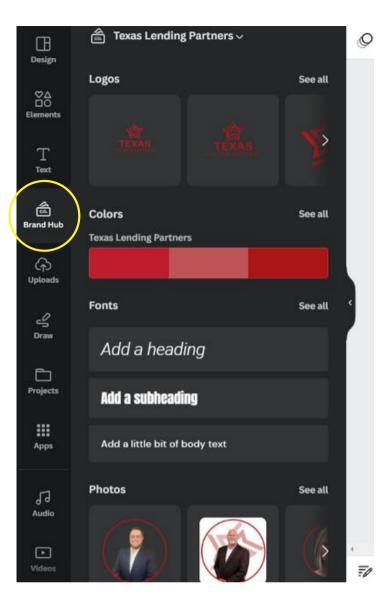
(0)

THIS WONDERFUL TOOL ACTS LIKE A FRAME FOR YOU TO DROP IMAGES INTO. IN TERMS OF COMPOSITION, IT CAN BE USED TO STRETCH IMAGES ACROSS YOUR ENTIRE DESIGN, PLACE MULTIPLE IMAGES TOGETHER OR CROP IMAGES. GRIDS ARE ALSO INCREDIBLY USEFUL FOR ENHANCING IMAGES AND APPLYING UNIQUE FILTERS CONSISTENTLY.





CHARLES M. SCHULZ



Trash Trash

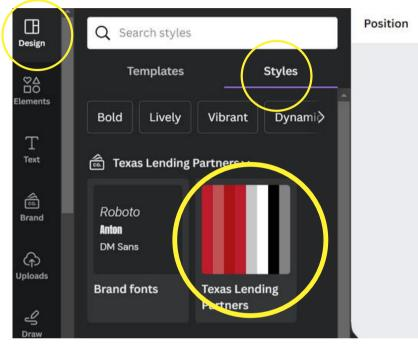
Image 1 year ago

BRAND HUB:

CENTRALIZE YOUR BRAND AND KEEP YOUR LOGOS, COLORS, FONTS, ICONS, IMAGERY, GRAPHICS, AND BRAND GUIDELINES ALL IN ONE PLACE FOR EVERYONE TO USE.

YOU CAN EDIT THIS FROM THE HOME SCREEN!

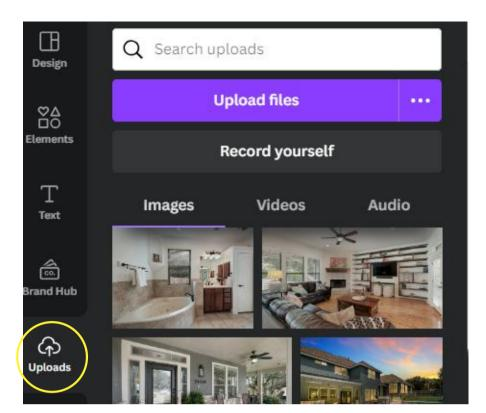
WHEN IN A DESIGN YOU CAN SWITCH TEMPLATE INTO YOUR BRAND BY SELECTING STYLES. SEE BELOW.



Back to Brand	Brand Kit shared with: 1	🖬 Julia Miller's team 🗙 🚽	Add to a folder		
Texas Lending Partners	~ Logos (13)				+ Add new
logos					
Colors	TEXAS	TEXAS	NA-	TEXAS	
AA Fonts	LENONG FARTNERS	LENDING PARTNERS		LENGING PARTNERS	
E Brand voice	Artboard 25.png	Vertical Red TLP.png	Red Star.png Image 1 year ago	Linear Red TLP.png	Asset 4.png Image - 1 year ago
Photos		nunde . 3 Ann alle	onege a year ope.	and the star	unde sjon de
Graphics	<i>A</i> , ,			N/S	
🕑 Icons	Your			LENDING PARTNERS	
	Artboard 1.png Image - 1 year ago	Artboard 2.png Image -1 year ago	Artboard 21.png Image 1 year ago	Artboard 22.png Image 1 year ago	Artboard 23.png Image - 1 year ago
+ Invite members	价				

Image 1 year ago

Image - 1 year ago



UPLOADS:

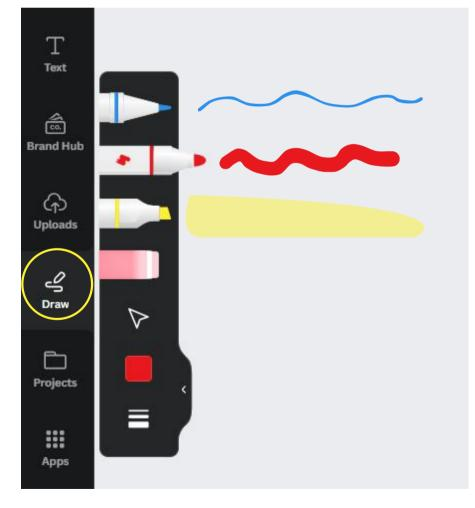
EVERYTHING YOU ADD TO CANVA THAT ARE NOT IN FOLDERS CAN BE FOUND IN UPLOADS

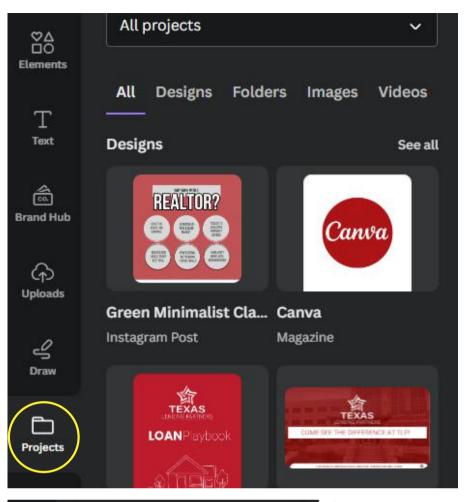
YOU CAN UPLOAD FROM YOUR COMPUTER AND PHONE

ANYTHING YOU COPY AND PASTE (IMAGES) WILL ALSO BE ADDED TO UPLOADS

YOU CAN SELECT RECORD YOURSELF TO CREATE VIDEOS, TUTORIALS ARE PERFECT FOR USING THIS TOOL!

DRAW: SELECT DRAW TO DRAW ON YOUR DESIGN

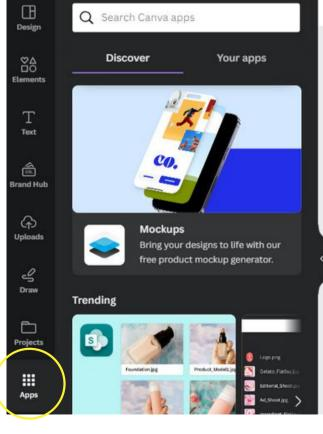




PROJECTS:

HERE YOU CAN FIND ALL YOUR DESIGNS

IF YOU ARE IN A DESIGN BUT NEED CONTENT FROM ANOTHER, THIS IS WHEN THIS COMES HANDY. YOU CAN FIND DESIGN ADD NEW PAGE, ADD DESIGN AND COPY AND PASTE THE CONTENT NEEDED OR DRAG TO DESIGN YOU ARE WORKING ON.



amazon

APPS: ¢

VARIETY OF APPS AVAILABLE WITHIN CANVA THAT CAN HELP YOU TAKE YOUR DESIGNS TO THE NEXT LEVEL? FROM IMAGE BACKGROUND REMOVERS TO APPS FOR COLLABORATING WITH YOUR TEAM, THERE'S NO SHORTAGE OF OPTIONS. IN THIS BLOG POST, WE'LL TAKE A LOOK AT SOME OF THE BEST CANVA APPS TO HELP YOU SUPERCHARGE YOUR DESIGN EXPERIENCE

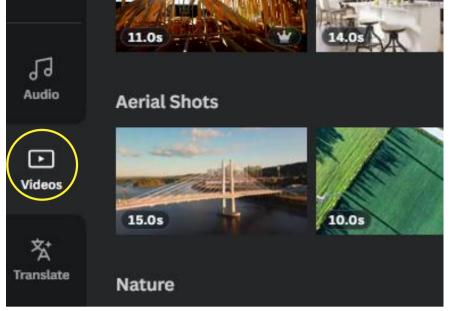
TOP APPS: BULK CREATE QR CODE LOTTIEFILES GOOGLE MAPS CHARACTER BUILDER APP SMART MOCK UPS FLIPPING BOOK/HEYZINE TEXT TO IMAGE BRANDFETCH INSTAGRAM

ing par

Pacific Corporation NMLS #1850

ion of American I

NERS



AUDIO:

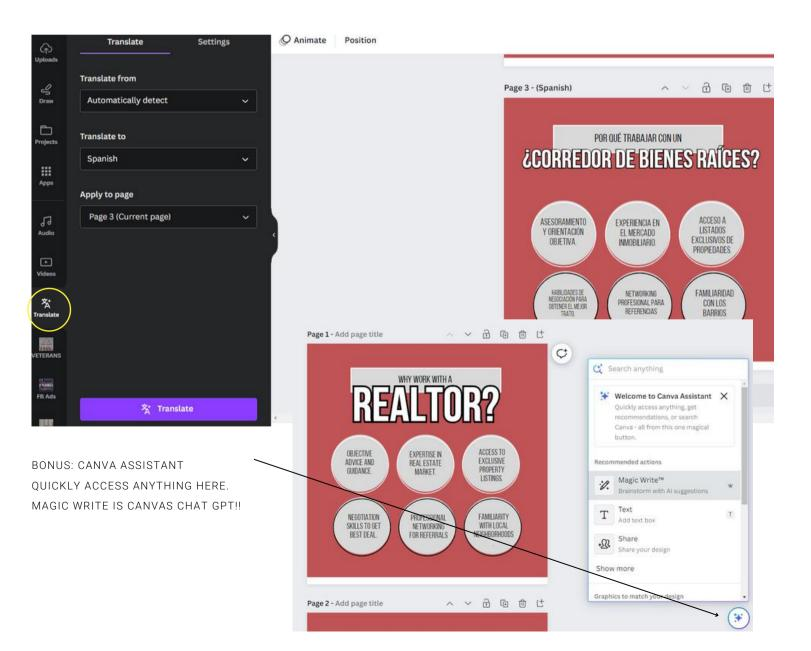
ADDING AUDIO TRACKS AND SOUND

PICK AUDIO TRACKS OR SOUND EFFECTS FROM THE AUDIO TAB, AND ADD THEM TO YOUR DESIGNS. YOU CAN ALSO UPLOAD AND USE YOUR OWN FILES.

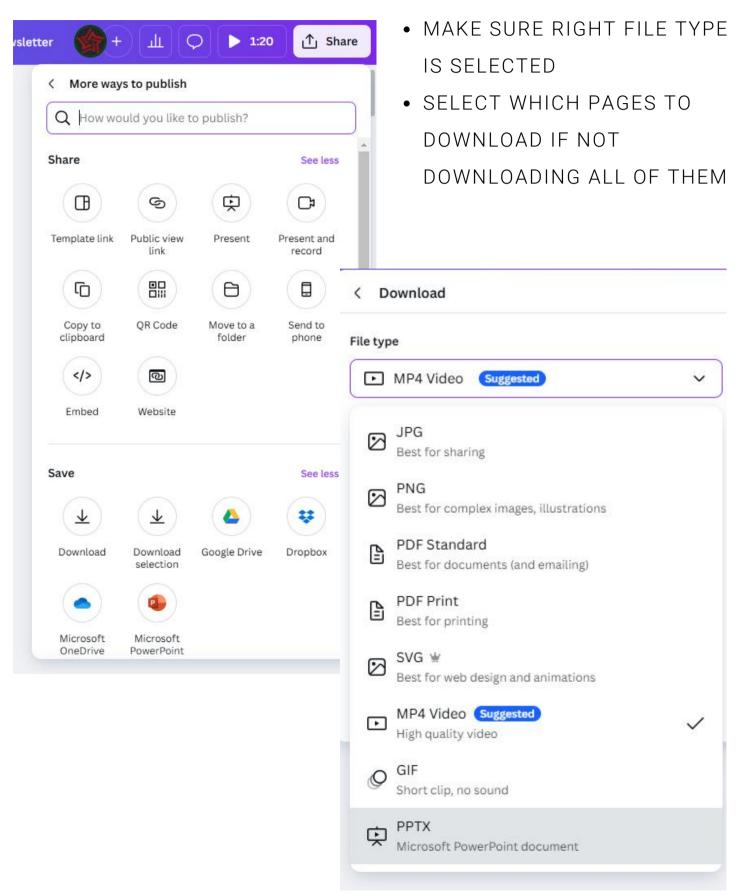
YOU CAN ADD AND LAYER UP TO 50 AUDIO TRACKS TO YOUR DESIGN. IF YOUR DESIGN HAS MORE THAN 50 TRACKS, PLEASE SPLIT YOUR DESIGN BY <u>DUPLICATING IT</u> AND <u>DELETING OTHER PAGES</u>.

VIDEO:

SEARCH ALREADY DONE VIDEO, UPLOAD YOUR OWN OR RECORD.

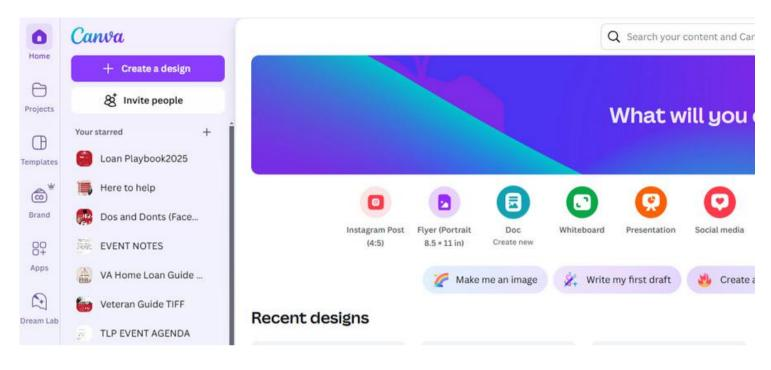


SHARING YOUR WORK:



DOWNLOAD:

DRFAMIAB





1 get pre qualifed today for your first home

Just now





UNDO	CTRL+Z
REDO	CTRL+Y
SAVE	CTRL+S
SELECT ALL	CTRL + A
ADD TEXT	Т
ADD RECTANGLE	R
ADD LINE	L
ADD CIRCLE	С
ADD LINK	CTRL + K
ADD EMPTY PAGE	CTRL + ENTER
DELETE EMPTY PAGE	CTRL + BACKSPACE
NAVIGATE TOOLBAR	CTRL +F1
MAGIC ASSISTANT	?
GROUP ELEMENTS	CTRL + G

UNGROUP ELEMENTS	CTRL + SHIFT + G
LOCK ELEMENT	ALT + SHIFT+ L
ARRANGE FORWARD	CTRL+]
ARRANGE BACKWARD	CTRL + [
ARRANGE TO FRONT	CTRL + ALT +]
ARRANGE TO BACK	CTRL + ALT + [
ZOOM IN	CTRL +
ZOOM OUT	CTRL -
ZOOM TO ACTUAL SIZE	CTRL + 0
FIND & REPLACE	CTRL + F
BOLD TEXT	CTRL + ALT+]
ITALICIZE TEXT	CTRL + I
UNDERLINE	CTRL + U
LEFT ALIGN	CTRL+SHIFT+L

RIGHT ALIGN	CTRL+SHIFT+R
CENTER ALIGN	CTRL+SHIFT+ C
JUSTIFY TEXT	CTRL+SHIFT+ J
NUMBERED LIST	CTRL+SHIFT+ 7
BULLETED LIST	CTRL+SHIFT+8
COPY TEXT STYLE	CTRL+ALT+C
PASTE TEXT STYLE	CTRL+ALT+V
TOGGLE RULERS	SHIFT + R
TOGGLE SIDEBAR	CTRL + /
VIDEOS	
PLAY/ PAUSE	SPACE
MUTE/UNMUTE	М
LOOP VIDEO	CTRL + ALT + L





FOLLOW CLICK LINK IN BIO CLICK JULIA'S MARKETING TIPS

Julia Miller