

INFLATABLE ACTIVITY DOCKS

Drop-stitch activity platforms

- Super-rigid, high-pressure, drop-stitch construction
- Comfortably supports standing & sitting adults
- Includes high pressure pump, carry bag, & repair kit
- Inflate to 10 PSI





- 24" circular dock surround with mesh center
- · Removable mesh center
- New thick 8" core for buoyancy & stability
- 4 rigid, built-in cup holders
- · 6 super-strong, reinforced grab handles
- 4 stainless steel D-rings
- •1 high-pressure HR valve for quick inflate/deflate

Case Qty: 1

#38080

8' x 8' x 8" CIRCULAR MESH DOCK

• 20" circular dock surround with mesh center Case Qty: 1



#36108 10' x 8' x 6" CONVERTIBLE SLIDE DOCK

- Inflatable dock with built-in slide
- · Colorful traction pads for added stability
- · Collapse the slide for flat dock functionality
- 4 stainless-steel D-rings on each corner
- · 8 super-strong, reinforced grab handles
- 28" support for slide with built-in step
- Nylon looping system for support step
- 3 high-pressure HR valves dock, slide,
 & support step

Case Qty: 1





VIEW MORE
NEW DOCKS HERE

Scan QR code above to see additional docks available for 2022









LUXURY INFLATABLE DOCKS

High profile docks with integrated faux-wood decking

- Faux-wood tract decking for luxury look and feel
- Thicker 8" core provides more buoyancy and stability
- Super-rigid, high-pressure, drop-stitch construction
- Comfortably supports standing adults
- HR high pressure valve for quick inflate/deflate
- Inflate to 10 PSI

#38805 8' x 5' x 8" LUXE TRACT DOCK

- Capacity: 4-6 Persons
- 6 super-strong, reinforced grab handles
- 6 stainless steel D-ring tie downs
- · Room to lounge or use as work platform
- Includes high pressure pump, carry bag, & repair kit

Case Qty: 1



#38810

10' x 8' x 8" LUXE TRACT DOCK

- Capacity: 6-8 Persons
- · 8 super-strong, reinforced grab handles
- 6 stainless steel D-ring tie downs
- Room for beach chairs, coolers & more
- Includes high pressure pump, carry bag, & repair kit

Case Qty: 1



Luxe Tract Docks include carry bag and pump



INFLATABLE DOCKS

Revolutionary floating island docks

- Super-rigid, high-pressure, drop-stitch construction
- Includes high pressure pump, carry bag, & repair kit
- 6 stainless steel D-ring tie downs
- Comfortably supports standing adults
- HR high pressure valve for quick inflate/deflate
- Inflate to 10 PSI



#30605

6' x 5' x 6" INFLATABLE DOCK

- Capacity: 3-5 Persons
- 6 super-strong, reinforced grab handles

 Case Qty: 1



#31008

10' x 8' x 6" INFLATABLE DOCK

- · Capacity: 6-8 Persons
- 8 super-strong, reinforced grab handles Case Qty: 1





#30805

8' x 5' x 6" INFLATABLE DOCK

- · Capacity: 4-6 Persons
- 6 super-strong, reinforced grab handles

 Case Qty: 1



#31010

10' x 10' x 6" INFLATABLE DOCK

- Capacity: 8-10 Persons
- 8 super-strong, reinforced grab handles

 Case Qty: 1





STAND-UP PADDLEBOARDS

Lightweight, high-pressure, inflatable paddleboard

- Durable 1000 Denier 3-ply PVC reinforced fabric material
- Each board includes backpack, high pressure pump with gauge, valve wrench and repair kit.
- Includes stainless tie-downs for securing gear
- Bow Mount System™ included
- Inflate up to 15 PSI



MAUI YOUTH SUP KIT

#35596 - 8' x 29" x 5"

- Ideal for youth & small paddlers
- 1 youth paddle (54"-73")
- · 1 coil leash

Case Qty: 1



Soft

comfort

LANAI SUP

#35125 - 10' 4" x 31" x 5"

- · Recommended for up to 200lbs
- Case Qty: 1



- Recommended for up to 200lbs

Case Qty: 1





#34126 - 10' 6" x 32" x 5"

- •1 paddle (67"-86")
- ·1 coil leash

Boards on this page include a backpack & pump with pressure gauge



System included

TONGA SUP

#35132 - 10' 8" x 32" x 6"

• Recommended for up to 325lbs

Case Qty: 1



#36134 - 11' 2" x 31" x 6"

- Recommended for up to 300lbs
- 1 paddle (67"-86")
- · 1 coil leash

Case Qty: 1



BORA BORA SUP

- #35150 12' 6" x 32" x 6"
- Recommended for up to 325lbs

Case Qty: 1



Boards on this page include a backpack & pump with pressure gauge

8

Lightweight, high-pressure, inflatable paddleboard



#35005

3-PIECE COMPOSITE ADJUSTABLE PADDLE

- Composite construction
- Easily adjustable compression system paddle
- Ergonomic handle; comfort grip
- · Adjusts in height 68" to 83"
- · Composite blade

Case Qty: 6

#35000

3-PIECE ALUMINUM ADJUSTABLE PADDLE

- Aluminum construction
- Easily adjustable compression system paddle
- Ergonomic handle; comfort grip
- · Adjusts in height 62" to 86"
- · Composite blade

Case Qty: 6



#36124

CROSS COMPATIBLE SKEG

- 9.875" deep tracking SUP skeg
- Fits most Solstice inflatable SUPs
- · Standard skeg with thumb screw

Case Qty: 6



#35995

COIL LEASH

- 10 foot vinyl clad coil leash with velcro ankle leash
- Dual swivels help to prevent tangles
- · Connects to stern D-ring on all Solstice SUPs



#35123

QUICK RELEASE SKEG

- 9.25" deep tracking skeg
- Fits first generation Solstice SUPs & kayaks

 Case Qty: 6



#35990

D-RING & BUNGEE KIT

- 96" of 1/4" bungee cord
- 4 stainless D-rings & anchor pads
- •1 fl. oz. vinyl cement included

Case Qty: 6

ELECTRIC PUMPS & ACCESSORIES



NEW FOR 2022

#19170

2-STAGE HIGH VOLUME / HIGH PRESSURE DIGITAL PUMP

- Fastest way to inflate HPI items to full pressure
- · Automatic Inflate & deflate functionality
- LED Digital gauge & auto-stop function
- Equipped with 12V accessory outlet cable & car battery adapter kit
- Nozzle compatible with all inflatables equipped with HR valves
- · Max. pressure: 20 PSI

Case Qty: 4



#19200

AC TURBO ELECTRIC PUMP

- Super high capacity, 34 cubic feet per minute
- Quickly inflates & deflates all large volume inflatables
- AC 120V, includes 3 universal adapters & 6' power cord
- Max. pressure 2.3 PSI

Case Qty: 4

#19177 **DIGITAL HIGH PRESSURE PUMP**

- 12 volt (DC) pumpPlugs into car/boat accessory outletDigital gauge & auto-stop function



#19000AC **HIGH CAPACITY AC PUMP**

- Inflates & deflates





#19175 **12 VOLT HIGH PRESSURE PUMP**

- · High performance air pump with nozzle kit, DC battery power cables and carry case
- Max. pressure: 15 PSI

Case Qty: 6



#19150

HIGH CAPACITY DC **ELECTRIC PUMP**

- For all inflatables
- Inflates & deflates
- · Complete with multi-use adapter kit
- Plugs into car/boat accessory outlet

Case Qty: 6



#20087

HIGH PRESSURE VERIFIER GAUGE

- Easily & accurately read the exact pressure with your high pressure SUP, boat, or other inflatable
- Connects to standard high pressure HR valve



#20088

PRESSURE VERIFIER GAUGE

 Accurately read the exact pressure with your fabric reinforced inflatable boat, dinghy, or kayak

Case Qty: 6



#30002

REPLACEMENT BOSTON VALVES

13

- Standard Boston valve replacement set
- Set of 2 type "T", set of 2 type "F" Boston valves Case Qty: 12



#19133

TURBO TRIPLEX SUP PUMP WITH GAUGE

- · Capacity 3.5+3.5L
- Switch to change comfortably from triple to double or single modes
- Extra long body & high-airflow piston for an easier inflation
- For all Solstice inflatable SUPs and docks
- Universal for all standard HR valves
- Includes second hose for low pressure inflatables
- Max. pressure 26PSI

Case Qty: 1



#19120AC

MEGA PUMP SUPER SIZE BELLOWS FOOT PUMP

- Supersized for maximum air capacity
- · For all inflatables
- Inflates & deflates
- · Reinforced bellows
- Complete with multi-use adapters
- Folds flat for storage

Case Qty: 6



MAXIPUMP BELLOWS FOOT PUMP

- For all inflatables
- · Inflates & deflates
- Easy to use

#19105AC

- Foot operated
- · Complete with multi-use adapters
- · Folds flat for storage

Case Qty: 6

#19135

TURBO DUPLEX HIGH PRESSURE OR HIGH VOLUME PUMP WITH GAUGE

- Dual-action high pressure pump
- For all Solstice inflatable SUPs, docks & platforms
- Universal for all standard HR valves
- Includes second hose for low pressure inflatables
- Max pressure: 26 PSI

Case Qty: 6





NEW FOR 2022

#89030

NIAGARA SOLAR SHOWER

- · Connects to standard garden hose
- Energy efficient shower heats up to 10 gallons of water
- Complete with rainfall shower head, foot wash spigot, and temperature control handle
- Simple 2 section construction allows for efficient storage and easy installation
- · Includes Teflon tape, bolt mounting system, and hose connector piece

Case Qty: 1



#19125AC

MAGNA PUMP HIGH CAPACITY DOUBLE ACTION PUMP

- Super high capacity
- Continuous air flow action
- Sturdy construction
- Inflates & deflates
- · Includes 6 different adapter sizes
- Max pressure: 8.7 PSI

Case Qty: 6





#40331

LARGE SUPERSOLAR SHOWER

- · Great for camping, boating, poolside or at the beach!
- Our largest capacity solar shower
- For a hot shower...anywhere!

Case Qty: 12

15 14

SOLFIT & DIVE PLATFORM

Lightweight, super-rigid drop stitch inflatable boards

RESCUE BOARD & PUPPLANK

Lightweight, super-rigid drop stitch inflatable boards

SOLFIT AQUATIC FITNESS MAT

#36194 - 7'10" x 36" x 6"

- 275 lbs. capacity
- 5'10" x 30" tract mat for ultimate comfort
- 5 reinforced neoprene handles for easy transport & resistance band attachment points
- Removable skeg for increased control when paddling
- Bow mount located in the front center of mat
- Use the D-rings to connect to your pool or lane lines
- Kit Includes: Carry bag, skeg, high pressure pump w/gauge, & repair kit

Case Qty: 1





RESCUE BOARD #34120 - 10' x 26" x 4"

- Surface capacity 350-450lbs
- 2 low profile skegs permanently affixed
- Bow mount system for low speed towing & tethering
- 5 stainless D-ring tie downs; 4 in front for gear, 1 underside. Bungee cord included.
- Bottom D-ring designed to integrate
 with standard shoulder strap & tow line
- with standard shoulder strap & tow lines
 7 safety handles for rescue &
- training purposes
 Stable platform for rescue, etc.
- · Kit includes: Pump, repair kit & carry bag

Case Qty: 1



DIVE PLATFORM #32434 - 3' x 4' x 4"

- Surface capacity: 175-225 lbs
- Highly visible red & white color for safety
- Complete with flag pole & legal sized diver down flag
- 6 super-strong reinforced handles on sides / 9 stainless steel D-ring tie downs (4 on top, 5 on bottom)
- HR valve for easy inflation/deflation
- · Lightweight 14.5 lbs.
- Kit Includes: Flagpole with legal flag, carry bag, high pressure pump with gauge, and vinyl repair kit

Case Qty: 1





PUPPLANK XL

#33248 - 48" x 32" x 5" Capacity 100+ lbs

PUPPLANK MINI

#33424 - 34.5" x 24.5" x 3" Capacity up to 28 lbs

- Dog ramps for our furry friends!
- Use for boats, docks, & pools
- · Help other creatures escape your pool
- Deep mesh with weighted bottom for easy entrance
- 2 D-ring tie down points
- EVA traction-pad on top side
- High-pressure HR valve for quick inflate/deflate
- Kit includes: Pump, carry bag & repair kit Case Qty: 1



INFLATABLE KAYAKS

Premium whitewater ready performance

INFLATABLE KAYAKS

Premium whitewater ready performance

FLARE 1-PERSON KAYAK

#29615 - 9' 6" x 35"

- Max. capacity 320 lbs
- •1 sturdy adjustable Nylon covered
- 1000 Denier super tough Nylon supported fabric cover with high pressure floor
- · Detachable skeg for ultimate tracking
- High pressure HR valves for quick inflate/deflate
- · Screw style drain valves
- Bow cover with handle & bungee cord
- Stern cover with soft handle
- Whitewater ready
- Includes: Pump with gauge, 1 seat, carry bag, and skeg

Case Qty: 1




FLARE 2-PERSON KAYAK

#29625 - 12' 6" x 37"

- · Max. capacity 460 lbs
- 2 sturdy adjustable Nylon covered bucket seats
- 1000 Denier super tough Nylon supported fabric cover with high pressure floor
- · Detachable skeg for ultimate tracking
- High pressure HR valves for quick inflate/deflate
- Screw style drain valves
- Bow cover with handle & bungee cord
- Stern cover with soft handle
- Whitewater ready
- Includes: Pump with gauge, 2 seats, carry bag, and skeg

Case Qty: 1





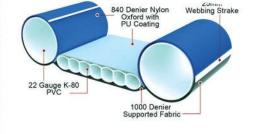
DURANGO 1-2 PERSON KAYAK

#29635 - 11' x 37.5"

- Max. capacity 440 lbs
- Easily converts from 1 or 2 person configurations
- 2 sturdy adjustable Nylon covered bucket seats
- · Directional strakes & skeg
- 1000 Denier nylon bottom & 1/3 sides
- 22 gauge K-80 PVC interior construction
- · Heavy-duty "D" ring tie-downs
- Bow & stern covers with bungee cords
- Boston valves for quick inflate/deflate
- Includes: Bellos foot pump, 2 seats, carry bag, and skeg

Case Qty: 1





REPLACEMENT KAYAK SEAT

#29601

- Sturdy Nylon covered, bucket style, replacement kayak seat
- Designed to fit Solstice #29635 Durango #29615 1-Person Flare #29625 2-Person Flare
- Adjustable design
- Zip-on backrest

INFLATABLE KAYAK & ACCESSORIES

Lightweight, high-pressure, inflatable duo or solo kayak

ROGUE 1-2 PERSON KAYAK

#29900 - 10' 6" x 33"

- Max. capacity 360 lbs
- Classic style inflatable kayak
- Heavy duty 26G K80 material
- Convertible design perfect for 1 or 2 paddlers
- 3 chamber construction with I-beam floor for performance & control
- 2 adjustable inflatable seats
- Front and rear spray covers

Case Qty: 2









INFLATABLE KAYAK SEAT

- Replacement kayak seat for item #29900 Rogue
- Fits most kayaks & canoes Case Qty: 6

2-PIECE QUICK RELEASE PADDLE

- Aluminum performance paddle
- 90.5"/230cm paddle
- · Adjustable blade angle
- · Carry bag included

Case Qty: 6

#29501



#29504

4-PIECE QUICK RELEASE PADDLE

- Aluminum performance paddle
- 90.5"/230cm paddle
- · Adjustable blade angle
- · Carry bag included

Case Qty: 6

129900 Rogue - Single Configuration #29625 Flare - Single Configuration #29635 Durango - Single Configuration

OUTDOORSMAN FISHING BOATS

Premium marine quality inflatable fishing boats

- Heavy duty reinforced vinyl construction
- 2 sets of swivel oar locks
- Dual fishing pole holders
- Accepts Motor Mount #30050 (not included)

OUTDOORSMAN 12000 FISHING BOAT

#31600 - 12'

- 6-person boat
- Molded rope eyes with grab line
 Heavy duty molded fore &
- aft grab handles with rope eyes

 Dual inflatable cushion seats
- 2 bolster hull design for increased stability Accepts up to 2.5HP motor

Case Qty: 1



OUTDOORSMAN 9000 FISHING BOAT

#31400 - 9'

- 4-person boat
- Molded rope eyes with grab lineHeavy duty molded fore & aft grab handles with rope eyes
- Dual inflatable cushion seats
- 2 bolster hull design for increased stability
- Accepts up to 2.5HP motor

Case Qty: 1





#30050 **MOTOR MOUNT**

- Compatible with Outdoorsman 31400 & 31600 series
- Also compatible with Voyager 400 & Voyager 800 Case Qty: 6



VOYAGER INFLATABLE BOATS

For the swimming pool, lake and beyond

SUNSKIFF INFLATABLE BOATS

For the swimming pool, lake and beyond

VOYAGER SERIES

#30300 - 3-Person 90" x 51" #30400 - 4-Person 107" x 60" #30800 - 6-Person 133" x 56"

- · Ideal for pool, lake & beyond
- Heavy-duty PVC construction
- 4 chamber, double hull (DIN chamber) construction

Case Qty: 2, 2, 1

VOYAGER SERIES KITS

#30201 - 2-Person 75" x 48" #30301 - 3-Person 90" x 51" #30401 - 4-Person 107" x 60"

• Kit Includes: Boat, oars & pump Case Qty: 4, 2, 2

#30050 MOTOR MOUNT

- Voyager 400 & Voyager 800 accept optional motor mount - see below
- Also compatible with Outdoorsman 31400 & 31600 series

Case Qty: 6





SUNSKIFF SERIES

#29250 - 2-Person 78" x 46" #29350 - 3-Person 92" x 53"

- · Ideal for pool, lake & beyond
- Heavy-duty PVC construction
- · All around grab line
- Integrated oar locks

Case Qty: 5, 3



SUNSKIFF SERIES KITS

#29251 - 2-Person 78" x 46" #29351 - 3-Person 92" x 53"

Kit Includes: Boat, oars & pump

Case Qty: 6, 4




#19510 LARGE ALUMINUM OARS

- Multi-purpose design
- Heavy-duty ribbed blades
- Easy assembly
- 53" overall length

Case Qty: 6





#19500 BREAKDOWN PLASTIC OARS

- Compact 3 piece design
- · Durable ribbed blades
- Easy assembly
- 45" overall length

TOWABLES

The unique towable revolution

TOWABLESThe unique towable revolution

#22302 **FLAMINGO TOWABLE**

- Lay-on construction fits 1-2 riders
- Nylon cover with comfort chafe pad
- Quick Connect adapter for tow rope
- 6 comfort grip handles
- 2 valves/chambers

Case Qty: 1





#22202

WATERMELON ISLAND TOWABLE

- 70" diameter
- · Lay-on construction fits 1-2 riders
- Nylon cover with comfort chafe pad
- Quick Connect adapter for tow rope
- 6 comfort grip handles
 1 valve/chamber

Case Qty: 2



#22301 **SWAN TOWABLE**

- Lay-on construction fits 1-2 riders
- Nylon cover with comfort chafe pad
- Quick Connect adapter for tow rope
- 6 comfort grip handles
- · 2 valves/chambers





#22005 **WATERMELON TUBE TOWABLE**

- 48" diameter
- · All Nylon cover
- Quick Connect adapter for tow rope
- 4 comfort grip handles
- · 1 valve/chamber



MEGA BIRDS

Fun inflatable titans

SUPER SWAN OASIS ISLAND

Integrated seating & swim-through floor for ultimate fun

#19671 **MEGA SWAN**

- Massive size easily fits 5+ adults (850 lb. capacity)
- Heavy duty vinyl construction
- Front & rear grab lines
- 4 recessed cup holders
- 2 boston valves
- 3 13MM compression valves

Case Qty: 1





#19673

#19671

MEGA MALLARD

- Massive size easily fits 5+ adults (850 lb. capacity)
- Heavy duty vinyl constructionFront & rear grab lines
- 4 recessed cup holders
- 2 boston valves
- 3 13MM compression valves

Case Qty: 1





#19700

SUPER SWAN OASIS ISLAND

- Massive size easily fits 6+ adults (995 lb. Capacity)
- Integrated seatingSwim-through hole floor
- · Inflatable floor insert duals as a table
- 2 built-in ice coolers with lids
- Front & rear grab lines
- 4 recessed cup holders11 valves/chambers

SUPERCHILL SERIES

Performance sport tubes for pool and beyond

SUPERCHILL SERIES

Performance sport tubes for pool and beyond

6-PERSON SUPERCHILL ISLAND

#17006 - 100" x 100"

- · Ideal for marine & pool use
- Durable vinyl construction
- Cooling & supportive vinyl seats with drain plugs
- · All-around grab line & 6 cup holders
- · Removable cooler
- Boston valve for quick inflate/deflate
- · Comfortable pillow back rest

Case Qty: 1



SUPERCHILL TUBE QUAD

#17004 - 78" x 78"

- · Ideal for marine & pool use
- Durable vinyl construction
- Cooling & supportive PVC mesh insert seat
- · Sturdy vinyl handles & all-around arab line
- · 4 on-board drink holders
- · On-board ice chest
- Boston valve for quick inflate/deflate
- · Comfortable pillow back rest

Case Qty: 2













SUPERCHILL TUBE TRIPLE

#17003 - 81" x 81"

- · Ideal for marine & pool use
- Durable vinyl construction
- · Cooling & supportive PVC mesh insert seat
- · Sturdy vinyl handles & all-around grab line
- · On-board ice chest & 3 cup holders
- · Boston valve for quick inflate/deflate
- · Comfortable pillow back rest

Case Qty: 2

SUPERCHILL TUBE DUO

#17002 - 88" x 46"

- · All of the features of 17001 in a fun double size tube!
- Durable vinyl construction
- · Cooling & supportive PVC mesh
- grab line
- On-board ice chest & 2 cup holders
- · Boston valve for quick inflate/deflate
- · Comfortable pillow back rest

Case Qty: 3

SUPERCHILL TUBE SINGLE

#17001 - 46" x 46"

- · Ideal for marine & pool use
- Durable vinyl construction
- · Cooling & supportive PVC mesh insert seat
- · Sturdy vinyl handles & all-around grab line
- 2 on-board cup holders
- · Boston valve for quick inflate/deflate
- Comfortable pillow back rest

ALL SEASON SPORTS

For year round sports action

RIVER ROUGH SERIES

Rough enough to ride the river

#17039

TUBESTER 39" TUBE

- · Ideal for snow or surf
- Cool all season graphics
- Sturdy vinyl handles
- Heavy duty vinyl construction
- Color as pictured

Case Qty: 6



#17031ST **RIVER ROUGH 42" TUBE**

- · Large 42" diameter
- Cool RiverRough graphics
- Sturdy vinyl handles
- Heavy duty vinyl construction
- Color as pictured

Case Qty: 6



#17048 **RADSTER 48" TUBE**

- Ideal for snow or surf
- Cool all season graphics
- Sturdy vinyl handles
- Heavy duty vinyl constructionColor as pictured

Case Qty: 6





#17035ST **RIVER ROUGH 48" TUBE**

- · Large 48" diameter
- Cool RiverRough graphics
- Sturdy vinyl handles
- Heavy duty vinyl construction
- Color as pictured

Case Qty: 6

#17075ST

RIVER ROUGH COOLER RAFT

- Large 55" x 44" inflated size
- Four cup holders
- 4 sturdy vinyl handles & 2 rope ties
- Extra heavy duty vinyl construction
- Color as pictured

DESIGNER COLLECTION

For fashion & function

FABRIC COVERED INFLATABLES

Fabric covered, inflation adjustable, soft, cool & comfortable

#16000DC

DESIGNER MATTRESS FLOATING LOUNGER

- 78" x 33" inflatable mattress
- Designer print Nylon cover
- · Removable pillow
- Modular connector system
- Color as pictured

Case Qty: 6





#15000 FLIP&FLOAT™

- Use as a comfy poolside cushion
- Use as a comfy boating cushion
- Use as a floating hammock seat
- Cool, relaxing float
- Can be configured for multiple

Case Qty: 4



#15120DC DESIGNER LOOP FLOATING LOUNGER

- Durable inflatable lounger
- Designer print Nylon cover
- Comfortable sling style seat
- · On-board drink holder
- · Color as pictured

Case Qty: 4

#15135HR AQUA SOFA

- Super comfortable soft fabric top & 3 throw pillows
- Oversized for 3 adults
- InstaFlateSystem™
- Pump and carry bag included

Case Qty: 2



#15030-R - Red SUNSOFT MATTRESS

- Soft, cool & comfortable fabric top
- Multi-chamber, inflation adjustable
- · Comfortable "bean-bag" feel
- Complete with handle & drain

STYLE FLOATS

Cool & stylish comfort

MALIBU MATTRESS

#16152 - 77" x 59"

- · Discover total luxury & relaxation
- Malibu provides premium, adjustable double bolster back support for resort style comfort
- Dual drink holders
- Back support can be easily removed for dual function relaxation
 Case Qty: 3



#15181SF COOLER COUCH

- · Inflatable pool lounger
- · Heavy duty vinyl construction
- · Complete with drink holders
- On-board cooler holds up to 16 beverages!
- · Color as pictured

Case Qty: 3



#16141SF FACE2FACE LOUNGER

- Durable inflatable double mattress
- · Unique 2 person opposed design
- Complete with on-board ice bucket & drink holders too!
- Color as pictured

Case Qty: 4











SOLO EASY CHAIR CONVERTIBLE

STYLE FLOATS

Cool & stylish comfort

#15601 - 67" x 44"

- Dual function pool seat
- · Convertible foot rest design
- Complete with supportive
 & cooling mesh insert seat in convertible position
- Durable heavy duty vinyl construction
 Dual molded on-board drink holders
 Case Qty: 6



DUO LOVE SEAT CONVERTIBLE

#15602 - 72" x 60"

- · Dual function pool lounger
- · Convertible foot rest design
- Complete with supportive & cooling mesh insert seat in convertible position
- \cdot Durable heavy duty vinyl construction
- Dual molded on-board drink holders Case Qty: 3



#15184SF

SIGNATURE JUMBO ISLAND

- · Durable inflatable jumbo island
- · Heavy duty vinyl construction
- Two drink holders
- All around grab line & sturdy vinyl handles assist in climbing aboard!
- Color as pictured Case Qty: 2

SUMO COLLECTION

Sumo tough, sumo buoyant

CAMO PRINT COLLECTION

Float with comfort and style

#16154

54" SUMO FABRIC COVERED SPORT TUBE

- 54" Sumo size!
- On-board drink holder & storage
- Heavy duty vinyl construction
- · Reinforced handles
- For marine, river or pool useColor as pictured

Case Qty: 4



#17016

CAMO PRINT RING

- 48" diameter
- Cool camo pattern
- Heavy duty vinyl construction
- Sturdy vinyl handles
- Color as pictured

Case Qty: 6



#16140SF **SUMO FLOAT POOL MATTRESS**

- 80" x 36" x 8" Sumo size!
- · Supports 275 lbs.
- On-board ice cooler & drink holder
- Heavy duty vinyl construction
- · All around grab line
- · Color as pictured

Case Qty: 3





#15192

CAMO PRINT MATTRESS

- 75" x 34"
- · Cool camo pattern
- Heavy duty vinyl construction
- Color as pictured

Case Qty: 12



- 64" diameter island
- Heavy duty vinyl construction
- · All around grab line
- Color as pictured

COOL FLOATS

ChillChair comfortable mesh & WaterDog sport tube

#15185SF FASHION LOUNGE

Cool graphic print

- Inflatable pool lounger
- Leg-through design
- Heavy duty vinyl construction
- Complete with drink holders
- · Arm rests & backrest
- Color as pictured

Case Qty: 6

#15160CC CHILL CHAIR FLOATING LOUNGER

- · Double inflatable lounger
- Cooling Nylon mesh seat
- On-board drink holder

Case Qty: 6

Assorted Colors:



Features cooling & supportive mesh inserts



#16145SF

AQUA WINDOW FLOATING MATTRESS

- Durable inflatable mattress
- $\bullet \ \, \text{Heavy duty vinyl construction}$
- 18 pocket French design
- See-through window headrest
- · Color as pictured

Case Qty: 6



#17021ST WATER DOG 48" SPORT TUBE

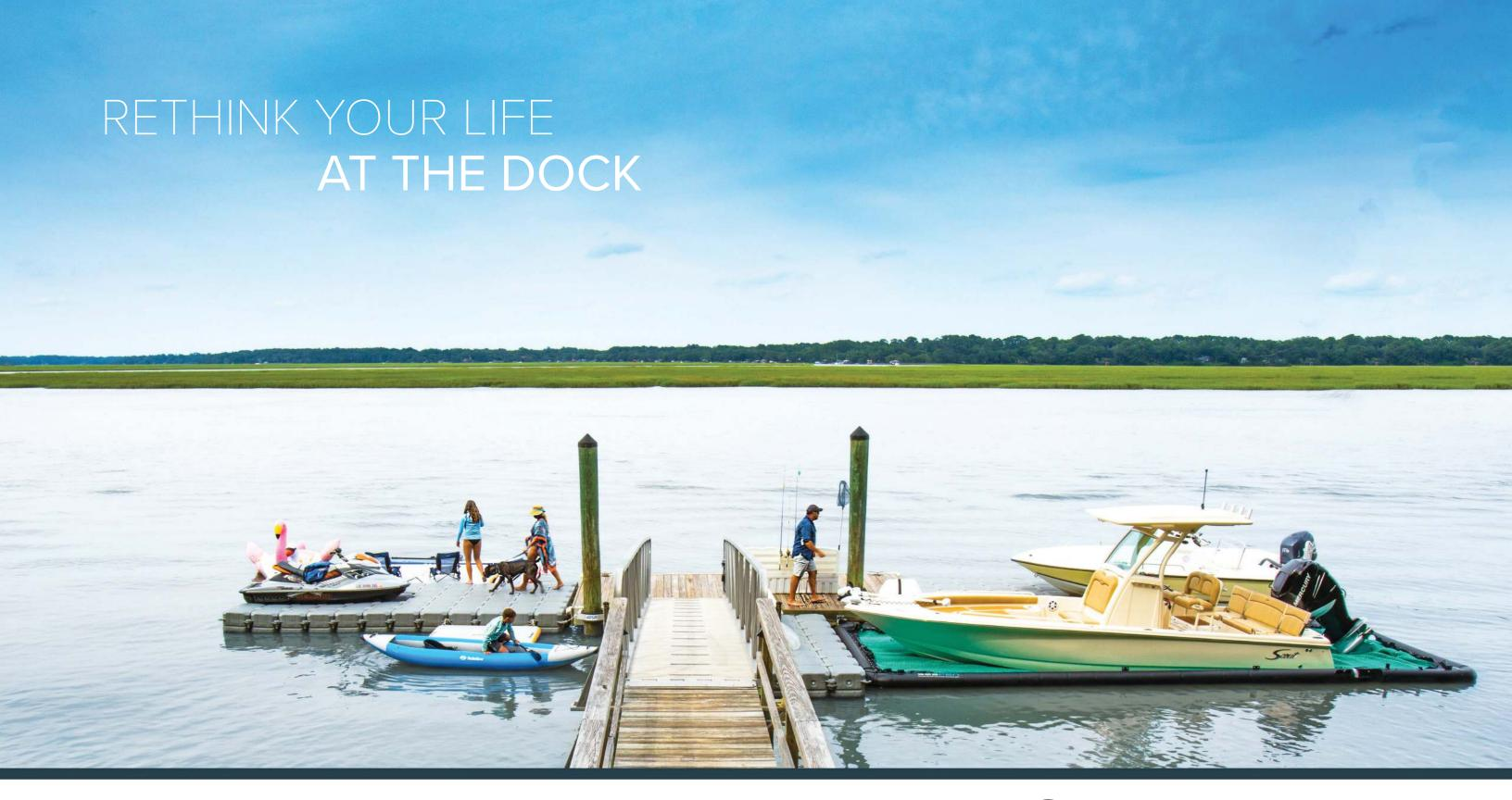
- 48" WaterDog ring
- Cool graphics
- · All-around grab line
- Heavy duty vinyl construction
- Color as pictured

Case Qty: 6

#16151SF

AQUA WINDOW DUO FLOATING MATTRESS

- Durable inflatable mattress
- Heavy duty vinyl construction
- 36 pocket French design
- See-through window headrests
- · Color as pictured



Introducing Solstice Docking Solutions

The revolutionary SeaPen and ultra-versatile FloatBricks for everything under the sun.

Learn more at solsticedockingsolutions.com



