
### Certor

## \$≢vicis **schutt**

### Contact Us

800.426.9784 certorsports.com | vicis.com | schuttsports.com 9400 BRADFORD RD | PLAINFIELD, IN 46168



WARNING: Keep your head up. Do not butt, ram, spear, or strike an opponent with any part of this helmet or faceguard. This is a violation of football rules and may cause you to suffer severe brain or neck injury, including paralysis or death and possible injury to your opponent. Contact in football may result in Concussion/Prain injury which no helmet can prevent. Symptoms include: loss of consciousness or memory, dizziness, headache, nausea, or confusion. If you have symptoms, immediately stop and report them to your coach, trainer, and parents. Do not return to a game or contact until all symptoms are gone and you receive medical clearance. Ignoring this warning may lead to another and more serious or fatal brain injury. ND HELMET SYSTEM CAN PROTECT YOU FROM SERIOUS BRAIN AND/OR NECK INJURIES INCLUDING PARALYSIS OR DEATH. TO AVDID THESE RISKS, DO NOT ENAGE IN THE SPORT OF FOOTBALL. TO ACHIEVE THE MOST EFFECTIVE PERFORMANCE OF A Schutt HELMET, USE ONLY SCHUTT SPORTS REPLACEMENT COMPONENTS. WARNING: Do not attach any accessories that are not supplied by and/or approved to be worn with Schutt helmets. Attachment of accessories not supplied by or recommended for Schutt helmets will void the warranty and could adversely affect the protective capabilities of the helmet. If you are unsure if an accessory is approved, please visit schuttsports.com. Using jaw pads from suppliers other than Schutt Sports will void the warranty.

### 





## Certor

## €€VICIS **schutt**

### $\textbf{TOP} \quad \textbf{RANKED}$

We're leaders in technology, innovation, design, and sport. We strive to build products and brands that equip athletes to perform at the highest level.

### 



### Certor WHAT IT MEANS

то

Bringing innovative technologies and advanced product development to our family of brands.

SENICIS SCHUTT TUCCI


#### WHO WE ARE

N.

We're leaders in technology, innovation, design, and sport. We strive to build products and brands which equip athletes to perform at the highest level.

From protection to performance, our team is responsible for the development of emerging technologies used by MVP-caliber professionals down to youth athletes competing each weekend.

## ¥, √ICIS schutt



FOOTBALL ACCESSORIES	<b>108</b>
Wrist Coach	108
Equipment Bags	110
<b>FOOTBALL HELMETS   SCHUTT</b>	<b>47</b>
Schutt Faceguard Guide	82
Schutt Helmets Varsity	50
Varsity Helmet Features & Fitting Guide	59
Schutt Helmets Youth	62
Stabilizer & Chin Strap Guide	83
Youth Helmets Features & Fitting Guide	67
FOOTBALL HELMETS   VICIS Helmet Fitting Guide Stabilizer & Chin Strap Guide VICIS Helmets Youth VICIS Faceguard Guide	<b>3</b> 43 27 42
<b>HELMET CUSTOMIZATION</b>	<b>69</b>
Custom Paint Colors and Finishes	70
Custom Paint Styles	73
Faceguard Colors	75
Standard Colors	69

WARNING: Keep your head up. Do not butt, ram, spear, or strike an opponent with any part of this helmet or faceguard. This is a violation of football rules and may cause you to suffer severe brain or neck injury, including paralysis or death and possible injury to your opponent. Contact in football may result in Concussion/Brain injury which no helmet can prevent. Symptoms include: loss of consciousness or memory, dizziness, headache, nausea, or confusion. If you have symptoms, immediately stop and report them to your coach, trainer, and parents. Do not return to a game or contact until all symptoms are gone and you receive medical clearance. Ignoring this warning may lead to another and more serious or fatal brain injury. NO HELMET SYSTEM CAN PROTECT YOU FROM SERIOUS BRAIN AND/OR NECK INJURIES INCLUDING PARALYSIS OR DEATH. TO AVOID THESE RISKS, DO NOT ENGAGE IN THE SPORT OF FOOTBALL. TO ACHIEVE THE MOST EFFECTIVE PERFORMANCE OF A Schutt HELMET, USE ONLY SCHUTT SPORTS REPLACEMENT COMPONENTS. WARNING: Do not attach any accessories that are not supplied by and/or approved to be worn with Schutt helmets. Attachment of accessories not supplied by or recommended for Schutt helmets will void the warranty and could adversely affect the protective capabilities of 5E Certified the helmet. If you are unsure if an accessory is approved, please visit schuttsports.com. Due to differences in head shapes and sizes, Product Meets NOCSAE<sup>•</sup> Applicable Standard adjustments may be needed to achieve proper fit and/or comfort. Please refer to the fitting instructions booklet included with each new Schutt helmet. Also available at schuttsports.com. Using jaw pads from suppliers other than Schutt Sports will void the warranty.

#### **HELMET PARTS & ACCESSORIES**

Schutt Parts & Accessorries	87
VICIS Parts & Accessorries	45
HELMET RECONDITIONING	86
SCHUTT SHOULDER PADS	91
Flex Series	102
Shoulder Pad Features & Fitting Guide	105
XV Series	94
PROTECTIVE APPAREL / PADS	107
Back Plate	104
Rib Protectors	104
Protech Girdle	108
Protective Pad Sets	109






### **≷**≨∨ICIS

### THE NEXT LEVEL IN DESIGN, PROTECTION, AND PERFORMANCE

With athlete safety at its core, the VICIS ZERO2 sets the new standard in impact mitigation. The VICIS ZERO2 helmets outperformed all other helmets tested in the NFL and NFLPA's Annual Laboratory Testing.



// VICIS ZERO 2



### UNPRECEDENTED PERFORMANCE **TOP-RANKED HELMETS**

VICIS ZERO2 helmets outperformed all other helmets tested in the NFL and NFLPA's Annual Laboratory Testing

NFL	2023 NFL & Testing Pe
No. 1	VICIS ZER02
No. 2	VICIS ZER02
No. 3	VICIS ZER02
No. 4	VICIS ZER02
No. 5	VICIS ZER02

VT	VIRGINIA TE HELMET RA
No. 1	VICIS ZERO2
No. 3	VICIS ZERO2
No. 6	Schutt F7 2.0

### **≷**≨VICIS

#### & NFLPA HELMET LAB ERFORMANCE RESULTS

- 2-R MATRIX ID TRENCH
- 2-R TRENCH
- 2 MATRIX QB
- 2-R
- 2-R MATRIX ID


ECH VARSITY FOOTBALL ATINGS 2024 EDITION

TRENCH

# ZEROZ

### A TRULY MULTI-LAYERED HELMET SYSTEM

Developed by VICIS' innovative team of engineers and designers, the ZERO2 takes a revolutionary approach to offer out-of-the-box thinking for a completely reimagined helmet. The ZERO2 is more than 15% lighter than its predecessor ZERO1, and allows the athlete to dial in fit, comfort, and performance to elevate their game.



# ZEROZ

#### 01 DEFORMABLE OUTER SHELL

Flexible outer shell technology, exclusive to VICIS helmets, allows the ZERO2 to respond like no other helmet on the market. By deforming like a car bumper, impact forces are absorbed at the point of contact, before they reach the head. The result is not only groundbreaking protection, but a helmet that feels like no other.

#### 02 VICIS RFLX 2.0

Optimized for the ZERO2, VICIS RFLX 2.0 continues to leverage buckling structures, but has evolved the design with an array of columns interconnected by thin, flexible walls. The result is greater impact performance at a lower weight, allowing VICIS to further tune impact performance in key locations.

#### **03** REINFORCED INNER SHELL

The inner shell has been engineered through data collected from hundreds of head shapes to optimize fit accuracy, maximize player comfort, and accommodate a wider range of players.

#### 04 DLTA FIT SYSTEM

Raising the bar for personalized comfort and secure fit, the VICIS DLTA pod system is comprised of two layers: impact on the RFLX side, and comfort against the player's head. Fully interchangeable pads across 6 locations in multiple thicknesses translates to virtually unlimited customization without the need for air bladders. Updated pod materials provide upgraded comfort and improved durability.





/ICIS ZERO 2 TECHNICAL CUTAW



#### SHELL SIZES

SHELL SIZE	MIN CIRCUMFERENCE	MAX CIRCUMFERENCE
MEDIUM	20.25"	22"
LARGE	21.50"	23.5"
X-LARGE	23"	UP

#### ¥€VICIS

#### COMPONENT SIZING OPTION

PART	AVAILABLE OPTIONS EACH HELMET COMES WITH FIT KIT							
STABILIZER PADS	0.50" (	).625"	0.75"	1.00"	1.25"	1.50"		
DLTA PODS	0.40"	0.50"	0.625"	0.75"	0.875"	1.00"		
FORM LINER	OCCIPIT	AL						

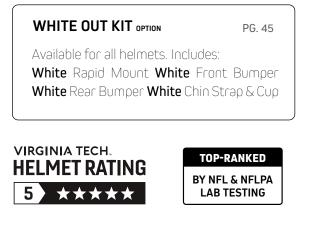
# VICIS کي *ک* $Z \in R \cap Z$

#### FROM THE LAB TO THE FIELD

Developed by VICIS' innovative team of engineers and designers, the ZERO2 takes a revolutionary approach to offer out-of-the-box thinking for a completely reimagined helmet.

#### FEATURE SET INCLUDES:

- RFLX 2.0
- VICIS DLTA FIT SYSTEM
- VICIS FORM LINER
- RAPID MOUNT FACEGUARD ATTACHMENT
- STEEL FACEGUARD
- FUSION CHIN STRAP



**PRICING // MSRP \$664.99** 











The ZERO2 is more than **15% lighter** than its predecessor ZERO1, and allows the athlete to dial in fit, comfort, and performance to elevate their game. Designed like no helmet before it, the ZERO2 is a combination of science, safety and sports equipment that is built for serious players.

SHELL SI	ZES		COMPONENT SIZING OPTION						
SHELL SIZE	HEAD SIZE	HEAD CIRCUMFERENCE	PART	PART		<b>AVAILABLE OPTIONS</b> EACH HELMET COMES WITH FIT KIT			T KIT
MEDIUM	6½ <b>- 7</b>	201⁄2"- 22"	(	0.50" CROWN (1) SIDES (2) REAR BOSS (2)	0.625" OCCIPITAL (1)	STABILIZER PADS	1.00" 1.25" INSTALLED EXTRA		
LARGE	<b>7 - 7</b> ½	22" - 231⁄2"	(	0.50" CROWN (1) SIDES (2) REAR BOSS (2)	0.625" OCCIPITAL (1)	STABILIZER PADS	0.75" 1.00" INSTALLED EXTRA		
X-LARGE	7½ - UP	23½" - UP	(	0.50" CROWN (2) SIDES (2) REAR BOSS (2)	0.625" OCCIPITAL (1)	STABILIZER PADS	0.75" 0.625" INSTALLED EXTRA		

#### GROUNDBREAKING **NEW APPROACH**

The ZERO2 features a new and innovative approach to VICIS' RFLX structure to reduce weight without compromising on performance, a streamlined new design, and an array of customization options available to each athlete.

#### ENHANCED FIELD OF VIEW

Optimized vertical and horizontal sightlines provide the athlete maxmium situational awareness so they can perform at an elite level.

#### SIGNIFICANT WEIGHT REDUCTION

## **≥**≠VICIS ZEROZELITE

#### TAKE IT TO THE NEXT LEVEL

The ZERO2 ELITE features the same top-rated protection as the standard ZERO2, with an upgraded feature set.

#### FEATURE SET INCLUDES:

- RFLX 2.0
- VICIS DLTA FIT SYSTEM
- VICIS FORM LINER
- RAPID MOUNT FACEGUARD ATTACHMENT

#### **ELITE UPGRADE INCLUDES:**

- TITANIUM FACEGUARD
- FUSION ELITE CHIN STRAP
- EDGE EYE SHIELD BY OAKLEY | CLEAR
- QUARTER TURN SYSTEM
- ANKR LOCK SYSTEM



#### **PRICING // MSRP \$809.99**











#### **QUARTER TURN** ATTACHMENT SYSTEM

1/4 Turn lower faceguard connection allows for a very quick removal or attachment of the ZERO2 faceguard, especially when paired with the RAPID Mount upper connection.

#### ELEVATE YOUR GAME // STANDARD ON THE ZERO2 ELITE





FUSION ELITE TITANIUM FACEGUARD CHIN STRAP PG. 38 PG. 38

EDGE SHIELD By Oakley PG. 39

**HELMET UPGRADES & ACCESSORIES** ----See pages **38-46** for upgrades & accessories

#### EDGE SHIELD by Oakley CLEAR

Designed exclusively for the ZERO2 and engineered for optimal vision, the EDGE Shield offers players enhanced safety and performance by providing the sharpest vision with minimum distortion.

#### TITANIUM FACEGUARD

All-new faceguards built exclusively for the ZERO2, available in both titanium and steel. Titanium faceguards are 30% lighter than the steel on the standard ZERO2.

#### **FUSION ELITE CHIN STRAP**

Custom built for the VICIS ZERO2. the Fusion Elite Chin Strap features a deformable upper panel for improved comfort, streamlined strap routing, and shell integration without sacrificing protection.



OUARTER TURN PG. 38



ANKR LOCK PG. 45

#### WHITE OUT KIT OPTION

Available for all helmets. Includes :

White Rapid Mount White Front Bumper

- White Rear Bumper
- White Chin Strap & Cup

PG. 45



ONLINE Visit vicis.com for additional information



**INTRODUCING** THE ALL-NEW ZEROZ **₩QB** 

### THE LATEST EVOLUTION IN **POSITION-SPECIFIC PROTECTION**

The VICIS ZERO2 QB is the first-ever helmet engineered to provide position-specific protection for quarterbacks. Meticulously tested and optimized to provide unparalleled performance for the impacts quarterbacks experience.



# **TOP-RANKED**

#### NOTHING LESS THAN TOP RANKED PROTECTION

1 VICIS ZER02-R MATRIX ID TRENCH	6 RIDDELL SPEEDFLEX PRECISION DIAMOND
2 VICIS ZER02-R TRENCH	7 RIDDELL SPEEDFLEX PRECISION
3 VICIS ZERO2 MATRIX QB	8 RIDDELL AXIOM
4 VICIS ZER02-R	9 RIDDELL SPEEDFLEX DIAMON
5 VICIS ZER02-R MATRIX ID	10 XENITH SHADOW XR

#### DESIGNED FOR THE QUARTERBACK

The ZERO2 QB leverages an all-new RFLX layer that has been developed and optimized based on data provided by the NFL & NFLPA which illustrates common impact locations and impact velocities experienced by quarterbacks.

By harnessing these data points, VICIS RDI has introduced a new RFLX layer for the ZERO2 QB designed to effectively mitigate and absorb forces associated with these impact types. This new design offers enhanced protection to the guarterback's head in areas that are frequently impacted during gameplay.

#### ENHANCED FIELD OF VIEW

Like all VICIS helmets, the ZERO2 QB offers an industry-leading field of view, providing athletes with an enhanced level of awareness on the field. Improved vertical and horizontal sight lights means quarterbacks can see and react quicker than the traditional helmet.

Engineered with the player's safety as the utmost priority, the ZERO2 QB has been recognized as the third-highest ranked helmet in the NFL/NFLPA helmet performance rankings, right behind its sibling and the only other position-specific helmet, the ZERO2 TRENCH.

With its advanced technology and exceptional performance, the ZERO2 QB helmet provides unparalleled protection, allowing quarterbacks to perform at their best and take control on the field.



## **≥**≠VICIS ZEROZ QBELITE

#### UNPARALLELED PERFORMANCE

The VICIS ZERO2 QB is the first helmet designed to offer position-specific protection for quarterbacks, meticulously tested and optimized to excel during the common impacts experienced by quarterbacks.

#### FEATURE SET INCLUDES:

- RFLX 2.0
- VICIS DLTA FIT SYSTEM
- VICIS FORM LINER
- RAPID MOUNT FACEGUARD ATTACHMENT

#### **ELITE UPGRADE INCLUDES:**

- TITANIUM FACEGUARD
- FUSION ELITE CHINCUP
- EDGE EYE SHIELD BY OAKLEY | CLEAR
- QUARTER TURN SYSTEM
- ANKR LOCK SYSTEM



#### **PRICING // MSRP \$929.99**









#### **QUARTER TURN** ATTACHMENT SYSTEM

1/4 Turn lower faceguard connection allows for a very quick removal or attachment of the ZERO2 faceguard, especially when paired with the RAPID Mount upper connection.

#### ELEVATE YOUR GAME // STANDARD ON THE ZERO2 QB ELITE





TITANIUM FUSION ELITE FACEGUARD CHIN STRAP PG. 38 PG. 38

EDGE SHIELD By Oakley PG. 39

**HELMET UPGRADES & ACCESSORIES ...** See pages **38-46** for upgrades & accessories



#### **ENGINEERED FOR QUARTERBACKS**

The only helmet designed specifically for quarterbacks, the ZERO2 QB leverages an all-new RFLX impact layer that has been developed and optimized for hits commonly experience by quarterbacks, most notably head-to-ground.

#### UNMATCHED FIELD OF VIEW

Utilizes an industry-leading field-of-view, providing athletes with an enhanced level of awareness on the field, meaning quarterbacks can see more and react quicker than the traditional helmet.

#### **FUSION ELITE CHIN STRAP**

Custom built for the VICIS ZERO2, the Fusion Elite Chincup features a deformable upper panel for improved comfort, streamlined strap routing, and shell integration without sacrificing protection.



OUARTER TURN PG. 38



ANKR LOCK PG. 45

#### WHITE OUT KIT OPTION

Available for all helmets. Includes :

White Rapid Mount White Front Bumper

- White Rear Bumper
- White Chin Strap & Cup

PG. 45



ONLINE Visit vicis.com for additional information

### Sévicis Ø**2°TRENCH**

### THE FIRST EVER POSITION-SPECIFIC HELMET

Flexible outer shell technology, exclusive to VICIS helmets, allows the ZERO2 TRENCH to respond like no other helmet on the market. By deforming like a car bumper, impact forces are absorbed at the point of contact, before they reach the head. Combined with the additional offset and proprietary structure of the TRENCH, the result is improved impact mitigation for every type of hit.



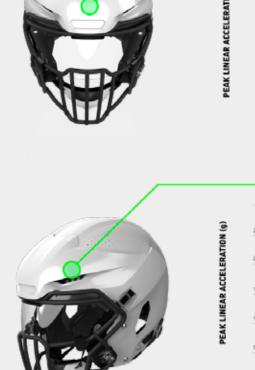
WATCH THE ZERO2 TRENCH FEATURES VIDEO // CLICK OR SCAN QR CODE



// VICIS ZERO 2 TRENCH

1. .....





### ØZTRENCH

#### HOW WAS IT DESIGNED?

Linemen experience more than twice as many impacts as other players, with the largest percentage of hits to the front of the helmet.<sup>1</sup> The majority of those impacts are low velocity between 2.1 and 4.5 m/s.<sup>2</sup> Based on this data, the TRENCH helmet was designed with additional offset in the frontal region, specifically tuned for low velocity impacts. To complete this optimization VICIS leveraged the combination of a deformable outer shell and engineered impact structure.

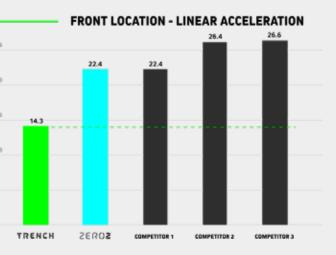
TRENCH

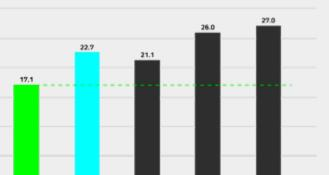
ZEROZ

#### WHAT ABOUT HIGH VELOCITY IMPACTS?

At the core of this helmet sits the ZERO2, designed from the ground up in 2021. Guided by the latest NFL/NFLPA helmet protocol, the ZERO2 was optimized for 5.5, 7.4, 9.3m/s.

#### **≷**∕′ICIS





COMPETITOR 1

COMPETITOR :

**OBLIQUE FRONT LOCATION - LINEAR ACCELERATION** 

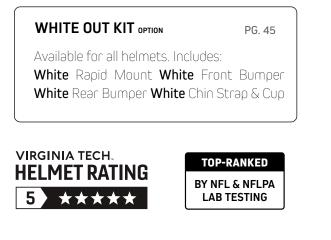
# ¥€VICIS **ØZ TRENCH**



The TRENCH builds upon the game-changing ZERO2 helmet platform, utilizing a soft deformable shell specifically designed to better protect on impacts that occur play after play.

#### FEATURE SET INCLUDES:

- RFLX 2.0
- VICIS DLTA FIT SYSTEM
- VICIS FORM LINER
- RAPID MOUNT FACEGUARD ATTACHMENT
- STEEL FACEGUARD
- FUSION CHIN STRAP



**PRICING // MSRP \$764.99** 











#### HOW WAS TRENCH OPTIMIZED?

Using the same linear impact ram found in the NFL/NFLPA lab, VICIS completed testing at the front and oblique front locations, focusing on reducing acceleration at low velocity impacts. The ZERO2 TRENCH outperformed every other helmet tested in the Virginia Tech Helmet Rating system.

SHELL SIZES		COMPONENT SIZING OPTION						
SHELL SIZE	HEAD SIZE	HEAD CIRCUMFERENCE	PART	PART		AVAILABLE OPTIONS EACH HELMET COMES WITH FIT KIT		T KIT
LARGE	7 - 7½	22" - 23½"	DLTA PODS	0.50" CROWN (1) SIDES (2) REAR BOSS (2)	0.625" OCCIPITAL (1)	STABILIZER PADS	0.75" 1.00" INSTALLED EXTRA	
X-LARGE	7½ - UP	23½" - UP	DLTA PODS	0.50" CROWN (2) SIDES (2) REAR BOSS (2)	0.625" OCCIPITAL (1)	STABILIZER PADS	0.75" 0.625" INSTALLED EXTRA	

#### **POSITION SPECIFIC HELMET**

The game's first position-specific helmet. Designed for Linemen, the additional offset of the TRENCH helmet in the front and upper side is designed to mitigate repetitive low velocity impacts (2-4 m/s).

#### **EXCLUSIVE NEW FACEGUARD OPTION**

Introducing the SO-215, a new faceguard design available excusively for the ZERO2 TRENCH. The SO-215 offers the same optimized vertical and horizontal sightlines to provide the athlete maxmium situational awareness.

EXTRA DLTA PODS | X-LARGE, LARGE COMES WITH 3 YELLOW (0.625) / 3 GREEN (0.75)

## **≥**≠VICIS ØZ TRENCH ELITE

#### **POSITION SPECIFIC DESIGN**

The TRENCH builds upon the game-changing ZERO2 helmet platform, utilizing a soft deformable shell specifically designed to better protect on impacts that occur play after play.

#### FEATURE SET INCLUDES:

- RFLX 2.0
- VICIS DLTA FIT SYSTEM
- VICIS FORM LINER
- RAPID MOUNT FACEGUARD ATTACHMENT

#### **ELITE UPGRADE INCLUDES:**

- TITANIUM FACEGUARD
- FUSION ELITE CHIN STRAP
- EDGE EYE SHIELD BY OAKLEY | CLEAR
- QUARTER TURN SYSTEM
- ANKR LOCK SYSTEM



**PRICING // MSRP \$909.99** 









### **QUARTER TURN** ATTACHMENT SYSTEM

1/4 Turn lower faceguard connection allows for a very quick removal or attachment of the ZERO2 faceguard, especially when paired with the RAPID Mount upper connection.

#### ELEVATE YOUR GAME // STANDARD ON THE ZERO2 TRENCH ELITE





FUSION ELITE TITANIUM FACEGUARD CHIN STRAP PG. 38 PG. 38

EDGE SHIELD By Oakley PG. 39

**HELMET UPGRADES & ACCESSORIES** ----See pages **38-46** for upgrades & accessories

#### EDGE SHIELD by Oakley CLEAR

Designed exclusively for the ZERO2 and engineered for optimal vision, the EDGE Shield offers players enhanced safety and performance by providing the sharpest vision with minimum distortion.

#### TITANIUM FACEGUARD

All-new faceguards built exclusively for the ZERO2, available in both titanium and steel. Titanium faceguards are 30% lighter than the steel on the standard ZERO2.

#### **FUSION ELITE CHIN STRAP**

Custom built for the VICIS ZERO2, the Fusion Elite Chincup features a deformable upper panel for improved comfort, streamlined strap routing, and shell integration without sacrificing protection.



OUARTER TURN PG. 38



ANKR LOCK PG. 45

#### WHITE OUT KIT OPTION

Available for all helmets. Includes :

White Front Bumper White Rear Bumper White Chin Strap & Cup

PG. 45



ONLINE Visit vicis.com for additional information

### **≷**≢VICIS MITUOY SO

### **DESIGNED FOR THE FUTURE OF THE GAME**

Game-changing helmet innovation, now available for athletes of all ages. The VICIS ZERO2 Youth is built on the revolutionary ZERO2 platform, yet is tuned for the impact velocities commonly experienced by young athletes (as tested by the Virginia Tech Youth Helmet Rating System).







WATCH THE ZERO2 YOUTH FEATURES VIDEO // CLICK OR SCAN QR CODE







# **≥**≠VICIS

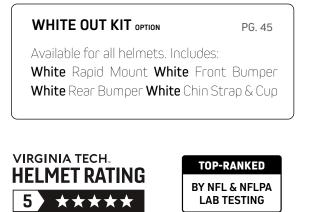


#### **ENGINEERED FOR YOUTH**

The ZERO2 Youth leverages the same systems found in the varsity-level ZERO2, yet features impact absorbing structures specifically optimized for the lower velocity impacts seen at the youth level, as tested by the Virginia Tech Youth Helmet Rating System.

#### FEATURE SET INCLUDES:

- RFLX 2.0
- VICIS DLTA FIT SYSTEM
- RAPID MOUNT FACEGUARD ATTACHMENT
- STEEL FACEGUARD
- SOFT CUP CHIN STRAP



**PRICING // MSRP \$449.99** 







SHELL SI	ZES	COMPONENT SIZING OPTION					
		HEAD CIRCUMFERENCE	PART	<b>AVAILABLE OPTIONS</b> ELITE HELMETS COMES WITH FIT KIT			
X-SMALL	6¼ - DOWN	19¾" - DOWN	DLTA PODS	0.875" CROWN (1) SIDES (2) REAR BOSS (2)	1.00" OCCIPITAL (1)	STABILIZER PADS	1.25" INSTALLED
SMALL	6¼ - 6½	19¾" - 20¼"	DLTA PODS	0.75" CROWN (1) SIDES (2) REAR BOSS (2)	0.875" Occipital (1)	STABILIZER PADS	1.00" INSTALLED
MEDIUM	6½ - 6¾	20¼" - 21"	DLTA PODS	0.625" CROWN (1) SIDES (2) REAR BOSS (2)	0.75" Occipital (1)	STABILIZER PADS	1.00" INSTALLED
LARGE	6¾ - 7¼	21" - 23"	DLTA PODS	0.625" CROWN (1) SIDES (2) REAR BOSS (2)	0.75" Occipital (1)	STABILIZER PADS	0.75" INSTALLED
X-LARGE	71⁄4 - UP	23½" - UP	DLTA PODS	0.625" CROWN (2) SIDES (2) REAR BOSS (2)	0.75" Occipital (1)	STABILIZER PADS	0.75" INSTALLED
			EXTRA DLTA PODS (ELITE)			OMES WITH 2 ORANGE (0 TH 2 YELLOW (0.625) / 2	

#### TUNED FOR YOUTH

ZERO2 Youth comes with tweaks in the impact aborption that are **finely tuned** to the lower impacts of the youth game. The difference comes in the RFLX 2.0 system, buckling columns that help absorb impacts. The columns are designed for velocities seen at the youth level and the same performance is delivered at a lower weight.

#### ENHANCED FIELD OF VIEW

Optimized vertical and horizontal sightlines provide the athlete maxmium situational awareness so they can perform at an elite level.

## **≥**≠VICIS **ØZ YOUTH ELITE**

#### **ENGINEERED FOR YOUTH**

The ZERO2 YOUTH leverages the same systems found in the varsity-level ZERO2, yet features impact absorbing structures specifically optimized for the lower velocity impacts seen at the youth level, as tested by the Virginia Tech Youth Helmet Rating System.

#### FEATURE SET INCLUDES:

- RFLX 2.0
- VICIS DLTA FIT SYSTEM
- RAPID MOUNT FACEGUARD ATTACHMENT

#### **ELITE UPGRADE INCLUDES:**

- TITANIUM FACEGUARD
- FUSION ELITE CHIN STRAP
- EDGE EYE SHIELD BY OAKLEY | CLEAR
- QUARTER TURN SYSTEM
- ANKR LOCK SYSTEM





**PRICING // MSRP \$569.99** 









#### **RAPID MOUNT** ATTACHMENT SYSTEM

The Rapid Mount faceguard attachment system enables effortless installation and removal using a rotate and release mechanism. Compatible with all ZERO2 helmet models.

#### ELEVATE YOUR GAME // STANDARD ON THE ZERO2 YOUTH ELITE



**HELMET UPGRADES & ACCESSORIES** ----See pages **38-46** for upgrades & accessories

#### EDGE SHIELD by Oakley CLEAR

Designed exclusively for the ZERO2 and engineered for optimal vision, the EDGE Shield offers players enhanced safety and performance by providing the sharpest vision with minimum distortion.

#### TITANIUM FACEGUARD

All-new faceguards built exclusively for the ZERO2, available in both titanium and steel. Titanium faceguards are 30% lighter than the steel on the standard ZERO2.

#### **FUSION ELITE CHIN STRAP**

Custom built for the VICIS ZERO2. the Fusion Elite Chincup features a deformable upper panel for improved comfort, streamlined strap routing, and shell integration without sacrificing protection.



EDGE SHIELD By Oakley PG. 39

#### WHITE OUT KIT OPTION

Available for all helmets. Includes :

White Rapid Mount White Front Bumper

White Rear Bumper

White Chin Strap & Cup

PG. 45

ONLINE Visit vicis.com for additional information

## VICIS ZEROZ

#### HELMET FITTING GUIDE

- **1** Familiarize yourself with the different fit zones in the helmet- Top/Sides/Back/Occipital/Stabilizer Pads/ Form Liner (Varsity Only).
- 2 The front pad is not a fit adjustable item in the helmet.
- **3** Test Fit the helmet on the Athletes Head. Note the starting point "out of the box" fit is: Occipital-0.625", Top/Side/Rear-0.5", Occipital Form Liner installed (Varsity Only).
- 4 **Rear** If the helmet is too loose front to back, adjust the rear two DLTA pods by exchanging to thicker pod options to snug up the fit.
- 5 Top If the helmet sits too high, move Athlete to the next size up in the helmet.
- 6 **Top** If the helmet sits too low, adjust the Top DLTA pod for optimal brow height (front edge of helmet should be 1" above the brow)
- **7** Sides If the helmet is too loose side to side, adjust the side two DLTA pods by exchanging to thicker pods to snug up the fit.
- 8 **Occipital** If the helmet is too loose or gapped at the occipital, adjust the occipital DLTA pods by exchanging to a smaller or larger size.
- 9 **Occipital** If the Helmet is too tight at the occipital, remove the form liner behind the occipital DLTA fit pod (Varsity Only)
- **10** Stabilizer Pad Adjust the stabilizer pads to desired comfort level by exchanging to thicker or thinner pads, creating just enough pressure to compress the cheeks.
- **11 Fit** The helmet should be snug but not uncomfortable. New parts will conform to Athlete's head shape during the first few uses.
- 12 Chin Strap Adjust the chin strap upper then lower lengths. When upper length set, cut strap 1" from top of buckle and tuck remaining length into shell slot.

#### **DLTA POD INSTALLATION & REMOVAL TIPS:**

#### INSTALL


- Fold pod in half along base axis.
- Align the point of the snap post into the matching triangular hole in inner shell.
- Push down with thumb or knuckle in center of pod while helmet is on a solid surface.
- Listen for audible snap.

#### REMOVAL

- Slide finger under pod base as far as possible (longest side).
- Pry base up and away from inner shell.







### ØZMATRIXID PARADIGM SHIFTING PROTECTION

The MATRIX system is a microfilament structure which is a replacement to the DLTA fit system for the MATRIX helmet.

MATRIX provides ultimate flexibility in the fitting process without having to wait for a custom manufactured helmet. By providing multiple unique fit contours per location and adjustable comfort top layers, the MATRIX pods are ready for gameplay out of the box. This allows for immediate fit feedback from players that can be adjusted at any time.

Similar to DLTA pods, MATRIX pods deliver customized comfort and a secure fit without air bladders. This is accomplished by unique biofidelic contoured pads which elevates the locked-in fit of the ZERO2 MATRIX.



### **≷**≨VICIS



### ADDITIONAL FEATURES TO ELEVATE YOUR GAME



#### **FUSION ELITE CHIN STRAP**

Custom built for the VICIS ZERO2, the Fusion Elite Chin Strap features a deformable upper panel for improved comfort, streamlined strap routing, and shell integration without sacrificing protection.



#### TITANIUM FACEGUARD

All-new faceguards built exclusively for the ZERO2, available in both titanium and steel. Titanium faceguards are 30% lighter than the steel on the standard ZERO2.

#### **≷**≠VICIS



#### EDGE SHIELD by Oakley

Designed exclusively for the ZERO2 and engineered for optimal vision, the EDGE Shield offers players enhanced safety and performance by providing the sharpest vision with minimum distortion.



#### QUARTER TURN

<sup>1</sup>⁄<sub>4</sub> Turn lower faceguard connection allows for a very quick removal or attachment of the ZERO2 faceguard especially when paired with the RAPID Mount upper connection (faceguard removed in as fast as 10 seconds).

# EDGE SHIELD BY OAKLEY


#### ELEVATED ON-FIELD VISIBILITY

**Optimized vertical and horizontal sightlines** provide the athlete maxmium situational awareness so they can perform at an elite level. With a shape designed exclusively for the ZERO2, the EDGE Shield offers players enhanced performance by providing the sharpest vision with minimum distortion.

Leveraging new manufacturing tools and software, including Freeform High Definition Optics® (HDO) and PRIZM™ Lens Technology, the EDGE Shield lens was exclusively engineered for the ZERO2, allowing Oakley to create an optically correct shield to match the unique shape of ZERO2 faceguards, and the ZERO2's wide field of view.

	LIGHT TRANSMISSION	LIGHT CONDITIONS	CONTRAST	BASE LENS COLOR
CLEAR	93%	LOW LIGHT	NEUTRAL	CLEAR
PRIZM CLEAR	75%	LOW LIGHT	INCREASED	CLEAR
PRIZM GRIDIRON	23%	MEDIUM LIGHT	INCREASED	BRONZE
GREY	17%	BRIGHT LIGHT	NEUTRAL	GREY









#### **ZERO2** FACEGUARD GUIDE

All new faceguards built exclusively for the ZERO2, available in both titanium and steel.





SO 212E-2 Ti 19081CC S N/A (DB, WR, RB)

SO 212E Ti 19072CC S 19208CC (DB, WR, RB)





**SO 223** Ti 19075CC **S** 19211CC (DE, DL, DB, RB, TE)

SC 223 Ti 19076CC S 19212CC (LB, DE, DL, OL, TE, RB)





SK 212 Ti 19078CC S N/A (K/P)

**SO 215** Ti 19080CC **S** 19216CC (OL, DL, DE, TE)

SO // Slightly Open SC // Slightly Closed



SO 212 Ti 19073CC S 19209CC (WR, QB, DB, K/P)



SC 223E Ti 19074CC S 19210CC (LB, DE, DL, OL, TE, RB)



SO 223E Ti 19077CC S 19213CC (RB, WR, TE, DB, LB, DE)



SO 213E Ti 19079CC S 19215CC (RB, WR, TE, DB, LB, DE)


Ti // Titanium | 30% Lighter than Steel **S** // Steel | Standard on the ZERO2

MSRP Titanium \$255.99 | Steel \$131.99

### ¥≠VICIS

### **ZERO2** STABILIZER & CHIN STRAP GUIDE

	HELMET SIZE	STABILIZERS INSTALLED	STABILIZERS INCLUDED	FIT KIT	CHIN STRAP STYLE	CHIN STRAP / CUP COLOR
75000	14	1.00	4.05	lasludad	Fusion Chin Street	Diask
<b>ZERO2</b> 19300	M	1.00	1.25	Included	Fusion Chin Strap	Black
	L	0.75	1.00	Included	Fusion Chin Strap	Black
	XL	0.75	0.625	Included	Fusion Chin Strap	Black
ZERO2 ELITE 19300E	М	1.00	1.25	Included	Fusion Elite Chin Str	rəp Bləck
19300E	L	0.75	1.00	Included	Fusion Elite Chin Str	rəp Black
	XL	0.75	0.625	Included	Fusion Elite Chin Str	rap Black
ZERO2 QB ELITE	М	1.00	1.25	Included	Fusion Elite Chin St	rəp Black
19304E	L	0.75	1.00	Included	Fusion Elite Chin Str	rəp Black
	XL	0.75	0.625	Included	Fusion Elite Chin Str	rəp Black
ZERO2 TRENCH 19302	L	0.75	1.00	Included	Fusion Chin Strap	Black
	XL	0.75	0.625	Included	Fusion Chin Strap	Black
ZERO2 TRENCH ELITE	L	0.75	1.00	Included	Fusion Elite Chin Str	rəp Black
19302E	XL	0.75	0.625	Included	Fusion Elite Chin Str	rəp Bləck
ZERO2 YOUTH	XS	1.25	1.50	Available	Soft Cup Chin Strap	Black
19309	S/M	1.00	1.25	Available	Soft Cup Chin Strap	Black
	L/XL	0.75	1.00	Available	Soft Cup Chin Strap	Black
ZER02 YOUTH ELITE	XS	1.25	1.50	Included	Fusion Elite Chin Str	rəp Black
19309E	S/M	1.00	1.25	Included	Fusion Elite Chin Str	rəp Black
	L/XL	0.75	1.00	Included	Fusion Elite Chin Str	rəp Black
	VARSITY		0.500"	0.625"	0.75" 1.00"	1.25" 1.50"
	STABILIZER PADS		<b>RED</b> 1937374	<b>ORANGE</b> 1930709	YELLOW         GREEN           1915051         1905657	BLUE WHITE 1905859 1906061



### **ZERO2** STABILIZER & CHIN STRAPS



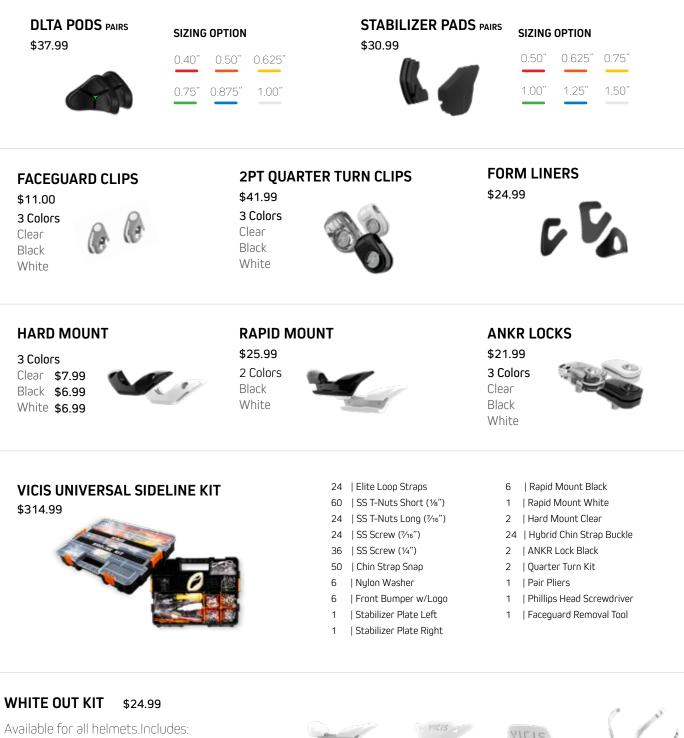



FUSION CHIN STRAP



SOFT CUP CHIN STRAP

### **ZERO2 PARTS & ACCESSORIES**







**FUSION ELITE CHIN STRAP** 

Black / White

\$36.99

White Front Bumper White Rapid Mount White Rear Bumper White Chin Strap & Cup

MOUNT

WHITE RAPID WHITE FRONT BUMPERS

WHITE REAR BUMPERS

WHITE CHIN STRAP



\$36.99



**FUSION CHIN STRAP** Black / White




SOFT CUP CHIN STRAP \$12.99 Black

## **schutt** BUILT FOR BATTLE

Far from the game, the lights, the fever, there is a company on a mission. Driven by a relentless dedication to the player. At Schutt Sports, we build gear for performance. We build gear for protection. We build gear for players. It takes decades of constant technological advancement in every helmet, in every shoulder pad, in every product. It takes people in the lab committed to pushing the limits of engineering. It takes an entire company committed to the Science of Domination.

// SCHUTT F7 2.0 PROFESSIONAL

schutt (1)







F72.0



# F7UR1 2.0

As footballs most customizeable helmet, the UR1 2.0 maximizes an athlete's fit for maximum performance. With computer pressure mapped pods, UR1 2.0 empowers athletes and equipment managers to skillfully adjust helmet pressure and fit to compensate for changes the athlete experiences, to environmental conditions.



### Vengeance **PRO LTD II**

Low-profile helmet shell and an inflatable SUREFIT air liner along the back and sides. Equipped with TPU Cushioning, which won't take a compression set, even after thousands of impacts. The liner on the helmet wraps itself around the player's head, evenly distributing the pressure and weight providing a comfortable fit.

# **VARSITY HELMETS**

The Schutt F7 2.0 utilizes the same iconic styling of the original F7, but with improved impact performance for maximum athlete protection and increased athlete comfort. The Schutt F7 2.0 recorded a top rating in the Virginia Tech Performance Helmet ratings.

## F72.0 HELMET TECHNOLOGY

#### The Next Evolution of the Game's Most Dynamic Helmet

The Schutt F7 2.0 incorporates a completely redesigned impact layer, an expanded Tektonic plate system for load distribution, and a completely re-engineered fit platform, all housed within the game's most dynamic outer shell. The result is the same iconic styling of the original F7, but with improved impact performance for maximum protection and increased athlete comfort.

### 01

#### RFLX-S

The Schutt F7 2.0 features the RFLX-S impact layer, which absorbs and deflects impact forces before they reach the athlete's head. It is further optimized to respond to impacts in unison with a rigid outer shell and Schutt's Tektonic Plate System.

#### 02

#### TEKTONIC PLATE LOAD-MANAGEMENT SYSTEM

The Schutt F7 2.0 now incorporates interior Tektonic plates which improve impact distribution across the entirety of the helmet. Building upon the exterior plates synonymous with the original F7 design, the expanded Tektonic plate load management system is a key component that contributes to the 2.0's improved impact performance.

#### 03

#### AIR ASSISTANCE

The F7 2.0 features a single inflation point to help athletes personalize their fit through the addition of air within the contoured air pocket. Now relocated to the rear bumper of the helmet, the fast-access inflation point is designed for ease of use by athletes, parents, and equipment managers alike.

#### 04

#### INCREASED ATHLETE COMFORT AND IMPROVED FIT FLEXIBILITY

The F7 2.0 introduces an all-new adaptive fit system that provides unrivaled flexibility and superior comfort. Newly designed impact-sensitive pods combine a comfort layer with a D30 rate-sensitive dampening layer. To improve the range of fit dynamics unique to each athlete, the helmet liner integrates an industry-first stacking pod system in five locations. This Tear-Away pod system makes for a quick-and-easy fit system using geometry interlock and Velcro<sup>®</sup>.



#### <mark>CLICK OR SCAN OR CODE</mark> FOR VIRGINIA TECH RATING

The F7 2.0 recieved a 5-Star Rating in the Virginia Tech helmet protocols. Scan QR Code for link to ratings.

#### CLICK OR SCAN OR CODE FOR F7 2.0 INTRO VIDEO

Learn more about the newly redesigned F7 2.0 and what makes it the game's most dynamic helmet.



SCHUTT F7 2.0 TECHNICAL CUTAV



#### VIRGINIA TECH TOP-RATED HELMET

The Schutt F7 2.0 recorded a top rating in the Virginia Tech Performance Helmet Ratings, with a five-star rating and an extremely high performing score of 1.35.

#### HELMET SIZE CHART

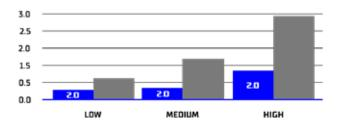
HELMET SIZE	HEAD SIZE	HEAD CIRCUMFERENCE	HSS PADS INCLUDED
Medium	6½ – 7	201⁄2 - 22"	3⁄4" - 1"
Large	7 - 7½	22 – 23½"	1/2" - 3/4"
X-Large	7½ – 8	23½ – 25"	1/2" - 3/4"

The graph compares this helmet's performance to the average 5 star-rated helmet at the 3 impact severities. Lower values for the score contribution indicate better performance. (Source: Virginia Tech)



#### NOT YOUR AVERAGE 5-STAR HELMET

Not all five-star helmets are created equally. The F7 2.0 tested signifigantly better in impact performance than the average five-star-rated helmet in the 2024 Virginia Tech Helmet Ratings.





F7 2.0 PRO Model Shown

#### VIRGINIA TECH. **HELMET RATING** $5 \star \star \star \star \star$

- TEKTONIC PLATE 1 LOAD MANAGEMENT SYSTEM
- RFLX-S IMPACT LAYER 2
- 3 HELMET STABILIZATION SYSTEM (HSS)
- 4 OPTI FIT MATRIX LINER SYSTEM

#### **ADDITIONAL FEATURES**

- Flexural Resistance Engineering
- Air Assitance
- Quarter Turn Hardware (Option)
- Fusion Chin Strap (Black)
- Multiple Size Jaw Pads Available

#### UPGRADE TO **ELITE VISOR**



#### UPGRADE TO **FUSION ELITE CHIN STRAP**



UPGRADE TO WHITE PARTS

schutt.



F7 2.0 COLLEGIATE

Standard F7 2.0, with Carbon Steel Faceguards and Traditional Hardware.



F7 2.0 PROFESSIONAL

An upgraded F7 2.0, with Titanium Faceguards Quarter Turns and Sports Star Chin Strap.

# F72.0





F7-EGOP-III-NB-VC Ti 243032CC CS 233032CC

F7-EGOP-II-DW-NB-VC Ti 243026CC CS 233025CC



F7-ROPO-NB-VC Ti 243019CC CS 233018CC

F7-ROPO-SW-NB-VC Ti 243020CC CS 233019CC



F7-ROPO-DW-NB-VC Ti 243023CC CS 233022CC

F7-ROPO-DW-NB-O-VC Ti 243024CC CS 233023CC

- All faceguards shown will accommodate eye shields / visors.
  Custom Paint See pages 70–78 available options
- **Ti** Titanium **CS** Carbon Steel | Titanium guards are up to 60% lighter than traditional carbon steel guards.

#### HELMET SIZE CHART

F7 2.0 PRO	F7 2.0 Collegiate	HELMET SIZE	HEAD SIZE	HEAD CIRCUMFERENCE	HSS PADS INCLUDED	
2090004CCC	209000400099	Medium	6½-7	20½ - 22"	3⁄4" - ]"	Available for all F7 helmets. Includes:
2090005000	20900050009	Large	7-7½	22 - 23½"	1/2" - 3/4"	White Front Bumper
2090006000	209000600099	X-Large	7½ - 8	23½ - 25"	1/2" - 3/4"	White Rear Bumper White Stabilizer
PRICING	PRO MSRP: <sup>\$</sup> E COLLEGIATE N		)9 <sup>99</sup>			White Chin Strap & Cup

- HELMET UPGRADES & ACCESSORIES
- See pages **87–90** for upgrades & accessories

schutt



F7-EGOP-II-NB-VC Ti 243022CC CS 233021CC



F7-RKOP-NB-VC Ti 243031CC CS 233031CC



F7-RJOP-DW-NB Ti 243013CC CS 233011CC



ONLINE

Visit schuttsports.com for additional information



F7-EGOP-NB-VC Ti 243021CC CS 233020CC



F7-ROPO-DW-PRO-NB-VC Ti 243029CC CS 233029CC

### F7 UR1 2.0 FOOTBALL'S MOST CUSTOMIZABLE HELMET



#### TEKTONIC PLATE LOAD MANAGEMENT SYSTEM

- TPU CUSHIONING 2
- 3 HELMET STABILIZATION SYSTEM (HSS)
- 4 OPTI FIT MATRIX LINER SYSTEM

#### **ADDITIONAL FEATURES**

- Flexural Resistance Engineering
- · Quarter Turn Hardware
- Mechanically Attached TPU
- SportsStar Chin Strap (Black)
- Multiple Size Jaw Pads Available
- Titanium Faceguards

#### **UPGRADE TO ELITE VISOR**



#### UPGRADE TO **FUSION ELITE CHIN STRAP**



UPGRADE TO WHITE PARTS

o schutt.





# F7 UR1 2.0



F7-EGOP-III-NB-VC Ti 243032CC CS 233032CC



F7-EGOP-II-DW-NB-VC

Ti 243026CC CS 233025CC

F7-ROPO-NB-VC Ti 243019CC CS 233018CC

F7-ROPO-SW-NB-VC Ti 243020CC CS 233019CC





F7-ROPO-DW-NB-VC Ti 243023CC CS 233022CC F7-ROPO-DW-NB-O-VC Ti 243024CC CS 233023CC

- All faceguards shown will accommodate eye shields / visors.
  Custom Paint See pages 70–78 available options
- **Ti** Titanium **CS** Carbon Steel | Titanium guards are up to 60% lighter than traditional carbon steel guards.

#### HELMET SIZE CHART

F7 UR1 2.0	HELMET SIZE	HEAD Size	HEAD Circumference	HSS PADS Included
208300	Custom	Custom	Custom	3⁄4" - 1"
20930040CC	Medium	6½-7	20½ - 22"	3⁄4" - 1"
20930050CC	Large	7-7½	22 - 23½"	1/2" - 3/4"
20930060CC	X-Large	7½ - 8	23½ - 25"	1/2" - 3/4"

PRICING MSRP: \$129999

- HELMET UPGRADES & ACCESSORIES

   See pages 87–90 for upgrades & accessories

schutt



F7-EGOP-II-NB-VC Ti 243022CC CS 233021CC



F7-RKOP-NB-VC Ti 243031CC CS 233031CC



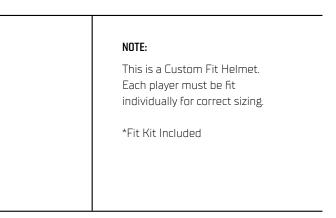
F7-RJOP-DW-NB Ti 243013CC CS 233011CC

F7-EGOP-NB-VC

Ti 243021CC CS 233020CC

F7-ROPO-DW-PRO-NB-VC

Ti 243029CC CS 233029CC





ONLINE Visit **schuttsports.com** for additional information

## **VENGEANCE PRO** LTD II

UPGRADE TO **TITANIUM FACEGUARDS** 



UPGRADE TO WHITE PARTS

• schutt.•

UPGRADE TO **QUARTER TURN** 

\* Helmet ships with a black loop strap front bumper.





V-ROPO-TRAD-NB Ti 764017CC CS 753017CC

V-EGOP-TRAD-NB Ti 764012CC CS 753012CC





V-RJOP-DW-TRAD-NB Ti 764016CC CS 753016CC V-ROPO-SW-TRAD-NB Ti 764013CC CS 753013CC

- TPU CUSHIONING 1
- SUREFIT LATERAL AIR LINER 2
- 3 HELMET STABILIZATION SYSTEM (HSS)
- FLEXURAL RESISTANCE ENGINEERING 4

#### **ADDITIONAL FEATURES**

- Molded EVA Front Pad
- Mechanically Attached TPU
- Hard-Mount Nose Bumper
- Fusion Chin Strap (Black)
- Multiple Size Jaw Pads Available



- **Ti** Titanium **CS** Carbon Steel | Titanium guards are up to 60% lighter than traditional carbon steel guards.

#### HELMET SIZE CHART

VENGEANCE PRO LTD II	HELMET SIZE	HEAD Size	HEAD Circumference	JAW PADS Included
2044013CCC	Small	6 - 6½	19 - 20½"	3/4"
2044014CCC	Medium	6½-7	20½ - 22"	3/4"
2044015CCC	Large	7-7½	22 - 23½"	3/4"
2044016CCC	X-Large	7½ - 8	23½ - 25"	⅓"
2044017CCC	2X-Large	7% - 8¼	25"+	1/2"

PRICING MSRP: \$32999

- HELMET UPGRADES & ACCESSORIES

   See pages 87–90 for upgrades & accessories

schutt





**Ti** 764014CC **CS** 753014CC



V-ROPO-DW-TRAD-NB Ti 764015CC CS 753015CC

All faceguards shown will accommodate eye shields / visors.
Custom Paint See pages 70–78 available options

WHITE OUT KIT OPTION Available for all Vengeance helmets. Includes:
White Front Bumper White Rear Bumper White Stabilizer White Chin Strap & Cup



ONLINE Visit schuttsports.com for additional information

### VARSITY HELMET **FEATURES** & TECH



FEATURE	F7 UR1 2.0	F7 2.0	VENGEANCE PRO LTD II
MSRP (\$)	1299	659/509	329
Catalog Pages	55	53	57
Custom Fit	$\checkmark$		
Tektonic Plate Technology	$\checkmark$	$\checkmark$	
Internal Tektonic Plates	$\checkmark$	$\checkmark$	
RFLX-S Impact Layer	$\checkmark$	$\checkmark$	
Flexural Resistance Engineering	$\checkmark$	$\checkmark$	$\checkmark$
Temporal Wing Design	$\checkmark$	$\checkmark$	
Helmet Stabilization System (HSS)	$\checkmark$	$\checkmark$	$\checkmark$
D30 Infused Adaptive Fit System		$\checkmark$	
Air Liner	√	$\checkmark$	$\checkmark$
TPU Cushioning			$\checkmark$
Mechanically Attached TPU			$\checkmark$
Loop Strap Nose Bumper	$\checkmark$	$\checkmark$	$\checkmark$
Quarter Turn Release / Hardware	$\checkmark$	PRO	UPGRADE
Titanium Faceguard	$\checkmark$	PRO	UPGRADE
Molded Front EVA Pad			$\checkmark$
Interchangeable Crown Liner			$\checkmark$
Fusion Chin Strap		$\checkmark$	$\checkmark$
Fusion Elite Chin Strap	$\checkmark$	PRO	UPGRADE
Sports Star Chin Strap	$\checkmark$		

### VARSITY HELMET FEATURES & FITTING GUIDE





Measure the player's head as shown, 1" above the eyebrows around the widest part of the head, using the chart on helmet pages for size guideline.

Lubricate the pump needle generously and insert needle as shown. Do not force the needle into the port; doing so may puncture the liner's opposite wall.





Helmet's front edge and nose bumper should be approximately 1" above the player's eyebrows.

Attach chin strap to the helmet underneath the faceguard, never above it. Tighten chin strap to be snug and centered on the chin.





Measure the player's head as shown, 1" above the eyebrows around the widest part of the head, using the chart on helmet pages for size guideline.

Attach chin strap to the helmet underneath the faceguard, never above it. Tighten chin strap to be snug and centered on the chin.

 HELMET UPGRADES & ACCESSORIES

 See pages 87–90 for upgrades & accessories





Begin with bottom inflation port on back of helmet. Perform 1-3 pumps. Helmet should be snug against player's head but not overly tight. Excess air is released with valve.



When finished, repeat for top inflation port. Proper inflation will usually require 0-2 pumps, but that may vary.

STEP

Jaw pads should be snug against the player's face, flush with his jaw, without pushing too forcefully into his cheeks.



The helmet should fit snugly, without being too tight. There should be no independent movement of the helmet.



Jaw pads should be snug against the player's face, flush with his jaw, without pushing too forcefully into his cheeks.




The helmet should fit snugly, without being too tight. There should be no independent movement of the helmet.



#### ONLINE

Visit schuttsports.com for additional information









Earning a **5-Star safety rating in the Virginia Tech** Youth Helmet Ratings, the Schutt Youth F7 LX1 helmet replicates the same iconic styling and top-level protection of the original F7 at the youth level.




## SCHUTT **YOUTH HELMETS**

### F7LX1

### VENGEANCE A11 2.0

The Schutt Youth Vengeance A11 2.0 earned a **5-Star** safety rating in the Virginia Tech Helmet Ratings and is equipped with TPU cushioning – football's most advanced impact absorption system.



#### VIRGINIA TECH. **HELMET RATING** 5 \*\*\*\*\*

TEKTONIC PLATE TECHNOLOGY 1

2 TPU CUSHIONING

- 3 HELMET STABILIZATION SYSTEM (HSS)
- 4 FLEXURAL RESISTANCE ENGINEERING

#### **ADDITIONAL FEATURES**

- Traditional Side Loop Straps
- · Loop Strap Nose Bumper
- SUREFIT Inflatable Lateral and Crown Liners
- · Carbon Steel Faceguards
- Flexural Resistance Engineering
- Soft Cup Chin Strap (Black)
- Multiple Size Jaw Pads Available
- Titanium Faceguards Available

UPGRADE TO **ELITE VISOR** 



UPGRADE TO WHITE PARTS

• schutt. •

UPGRADE TO **FUSION CHIN STRAP** 





F7LX1 YOUTH



F7-EGOP-III-NB-VC Ti 243032CC CS 233032CC

F7-EGOP-II-DW-NB-VC Ti 243026CC CS 233025CC



F7-ROPO-NB-VC Ti 243019CC CS 233018CC

F7-ROPO-SW-NB-VC Ti 243020CC CS 233019CC





F7-ROPO-DW-NB-VC Ti 243023CC CS 233022CC

F7-ROPO-DW-NB-O-VC Ti 243024CC CS 233023CC

- All faceguards shown will accommodate eye shields / visors.
  Custom Paint See pages 70–78 available options
- **Ti** Titanium **CS** Carbon Steel | Titanium guards are up to 60% lighter than traditional carbon steel guards.

#### HELMET SIZE CHART

F7 LX1 Youth	HELMET SIZE	HEAD SIZE	HEAD Circumference	JAW PADS Included
2087003CCC	Small	6 - 6½	19 - 20½"	1¼"
2087004CCC	Medium	6½-7	20½ - 22"	1¼"
2087005CCC	Large	7-7½	22 - 23½"	1¼"
2087006CCC	X-Large	7½ - 8	23½ - 25"	1¼"

PRICING MSRP: \$35499

- HELMET UPGRADES & ACCESSORIES

   See pages 87–90 for upgrades & accessories

schutt



F7-EGOP-II-NB-VC Ti 243022CC CS 233021CC



F7-RKOP-NB-VC Ti 243031CC CS 233031CC



F7-RJOP-DW-NB Ti 243013CC CS 233011CC

F7-EGOP-NB-VC

Ti 243021CC CS 233020CC

F7-ROPO-DW-PRO-NB-VC

Ti 243029CC CS 233029CC





ONLINE Visit schuttsports.com for additional information





#### UPGRADE TO **TITANIUM FACEGUARDS**



UPGRADE TO **FUSION CHIN STRAP** 

#### VIRGINIA TECH. **HELMET RATING** 5 \*\*\*\*\*

- **TPU FRONT LINER / CUSHION** 1
- 2 NEW COLOR / DESIGN TPU CUSHIONING

**VENGEANCE All 2.0** 

- HELMET STABILIZATION SYSTEM (HSS) 3
- 4 FLEXURAL RESISTANCE ENGINEERING

#### **ADDITIONAL FEATURES**

- Youth Vengeance Faceguards
- SUREFIT TPU Front Pad

YOUTH

- Mechanically Attached TPU
- · Loop Strap Nose Bumper
- Soft Cup Chin Strap (Black)
- Multiple Size Jaw Pads Available



# VENGEANCE All 2.0





V-ROPO-TRAD-NB Ti 764017CC CS 753017CC

V-EGOP-TRAD-NB Ti 764012CC CS 753012CC

All faceguards shown will accommodate eye shields / visors.

#### HELMET SIZE CHART

VENGEANCE A11 2.0	HELMET SIZE	HEAD Size	HEAD Circumference	JAW PADS Included
2058001CCC	2X-Small	6 - 6¼	19 - 19¾"	]"
2058002000	X-Small	6¼ - 6½	19¾ - 20½"	1"
2058003CCC	Small	6½ - 6¾	20½ - 21¼"	1"
2058004CCC	Medium	6¾ - 7	21¼ - 22"	3/4"
2058005CCC	Large	7 - 7¼	22 - 22¾"	3/4"
2058006CCC	X-Large	7¼ - 7½	22¾ - 23½"	3/4"

PRICING MSRP: \$18499

- HELMET UPGRADES & ACCESSORIES

   See pages 87–90 for upgrades & accessories

schutt





Ti 764015CC CS 753015CC

**Custom Paint** See pages 70–78 available options



ONLINE

Visit schuttsports.com for additional information

#### YOUTH HELMET FEATURES & FITTING GUIDE

### YOUTH HELMET **FEATURES** & TECH



FEATURE	F7 LX1	VENGEANCE A11 2.0
MSRP (\$)	354	184
Catalog Pages	63	65
VA Tech 5 Star Rating	$\checkmark$	$\checkmark$
Tektonic Plate Technology	$\checkmark$	
Flexural Resistance Engineering	$\checkmark$	$\checkmark$
Temporal Wing Design	$\checkmark$	
SUREFIT Air Liner	$\checkmark$	
Loop Strap Nose Bumper	$\checkmark$	$\checkmark$
Mechanically Attached TPU	$\checkmark$	$\checkmark$
Titanium Faceguard	UPGRADE	UPGRADE
Helmet Stabilization System (HSS)	$\checkmark$	$\checkmark$
Non-Inflatable Liner		$\checkmark$
Fusion Chin Strap	UPGRADE	UPGRADE
Soft Cup Chin Strap	$\checkmark$	~





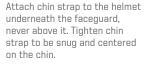
Measure the player's head as shown, 1" above the eyebrows around the widest part of the head, using the chart on helmet pages for size guideline.

Lubricate the pump needle generously and insert needle as shown. Do not force the needle into the port; doing so may puncture the liner's opposite wall.





Helmet's front edge and nose bumper should be approximately 1" above the player's eyebrows.







Measure the player's head as shown, 1" above the eyebrows around the widest part of the head, using the chart on helmet pages for size guideline.

Attach chin strap to the helmet underneath the faceguard, never above it. Tighten chin strap to be snug and centered on the chin.

 HELMET UPGRADES & ACCESSORIES

 See pages 87–90 for upgrades & accessories



Begin with bottom inflation port on back of helmet. Perform 1-3 pumps. Helmet should be snug against player's head but not overly tight. Excess air is released with valve.



When finished, repeat for top inflation port. Proper inflation will usually require 0-2 pumps, but that may vary.



Jaw pads should be snug against the player's face, flush with his jaw, without pushing too forcefully should be no independent moveinto his cheeks.



The helmet should fit snugly, without being too tight. There ment of the helmet.




Jaw pads should be snug against the player's face, flush with his jaw, without pushing too forcefully into his cheeks.



The helmet should fit snugly, without being too tight. There should be no independent movement of the helmet.









All flat colors must be applied to painted helmets. Flat helmets cannot be created from molded helmets.


**CONTACT YOUR REP |** For more information, contact your Schutt Sales Rep

# **CUSTOM COLORS**









**CONTACT YOUR REP |** For more information, contact your Schutt Sales Rep

PURE GLOSS COLORS



Dark

Metallic

Green

SC

2740

Maroon

SC

2704

Pearl

White

SC

7276

5209

SC

Our paint house features thousands of colors, finishes, styles and special effects to choose from. The Custom Colors you see here are just a few samples of what we can offer you and your team. We can also match custom colors.

**CONTACT YOUR REP** | For more information, contact your Schutt Sales Rep

**CUSTOM COLORS** 

Kandy

Purple

SC

7244

Royal

Metallic 2736


SC

7426


TCU


Purple

# **CUSTOM COLORS**













Vegas Gold with Gold Flake



Black / Gold Flake Metallic



Extreme White Metallic



Black / Silver Flake Metallic



White Metallic with Blue Flake



Blue / Silver Flake Metallic



METAL FLAKE ACCENT

# CUSTOM PAINT STYLES

#### HOW TO CREATE YOUR CUSTOM HELMET

- Choose from one of these eight paint styles
- Choose your first color A
- Choose your second color
- (Optional) Choose your third color C
- Unless noted, any of the three colors can be a painted color.



HORN



HIGH PROFILE WING



#### FEATHERED WRAP

A and B must be painted







HALF AND HALF

A must be a molded color (Not painted)





C Schutt

WIDE STRIPE





LOW PROFILE WING



LOW PROFILE WEDGE



WEDGE C must be a decal stripe (not molded color or painted)



schutt



MATTE FINISH GAME DAY USE ONLY

# **FACEGUARD COLORS**





Matte Burnt Orange	M09	Matte Athletic Gold	M04	Matte Cardinal	M18	Matte Purple	M11	Matte Kelly Green	M07	True Royal Blue	M15
	F		F	0	F	0	F	0	F		-
F	F	É	F	F	F	F	F	F	F	É	F

Matte finish can be applied to any color faceguard. 1000+ available colors.

**CONTACT YOUR REP |** For more information, contact your Schutt Sales Rep

# **FACEGUARD COLORS**









Custom paint colors can be applied to any color faceguard. 1000+ available colors.

**CONTACT YOUR REP |** For more information, contact your Schutt Sales Rep





SPECIAL COLORS

# GAME DAY USE ONLY



#### Metallic Silver Dark 014 042 Green Diamond Diamond

Our custom color finishes add a sleek and dramatic touch of color to your customized helmet. Extended use, however, will quickly diminish the appearance of this paint style. We recommend Game Day Use Only faceguards paint style be reserved for game day use only and not be used for day-to-day practice.

Aqua Tech patterns can be applied to any of our faceguards. The patterns shown are just samples of what you can choose from. For the full Aqua Tech library, please see page 69-70

**CONTACT YOUR REP |** For more information, contact your Schutt Sales Rep

# **FACEGUARD COLORS**











GAME DAY USE ONLY





#### **SCHUTT FACEGUARD GUIDE**





F7-EGOP-III-NB-VC Ti 243032CC CS 233032CC (DB, WR, RB, LB, DE, TE)

F7-EGOP-II-DW-NB-VC Ti 243026CC CS 233025CC (DB, WR, RB, LB, DE, TE)



F7-ROPO-NB-VC Ti 243019CC CS 233018CC (WR, QB, RB, DB)

F7-ROPO-SW-NB-VC Ti 243020CC CS 233019CC (WR, QB, DB, K, P)





F7-ROPO-DW-PRO-NB-VC Ti 243029CC CS 233029CC (OL, DL, DE, LB)

F7-RKOP-NB-VC Ti 243031CC CS 233031CC (K/P)

schutt



F7-EGOP-II-NB-VC Ti 243022CC CS 233021CC (DB, WR, RB, LB, DE, TE)



F7-EGOP-NB-VC Ti 243021CC CS 233020CC (DB, WR, RB, LB, DE, TE)



F7-ROPO-DW-NB-VC Ti 243023CC CS 233022CC (LB, DE, OL, DL, TE, RB)



F7-ROPO-DW-NB-O-VC Ti 243024CC CS 233023CC (DE, DL, DB, RB, TE)



F7-RJOP-DW-NB Ti 243013CC CS 233011CC (OL, DL, DE, LB)


Ti Titanium | 60% Lighter than Carbon Steel

**S** Steel | Standard on the Schutt helmets

MSRP Titanium \$205.99 | Carbon Steel \$74.99

#### **SCHUTT STABILIZER & CHIN STRAP GUIDE**

	HELMET SIZE	HSS PAD INSTALLEI	) / INCLUDED	HSS PAD STYLE	FIT KIT	CHIN STYL	I STRAP E	CHIN STRAP / CUP COLOR
F7 UR1 2.0	М	3/4"	[1"]	Varsity 2.0	Included	SportStar	Chin Strap	Black
2093	L	1/2"	[3/4"]	Varsity 2.0	Included	SportStar	Chin Strap	Black
	XL	3/8"	[1/2"]	Varsity 2.0	Included	SportStar	Chin Strap	Black
F7 2.0 PROFESSIONAL	М	3/4"	[1"]	Varsity 2.0	Available	SportStar	Chin Strap	Black
2009	L	1/2"	[3/4"]	Varsity 2.0	Available	SportStar	Chin Strap	Black
	XL	3/8"	[1/2"]	Varsity 2.0	Available	SportStar	Chin Strap	Black
F7 2.0 COLLEGIATE	М	3/4"	[1"]	Varsity 2.0	Available	Fusion Chi	n Strap	Black
19304E	L	1/2"	[3/4"]	Varsity 2.0	Available	Fusion Chi	n Strap	Black
	XL	3/8"	[1/2"]	Varsity 2.0	Available	Fusion Chi	n Strap	Black
F7 VTD COLLEGIATE	М	3/4"	[1"]	Varsity 2.0	JAW PADS ONLY	Fusion Chi	n Strap	Black
2088 (99)	L/L+	1/2"	[3/4"]	Varsity 2.0	JAW PADS ONLY	Fusion Chi	n Strap	Black
	XL/XL+	3/8"	[1/2"]	Varsity 2.0	JAW PADS ONLY	Fusion Chi	n Strap	Black
VENGEANCE PRO LTD II	S/M/L	3/4"	[-]	Varsity 2.0	JAW PADS ONLY	Fusion Chi	n Strap	Black
204401	XL/XXL	1/2"	[-]	Varsity 2.0	JAW PADS ONLY	Fusion Chi	n Strap	Black
<b>F7 LX1</b>	S/M/L/X	_ 11/4"	[-]	Youth 2.0 LP	JAW PADS ONLY	Soft Cup (	hin Strap	Black
2087								
<b>VENGEANCE A11 2.0</b>	S/M/L	1"	[-]	Youth 2.0 LP	JAW PADS ONLY	Soft Cup C	hin Strap	Black
2058	XL/XXL	3/4"	[-]		JAW PADS ONLY	Soft Cup (	hin Strap	Black
				3/8"	1/2"	3/4"	1"	1 1/4"
		ry 2.0 HS: 2.0 LP HS:	S PADS	14-20434 144015290	 14-20435 144015390	14-20436 144015490	- 14-20437 144015590	14-20438



#### **SCHUTT** STABILIZERS & CHIN STRAPS





VARSITY 2.0 HSS STABILIZER PADS

YOUTH 2.0 LP HSS STABILIZER PADS



FUSION CHIN STRAP



SOFT CUP CHIN STRAP





# VICIS | **schutt** RECONDITIONING

#### GET STARTED WITH SCHUTT **RECONDITIONING & RECERTIFICATION**

As a NAERA member licensed by NOCSAE we meet and exceed industry standards. All helmets are tagged with RFID tracking labels to record important information and allow easy identification throughout the process. All interior parts and faceguards are removed allowing better inspection, cleaning and sanitizing. Internal parts are reinstalled in the same helmet and rejected parts are replaced with new OEM parts. Shells are inspected, cleaned, sanitized and prepped for finish. Paint or polish. New recertification, NOCSAE, warning, size and initial season labels installed.

- Simple and Transparent
- Credit for rejected helmets towards new purchases
- New vapor blasting process
- Faceguard recoating and certification
- Online Order Management
- Online Tracking
- All work performed 100% domestically in Salem, IL Online Reporting
- Simple Order Entry for Recon and New Equipment

- Automated Order Acknowledgements
- Access to Order History
- Inbound Tracking
- Outbound Tracking
- Real Time Status Updates throughout Process
- Inventory Reports
- Reconditioning History
- Parts Replacement Reports
- Standard & Premium **Options Available**

# **HELMET PARTS** & ACCESSORIES



#### **HSS JAW PADS** VARSITY \$2599 | YOUTH \$2099

• For use exclusively with the Schutt Helmet Stabilization System | HSS

VARSITY	YOUTH
HSS 2.0 STABILIZER PADS	HSS 2.0 LP STABILIZER PADS
BLACK	BLACK
14-20434	144015290
14-20435	144015390
14-20436	144015490
14-20437	144015590
14-20438	144015690

SIZE 3⁄8"

1⁄2"

3⁄4" 1"

1¼"



#### **INTER-LINK JAW PADS**

\$19<sup>99</sup> **BASES AND COVER (PAIRS)** SIZE **BLACK** 5⁄8" 144003890 1%" 144004190 7⁄8" 144003990 1%" 144004290 ]" 144004090

**HSS STABILIZER PAD KITS** 

Varsity 2.0 HSS Fit Kit

Youth 2.0LP HSS Fit Kit

Varsity Inter-Link

For all youth helmets

Youth Inter-Link 1

Youth Inter-Link 2

For all HSS compatible Schutt helmets

**INTER-LINK JAW PAD COVER KITS** 

For Vengeance Pro, DCT, VTD II, XP Pro VTD II

COVERS O	NLY (PAIRS)		
SIZE	BLACK		
5/8"	144005490	1%"	144005790
7/8"	144005590	1%"	144005890
1"	144005690		

#### VARSITY & YOUTH HELMET FIT KITS

\$123<sup>99</sup>

\$10299

\$61<sup>99</sup>

\$61<sup>99</sup>

\$61<sup>99</sup>

12850007





	JAW PADS INCLUDED (Black)
145017190	%"(1) ½"(1) ¾"(1) 1"(2) 1¼"(2)
145017290	¾"(-) ½"(1) ¾"(2) 1"(2) 1¼"(2)

#### JAW PADS INCLUDED (Black)

\* Inter-Link kits come with tape measure %"(2) 1"(2) 1%"(2) 1%"(-) ¼"(1)

12850009 <sup>7</sup>/<sub>8</sub>" (-) 1" (2) 1<sup>1</sup>/<sub>8</sub>" (-) 1<sup>3</sup>/<sub>8</sub>" (4) <sup>1</sup>/<sub>4</sub>" (1) 12850010 %"(1) 1"(-) 1½"(2) 1¾"(3) ¼"(1)

#### SCHUTT OPTICS ELITE VISOR

\$5499

15009909 OSFM

- Zero distortion with optimal clarity
- Injection molded with high-impact polycarbonate and structurally reinforced edge
- Withstands impacts without cracking or chipping
- Fits all Schutt and most brand name football helmets
- Includes decal accents for the tabs in eight team colors:

Black	Gold	Green	Navy Blue
Scarlet	Orange	Royal Blue	Maroon



#### **FUSION CHIN STRAP**

#### VARSITY STRAPPED MOUTH GUARD

Varsity 140250CC

- Strapped
- Premium dental grade material
- Trim for exact fit
- 30 second contoured fit
- Individually polybagged
- Up to \$1000 dental warranty
- Minimum order quantity: 100 per color









#### SOFT CUP CHIN STRAP \$12<sup>99</sup>

714195793882 Black / White

#### YOUTH STRAPPED MOUTH GUARD

Youth 140350CC

- Strapped
- · Premium dental grade material
- Trim for exact fit
- 30 second contoured fit
- Individually polybagged
- Up to \$1000 dental warranty
- Minimum order quantity: 100 per color








Scarlet





# for VARSITY & YOUTH 8550

SIDELINE KIT



#### **QUARTER TURN HARDWARE**

15009607 | 2 sets of QT, 2 Loop Straps

15009605 | 4 sets of QT, 4 Loop Straps, 1 QT Nose Bumper

15009405 | 24 sets of Loop Straps, 6 white QT Nose Bumpers

15009400091 | Set of 12 Hardware Pack QT with washers

#### **HELMET PUMP**

- Hand operated pump with air
- release valve
- Includes one needle

 7799000090
 Pump

 7799000088
 Pump | Retail packaged

 7790000091
 Needles Only | 12 pack



- 24 | Elite Loop Straps
- 36 | Hybrid Chin Strap Buckle
- 100 | Chin Strap Snap
- 100 | SS T-Nuts Short (¼")
- 100 | SS T-Nuts Medium (%")
- 100 | SS Faceguard Screw
- 1 | Quarter Turn Kit
  - | Elastic Strap 1½"
- 4 | 1" T-Hooks
- 4 | 1½" T-Hooks
- 4 | 1½" Key Hole Slides

- 6 | Shoulder Pad Laces
- 6 | Barrel Lace Locks
- 1 | Cloth Helmet Measuring Tape
- 1 | Bottle of Glycerin
- 1 | T-Nut Wrench
- 1 | Air Inflator Pump
- 1 | Pair Pliers
- 1 | Phillips Head Screwdriver
- 1 | Faceguard Removal Tool



#### FACEGUARD REMOVAL TOOL

- 19960200 | For All Levels of Play
- Easily cuts loop straps and faceguard retainers



#### **T-NUT WRENCH**

19960100


- Prevents T-Nut from moving during helmet maintenance
- One side is flat, other side is rounded



#### GLYCERIN

7791000190

• Recommended sanitary lubricant for inflator needles







- Split-back arch contours to player shape and creates ultimate flexibility
- Tapered V-shape to improve fit and function
- · Rear neck relief
- Ultra-Move technology for improved range of motion.

# XV // AP

- Tactical Full arch protection for All-Purpose impact players
- $\cdot$  Tapered V-shape to enhance the fit, create the look and integrate well with jersey.



# T-FLEX YOUTH

- Sleeker arch design to enhance range of motion
- Increased chest width for larger players
- · Wider neck opening/relief allowing for better pre-snap head positioning and making line calls

# SCHUTT SHOULDER PADS

**XV & FLEX SERIES** 

Redesigned XV Series: Both arches and cushions redesigned to provide a more modern fit, extended range of motion, and enhanced protection level.



- · Sleeker arch design to enhance range of motion Increased chest width for larger players · Wider neck opening/relief allowing for better pre-snap head positioning and making line calls

# XV // SKILL



# XV // LINE

- Sleeker arch design to enhance range of motion
- Increased chest width for larger players
- Wider neck opening/relief allowing for better pre-snap
- head positioning and making line calls



# Y-FLEX YOUTH





# **XV SERIES**

Redesigned XV Series: Both arches and cushions redesigned to provide a more modern fit, extended range of motion, and enhanced protection level.

#### **KEY SERIES FEATURES:**


- impact load
- move freely with player
- protection
- improved player fit
- $\cdot\,$  Rear neck relief allowing head to be in better pre-snap position
- · 3 Arch options Skill | All Purpose | Line
- · 3 Cushion options Flux | Hybrid | Air
- $\cdot\,$  Removable axillary pads
- Standard with swivel belts and buckles
- Standard with belt protector sleeves
- Standard black cushion with gray trim

 $\cdot\,$  Improved thicker & stiffer high quality arch material helps distribute

 $\cdot$  Ultra-Move | Independent arch system allows the left/right arches to


 $\cdot$  Perforated arches allow for more breathability thru flux cushion system  $\cdot$  Revised arch shapes built for the perfect blend of player movement and

 $\cdot$  New low-profile epaulette/cap system for more modern look and



## **XV** SERIES





#### HYBRID



#### AIR



#### **3** CUSHION OPTIONS

#### FLUX

- New ¾" Closed Cell Impact Structure That Breathes
- Heat Management Design
- Quick Dry Construction
- Lighter Weight
- Improved Air Flow
- · 4 Piece Removable Air Management Channels For
- Customized Fit

- New ¾" Closed Cell Impact Structure That Breathes
- Front & Back Panels Only
- · ¾" Air Management Rate Sensitive Cushioning
- System In Critical Shoulder Area
- Tactical Feel
- Quick Dry Construction
- Improved Air Flow
- · 4 Piece Removable Air Management Channels For
- Customized Fit

- · ¾" Air Management Traditional Foam Cushioning
- Throughout
- Rate Sensitive Impact System
- Quick Dry Construction
- · 4 Piece Removable Air Management Channels For
- Customized Fit
- Replaces The Airmaxx

















#### SHOULDER PAD SCIENCE THAT DOMINATES

- $\cdot$  Split Back Arch Contours to player shape and crea
- $\cdot\,$  Tapered V Shape to improve fit and function
- Ultra-Move Arch Technology for improved range
- $\cdot$  1" Swivel Belts for increased comfort and range o
- $\cdot\,$  Rear neck relief for better pre snap head position



XV SKILL BACK VIEW

#### SIZING

eates ultimate flexibility	S	16"–17"
of motion	м	17"–18"
of motion. of motion	L	18"–19"
ning.	XL	19"–20"







**CUSHION OPTIONS** 

Visit **schuttsports.com** for additional information





# XV // AP ALL PURPOSE Ideal for TE/RB/DE/LB/S

XV // LINE OL/DL

Ideal for OL/DL



XV AP BACK VIEW



#### **MULTI-LAYER PROTECTION, SLEEK FIT**

- Tactical Full Arch Protection for All Purpose impact players
- $\cdot$  Tapered V Shape to enhance the fit, create the look and integrate well with jersey.
- · Ultra-Move Arch Technology for improved range of motion.
- $\cdot$  1" Swivel Belts for improved comfort and range of motion.
- Rear neck relief for better pre snap head positioning.









XV LINE BACK VIEW

#### SUPERIOR IMPACT ABSORPTION & DURABILITY

- · Sleeker Arch design to enhance range of motion
- Increased Chest Width for larger players
- · Wider Neck Opening/relief allowing for better pre snap head positioning and making line calls
- Ultra-Move Arch Technology for improved range of motion.
- 1.5" Swivel Belts for increased comfort and fit.
- Rear neck relief for better pre snap head positioning.

# SHOULDER PAD ACCESSORIES See pages 104 for upgrades & accessories

SHOULDER PAD ACCESSORIES
 See pages 104 for upgrades & accessories

99



SIZING

L

18"–19"


**XL** 19"-20"

**XXL** 20"-21"

XXXL 21" and Up



ONLINE Visit **schuttsports.com** for additional information



# JR HIGH | YOUTH SHOULDER PADS



**M** 13"-14"

SIZING

**XS** 11"-12"

**XXS** 10"-11" **S** 12"-13"

Y-FLEX BACK VIEW

L 14"-15"

**XL** 15"-16"

T-FLEX BACK VIEW

**XL** 17"–18"



SHOULDER PAD ACCESSORIES See pages 104 for upgrades & accessories

**M** 15"–16"

L 16"-17"

T-FLEX FRONT VIEW

SIZING

**XS** 13"-14"

**S** 14"-15"





- Lightweight, extended length cushion
- Breathable universal pad for all positions.
- New lower profile epaulette/cap system for better fit and jersey integration
- $\cdot$  Elastic straps and lace arch connection allows for quick fit on all player sizes
- $\cdot \,$  Dual density cushion to absorb low and high velocity impacts.

IDEAL FOR: All Positions: Youth





Blend of the previous T-Flex and Mid-Flex ups the performance while keeping a streamlined look and fit.

801205XX \$12999

**T-FLEX** 

- Breathable arch and cushion integration helps with player heat
- New lower profile epaulette/cap system for better fit and jersey integration
- Dual density cushion to absorb low and high velocity impacts.

IDEAL FOR: All Positions: Jr. High / Youth





# **SHOULDER PAD ACCESSORIES**

#### **XV VARSITY BACK PLATE**

<sup>\$</sup>39<sup>99</sup> Gray / Black 79960500





Dimensions 10 (in) x 5.5 (in)

- Coated belt connection
- Multi height adjustment
- Breathable cushion system
- Seamless integration
- Flux cushioning
- Antimicrobial treatment

Raised Corrugation

included

Attachment hardware

• Team / Custom Decal Area

#### **XV VARSITY RIB PROTECTOR**

\$7499

- Coated belt connection
- Multi height adjustment
- Breathable cushion system
- Seamless integration
- Attachment hardware included
- Hybrid cushioning (Flux / Air)
- Raised back plate corrugation
- Antimicrobial treatment
- Team / Custom Decal Area

#### **FLEX YOUTH RIB PROTECTOR**

\$59<sup>99</sup>

- Coated belt connection
- Multi height adjustment
- Breathable cushion system
- Seamless integration
- Dual density cushion
- Attachment hardware included
- Antimicrobial treatment
- Team / Custom Decal Area

#### FLEX YOUTH BACK PLATE

\$29<sup>99</sup> Black 79940000







Dimensions 9 (in) x 4.5 (in)

- Coated belt connection
- Multi height adjustment
- Breathable cushion system
- Seamless integration
- Dual density cushion
- Attachment hardware included
- Antimicrobial treatment
- Team / Custom Decal Area



#### **GRAY / BLACK RIB PROTECTOR**

ITEM #	SIZE	WAIST SIZE	HEIGHT
850803400	Small (S / M)	31.5 (in)	4 (in)
850805600	Large (L / XL)	33.5 (in)	4 (in)



#### BLACK RIB PROTECTOR

ITEM #	SIZE	WAIST SIZE	HEIGHT
810803400	Small (S / M)	24.5 (in)	3.5 (in)
810805600	Large (L / XL)	29.5 (in)	3.5 (in)

# SHOULDER PAD FEATURES & TECH

	r	— VARSITY —	ı	YOU	ЛТН ———— НТЦ
FEATURES	XV FLUX	XV HYBRID	XV AiR	Y FLEX	T FLEX
MSRP (\$)	259	299	349	89	129
Catalog Page	96	96	96	102	102
Heat/Moisture Management	$\checkmark$	$\checkmark$	$\checkmark$	$\checkmark$	$\checkmark$
Low Profile Flat Pad Design	$\checkmark$	$\checkmark$	$\checkmark$	$\checkmark$	$\checkmark$
Improved Arch Rigidity	$\checkmark$	$\checkmark$	$\checkmark$		
Poly Coated Dura Belts	$\checkmark$	$\checkmark$	$\checkmark$		$\checkmark$
Swivel Belt System	$\checkmark$	$\checkmark$	$\checkmark$		
Ultra Move Arch Design	$\checkmark$	$\checkmark$	$\checkmark$		
Belt Friction Protector	$\checkmark$	$\checkmark$	$\checkmark$		
Adjustable Elastic Belts				$\checkmark$	
4 Pc. Adjustable Channels	$\checkmark$	$\checkmark$	$\checkmark$		
Dual Density Cushion	$\checkmark$	$\checkmark$		$\checkmark$	$\checkmark$
Extended Body Cushion				$\checkmark$	
Riveted Cushion	$\checkmark$	$\checkmark$	$\checkmark$	$\checkmark$	$\checkmark$
Removable Axillary Pads	$\checkmark$	$\checkmark$	$\checkmark$		
Tactical Arch Design	$\checkmark$	$\checkmark$			
Rear Neck/Stance Relief	$\checkmark$	$\checkmark$	$\checkmark$		
Stainless Steel Hardware	$\checkmark$	$\checkmark$	$\checkmark$		
Flux Cushiong System	$\checkmark$				
Hybrid Cushioning System		$\checkmark$			
Air Management Cushion System			$\checkmark$		
Redundant Shoulder Padding	$\checkmark$	$\checkmark$	$\checkmark$		
Skill Arch Option	$\checkmark$	$\checkmark$	$\checkmark$		
All Purpose Arch Option	$\checkmark$	$\checkmark$	$\checkmark$	√	✓
Lineman Arch Option	$\checkmark$	$\checkmark$	$\checkmark$		
4 Pc. Adjustable ChannelsDual Density CushionExtended Body CushionExtended Body CushionRiveted CushionRemovable Axillary PadsTactical Arch DesignRear Neck/Stance ReliefStainless Steel HardwareFlux Cushiong SystemHybrid Cushioning SystemAir Management Cushion SystemRedundant Shoulder PaddingSkill Arch OptionAll Purpose Arch Option					

#### SHOULDER PAD FITTING GUIDE



Identify the player's position and

choose the appropriate Schutt

STEP 2

IDENTIFY

shoulder pad model.

**MEASURE SHOULDERS** Measure the width of the shoulder span, from the right to left tips of the humerus, using a cloth measuring tape.





SECURE STRAPS

Buckle the belts then connect any straps that the shoulder pad uses. Ensure a good, tight fit in the chest and back areas.

Ensure the shoulder pads are providing proper front coverage by confirming the pads cover the sternum, as well as the front upper shoulders.

SHOULDER PAD ACCESSORIES See pages 104 for upgrades & accessories





**MEASURE CHEST** 

Using the cloth measuring tape, wrap around the player's torso to measure the player's chest circumference.



#### PUT ON PADS

Determine the proper size of shoulder pad (from the measurements) and place them onto the player's shoulders.



**ENSURE FIT | FRONT** 

Check the collar and neck area to ensure there is no pinching and the fit is not too tight.




#### ENSURE FIT BACK

For proper coverage in the back, confirm the pads are covering the scapula and rhomboid areas. The player should have maximum range of arm motion.



ONLINE Visit schuttsports.com for additional information



# SCHUTT APPAREL

#### ADVANCED PROTECTION AND PERFORMANCE

- 80/20 Polyester and Spandex fabric that's moisture wicking to maintain compression and enhance cooling effect
- Breathable mesh fabric panels
- Anti-microbial treatment system which acts to resist the development of bacterial odor
- · Advanced cushioning technology and anatomical design

#### PROTECH ALL-IN-ONE GIRDLE

VARSITY \$5499 | YOUTH \$4999

- Integrated thigh, hip and tailbone pads
- Pocket for athletic cup (cup not included)

#### VARSITY SIZING

VHITE	SIZE	WAIST SIZE
3457430201	Small	28 - 30"
3457440201	Medium	32 - 34"
3457450201	Large	36 - 38"
3457460201	X-Large	40 - 42"
3457470201	2X-Large	44 - 46"
3457480201	3X-Large	48 - 50"

#### YOUTH SIZING

WHITE	SIZE	WAIST SIZE
8457320201	X-Small	18 - 20'
8457330201	Small	22 - 24'
8457340201	Medium	26 - 28 <sup>°</sup>
8457350201	Large	30 - 32
		30 -

#### THREE VIEW WRIST COACH WITH TAB ୩୦%

- Available in varsity and youth sizes
- Holds three plans
- With pull tab for easy use
- Templates available at schuttsports.com/pages/template

#### Varsity 14603006

- 3" x 5" game plan opening
- 6½" long band

#### Youth 14703006

- 2½" x 3½" game plan opening
- 5" long band







# **PROTECTIVE PADS**

# **FOOTBALL ACCESSORIES**

LARGE TEAM EQUIPMENT BAG

• New handles make it easier to carry and use • Oversized, single comparment holds a ton of gear

• Heavy-duty polyester body and straps

LIGHTWEIGHT SLOTTED PAD SET \$20<sup>99</sup> Latex free



COLOR YOUTH 13621102 (Y7PSL) White

#### VINYL-DIPPED THIGH PADS (CONTAINS LATEX)



REINFORCED UNIVERSAL MSRP \$1799 COLOR WHITE Sold in pairs YOUTH 13230102 (DTP-Y)



**ULTRA THIN** MSRP \$1899 COLOR WHITE Sold in pairs VARSITY 13203302

#### LIGHTWEIGHT HIP PADS

#### **PREMIUM SLOTTED 3-PC SET**

\$15<sup>99</sup> Sold in sets YOUTH / VARSITY COLOR White 13061202 (Y3PP) 13061102 (V3PP) White



#### SKILL POSITION



\$g99 Sold in pairs VARSITY COLOR 13440402 (DKP-SK) White

#### **HELMET & SHOE BAG**

\$14<sup>99</sup>

\$4999

• 35" x 16" x 16"

1284750606

- Drawstring closure
- Vented mesh panels promote air circulation and drying capabilities

12845106

SEB-HB

#### LIGHTWEIGHT KNEE PADS



LIGHTWEIGHT (YOUTH) \$799 COLOR WHITE Sold in pairs YOUTH 13401402 (YKP)



**VENTILATED SKILL POSITION** \$10<sup>99</sup> COLOR WHITE Sold in pairs VARSITY 13402302 (VKP-SK)



SKILL POSITION \$10<sup>99</sup> COLOR WHITE Sold in pairs VARSITY 13402402

#### **STANDING ROLLER EQUIPMENT BAG**

\$123<sup>99</sup>

- · Monster wheel package provides maximum stability
- Reinforced body with standing kit built-in
- Fully reinforced bottom with rails and scuff plate
- Extendable handle for easy rolling
- 34" x 161/2" x 16"

12843606

SEB-WEB













