

# A New **Era** in Polyurethane Chemistry

Era

# FOAMS



### Introduction

**Era Polymers** is an Australian owned and operated Polyurethane Systems House. The company was founded in April 1986, in a home office, by George and Tina Papamanuel. Since those humble beginnings the company has grown to become the largest Polyurethane Systems House in Australia and South Asia.

Operated by Industrial Chemists, **Era Polymers** has built an enviable reputation for outstanding product quality customer and technical service. **Era Polymers** currently exports products and provides technical service to over 75 countries worldwide.

**Era Polymers** is headquartered in Sydney, Australia as is **Era Polymers'** R&D Centre which supports a team of development chemists, the NATA\* accredited laboratories as well as an extensive array of testing equipment.


Also located in Sydney are two world class manufacturing sites - **Samos Ena** and **Samos Dio**. At these sites, **Era Polymers** manufactures polyurethane systems for foams, elastomers, spray systems, binders, membranes and coatings.

Located in Melbourne, **Era Polymers** operates a third Australian manufacturing operation – **Applied Polymers**. This production site is responsible for the development and production of high performance foam insulation systems, in particular for the LNG (Liquefied Natural Gas) Industry.

For more information, please visit :

#### www.appliedpolymers.com.au





**Era Polymers NZ Limited** manufactures and distributes polyurethane foam systems to the New Zealand market from a production site centrally located in Auckland. More information is available at **www.erapol.co.nz** 

**Era Polymers Africa,** from a state-of-the-art production facility in Johannesburg, develops and manufactures polyurethane foams, elastomers, binders and spray systems for supply to South Africa and the African continent.

Please visit **www.erapol.co.za** for more information.

Era Polymers' focus on export markets has resulted in more than 75 countries being serviced and supplied with high quality polyurethane systems by Era Polymers. Partnerships in Europe, USA and Asia have enabled Era Polymers to bring the manufacturing of Era Polymers' products into these markets, decreasing response times and shortening delivery lead times, while ensuring that product quality is never compromised.

The range of polyurethane foam systems has raised the industry standard. These polyurethane systems are complimented with a complete range of ancillary products such as pigments and release agents.

### In an increasingly impersonal world,

Era is dedicated to the principle:

"Business is People Doing Business With People"

# Table of Contents

Era Polymers Polyurethane Foam Systems1	
Introduction	;
Applications	;
What are Polyurethane Foams6-7	,

### **Properties of Erapol Foams**

1.	Hardness	8
2.	Abrasion Resistance	8
3.	Compression Properties	9
4.	Resilience	9
5.	Flex Properties	10
6.	Low Temperature Properties	10
7.	Dry Heat Resistance	10
8.	Water Resistance	10
9.	Oxygen and Ozone Resistance	11
10.	Oil, Grease and Chemical Resistance	11
11.	Flame Resistance	11
12.	Mould, Mildew and Fungus Resistance	11
13.	Bonding to other materials	12
14.	Noise Reduction	12
8	gid Cellular Polyurethanes	
Me Fle	ethods for Measuring Physical Properties of exible Cellular Polyurethanes duct Data and Processing Guide	13
Me Fle Prod	thods for Measuring Physical Properties of exible Cellular Polyurethanes	
Me Fle Prod	ethods for Measuring Physical Properties of exible Cellular Polyurethanes duct Data and Processing Guide	14
Me Fle Prod	ethods for Measuring Physical Properties of exible Cellular Polyurethanes duct Data and Processing Guide Storage	14
Me Fle Prod 1. 2. 3.	ethods for Measuring Physical Properties of exible Cellular Polyurethanes duct Data and Processing Guide Storage Toxicity	14 14 14
Me Fle Prod 1. 2. 3. 4.	Athods for Measuring Physical Properties of         Exible Cellular Polyurethanes         Auct Data and Processing Guide         Storage         Toxicity         General Processing         Foam Processing Guidelines	14 14 16
Me Fle Prod 1. 2. 3. 4.	ethods for Measuring Physical Properties of exible Cellular Polyurethanes duct Data and Processing Guide Storage Toxicity General Processing.	14 14 16
Me Fle Prod 1. 2. 3. 4. Type	Athods for Measuring Physical Properties of         Exible Cellular Polyurethanes         Auct Data and Processing Guide         Storage         Toxicity         General Processing         Foam Processing Guidelines	14 14 16 16
Me Fle Prod 1. 2. 3. 4. Type Poly	Athods for Measuring Physical Properties of Exible Cellular Polyurethanes duct Data and Processing Guide Storage Toxicity General Processing. Foam Processing Guidelines.	14 14 16 18–21 22-23
Me Fle Prod 1. 2. 3. 4. Type Poly Stra	Athods for Measuring Physical Properties of         Attribute Cellular Polyurethanes         Storage         Toxicity         General Processing         Foam Processing Guidelines         Foam Processing Guidelines         Attribute Foams         Attribute Foams for Cryogenic Applications	14 14 16 18–21 22-23 24
Me Fle Prod 1. 2. 3. 4. Type Poly Stra Foar	Athods for Measuring Physical Properties of Exible Cellular Polyurethanes duct Data and Processing Guide Storage Toxicity General Processing. Foam Processing Guidelines. Foam Processing Guidelines arurethane Foams for Cryogenic Applications	14 14 16 18–21 22-23 24 25–27

# Applications

Industry	Applications
Appliance	Water heaters, commercial and domestic refrigerators, chillers
Construction	Insulated panels (SIPS), ducting, sprayform, ground consolidation, underpinning, roller shutters
Film and Art	Movie props, carnival floats, decorative sets, medieval armour
Footwear	Work boots, sport shoes, shoe in-soles, midsoles, out-soles
Furniture	Domestic and office seating, frames, armrests, bedding
Leisure	Coolers, surfboards, windsurfers, wakeboards, snowboards, sporting goods, toys
Marine	Buoyancy foam, pontoons, submersibles, fish boxes
Medical	Nasal masks, viscoelastic seating / bedding
Oil, Gas & Mining	Pipe insulation, pipe supports, trench breakers, pipe pillow, drilling plug foam (mud foam), soil stabilisation / ground consolidation, pipe jointing, pipe pigs.
Transport	Insulated truck / trailer panels, bollards, crash barriers, steering wheels, dashboards, seating, roof linings, rear view mirrors, underlay, sound deadening, sun visors, jounce bumpers, filters, vandal proof seating, moulded cup holders, armrests.

### Era Polymers' Foam Systems, Designed Specifically to your Application & Processing Requirements

Era Polymers' broad range of polyurethane products has opened new possibilities for the design and construction of buildings. Rigid polyurethane foams, including spray polyurethane foams, is one of the world's most energy efficient and versatile insulation and air sealing products.

# What Are Polyurethane Foams?

# Polyurethane foams are formed from the reaction of an Isocyanate (ISO) with a Polyol (POLY).

These two components combine to produce an exothermic reaction which results in the formation of polyurethane foam. The secret is in the additives contained in the ISO and POLY, which combine together to produce a blown foam with specified properties. Polyurethane foams can be simply classified as **Rigid**, **Flexible & Semi Rigid**, **Integral Skin Foam** and **Microcellular Foam**.

**Rigid Foams** have excellent thermal insulation properties and are widely used as insulaton materials in domestic and commercial appliances such as refrigerators and hot water systems.

Flexible & Semi Flexible Foams are extremely comfortable so are used extensively in the automotive, bedding and furniture seating industries. **Integral Skin Foams** are flexible or semi rigid foams comprising a cellular core with a tough integral skin that is hard wearing and abrasion resistant.

Microcellular Foam also known as Elastomeric Foam is a fine celled high density high performance flexible foam with excellent tensile and tear strengths.







**Era Polymers** manufacturers 3 brands of foams; **Erathane** and "Green" Foams, **Greenlink** and **Ecofoam**, which are a full range of non-ODP (Ozone Depleting Potential) and zero GWP (Global Warming Potential) foams.

The **Erathane** Range includes foams blown with conventional blowing agents.

Greenlink Foams – Are water blown foams

**Ecofoam** – These foams use HFC, HFO or Hydrocarbon blowing agents.

Polyurethane Foams in construction form a part of our everyday lives. Foams also play a vital role in industries ranging from appliances to automotive. New polyurethane foams are constantly being developed allowing the market to constantly grow and diversify.

Polyurethane foam is a large and very diverse section of the polyurethane world. In categorising the types of properties applicable, it is made more complex by the fact that the materials can be formulated to be rigid, flexible and microcellular.

The examples below highlight the diversity of properties.

#### 1. Hardness

**Era Polymers** polyurethane foams offer a very wide range of hardness types from hard rigid foams to soft flexible foams. The flexible ranges from soft Shore A flexible foam (10 - 15A), which is softer than a gum eraser, to 55 - 60A elastomeric foams of a hardness similar to car tyre treads. While the hard rigid foams are other much stiffer and can be used for light weight structural parts.

#### 2. Abrasion Resistance

In applications where severe wear is a problem, **Era Polymers** polyurethane foams offer outstanding durability when compared with other rubbery plastics, an example being the Greenlink foams used for shoe soles, which have outstanding abrasion resistance. In many applications the unusual combination of properties has made it possible to design and fabricate products from **Era Polymers** polyurethane foams using less quantities of materials than has been possible with other elastomers. It should be emphasised that abrasion resistance is a complex property. Selection of the correct polyurethane foam should be based on actual experience or simulated service tests.



#### 3. Compression Properties

Rigid foams have excellent load-bearing weight capability compared to many other plastics or natural products such as wood. This property is a highly important factor in many designs, e.g. use in boats, building panels or other composite parts. Flexible foams also have an excellent load-bearing weight capability but the emphasis is different; comfort is the key feature for a wide assortment of applications e.g. seating or bedding.

#### 4. Resilience

Resilience in conventional rubbers is generally a function of hardness. This often undesirable relationship does not hold true with flexible foams. Formulations are available in a wide range of resilience.

For high shock absorbing uses, low rebound foams are usually used i.e. rebound value of 0 - 10%. For high frequency vibrations or where quick recovery is required, compounds in the 20 - 40% rebound value are used.



### **Spray Foam Facts**

Spray Polyurethane Foam (SPF) is made by mixing and reacting unique liquid components to create foam. The liquids react very quickly when mixed, expanding on contact to create foam that insulates, seals gaps, and can form moisture and vapour barriers.

Each spray foam type and method of application offers unique benefits. There are three primary types of SPF that can be used for insulation and other specific purposes:

**HIGH DENSITY** - *closed-cell foam.* 48 kg/m<sup>3.</sup> Often used for exterior and roofing applications

MEDIUM DENSITY - closed-cell foam. 32 kg/m<sup>3</sup>. Often used for continuous insulation, interior wall cavity fill, and unvented attic applications.
LOW DENSITY - open-cell foam. 8 kg/m3. Often used for interior wall cavity fill and unvented attic applications

### 5. Flex Properties

**Era Polymers** flexible foams can be designed to resist cracking under repeated flexing. Unlike other elastomeric materials **Era Polymers** flexible foams can be utilised practically in thin sections because of their strength and toughness. This is a necessary property for polyurethane shoe sole systems.

#### 6. Low Temperature Properties

Many **Era Polymers** flexible foams remain flexible at very low temperatures and possess outstanding resistance to thermal shock.

**Era Polymers** rigid foams can be designed to remain dimensionally stable at very low temperatures for use in low temperature insulation applications and offer excellent thermal insulation properties.

#### 7. Dry Heat Resistance

While many **Era Polymers** polyurethane foams are only suitable for continuous operation at ambient temperatures, intermittent use up to 120°C is possible. With specially formulated rigid foam materials, continuous operation up to 120°C may be achieved.

Advice on the most suitable material for any particular application should be sought from **Era Polymers'** Technical Service Department.

#### 8. Water Resistance

Depending on the type, polyurethane rigid foams are very resistant to the swelling and deteriorating effects of water immersion and have excellent longterm stability in water up to 50°C. Continuous use in direct contact with hot water over 80°C is not recommended. Water absorption is very low, in the range of 1 - 3% by weight. Volume swell is negligible for many rigid foams.





#### 9. Oxygen and Ozone Resistance

Products made from **Era Polymers** foam systems are highly resistant to degradation by atmospheric oxygen and ozone. Tests on samples, aged over 500 hours in an atmosphere containing 3ppm ozone, show no attack. Past experience has shown that materials which resist this concentration for several hundred hours are virtually immune to attack by normal atmospheric concentrations.

#### 10. Oil, Grease and Chemical Resistance

While many rubbers and plastics have excellent resistance to one or more specific solvents, oils or chemicals, the wide resistance of some polyurethane foams to chemical attack means that they can be used in a multitude of environments. This makes them an excellent choice for shoe sole materials on industrial work boots used in the chemical and food industries. As with all materials being examined for oil and chemical resistance, it is best to place a sample of the material in actual service. If this is not practical, tests should be devised which simulate actual service conditions as closely as possible.

#### 11. Flame Resistance

**Era Polymers** polyurethane foams can also be formulated with special flame retardants to pass many self-extinguishing or flame spread specifications. Consult Era's Technical Service Department for information on systems to pass specific test requirements.

#### 12. Mould, Mildew, Fungus Resistance

Suitably compounded **Era Polymers** polyurethane foams do not support fungus growth and are generally resistant to such attack. This makes them particularly suitable for tropical environments. Advice on the most suitable material should be discussed with our Technical Service Department.



### 13. Bonding to other Materials

During the moulding process and under controlled conditions, **Era Polymers** polyurethane foam can be bonded to a wide variety of materials. Strong bonds can be obtained to substrates such as metals, wood and some plastics. Bond strengths often exceed the tear strength of the foam itself.

It is more difficult to bond cured polyurethane foam sheets or mouldings to other materials but special techniques have been developed to satisfy most requirements. We supply a complete range of bonding agents and primers to meet specific requirements.

### 14. Noise Reduction

A large part of the automotive industry is based on polyurethane foams for sound deadening and anti vibration applications. These foams, often called NVH (Noise Vibration and Harshness) foams, are part of the **Era Polymers** polyurethane foam range.



### Polyurethane Foam in Automotive Applications

Polyurethanes are used extensively in cars to help reduce weight, increase fuel economy while providing comfort and safety, and provide excellent resistance to chemicals and weathering. An average, mid-size vehicle uses about 28 kg of polyurethane material. In addition to the foam that makes car seats comfortable, bumpers, interior "headliner" ceiling sections and the car body, spoilers, doors and dashboards all use polyurethanes.



The properties of polyurethane foams will change with formulation and processing conditions. The conditions will include the type of equipment, temperature of components, mould temperature and flow pattern of foam. Standardised test methods enable the formulator to check the reproducibility of the foam in production and determine the suitability of foam for an application.

### Methods for Measuring Physical Properties of Rigid Cellular Polyurethanes

Physical Properties	Units	Method
	·	ASTM D1622
Density determination	kg/m³	AS 2282.3
		AS 2282.4
Compressive stress @ 10% deformation	kPa	ASTM D 1621
	KI d	AS 2498.3
Dimensional stability (width, length and thickness)	%	AS 2498.6
Determination of flexural properties	MPa	AS 2132
Closed cell content	%	ASTM D6226
Thermal Conductivity and K-value	W/mK	ASTM C 518
IZOD impact resistance	kJ/m²	AS 1146.1
Tensile strength	kPa	ASTM D1623
Tumbling friability of performed block-type thermal insulation	%	ASTM C 421

### Methods for Measuring Physical Properties of Flexible Cellular Polyurethanes

Physical Properties	Units	Method
Tensile Strength	kPa	AS2282.6
Elongation at break	%	AS2282.6
Determination of tear strength	N/m	AS2282.7
Compression Set	%	AS2282.9
Determination of resilience	%	AS2282.11
Density determination	l (m /m 3	AS2282.3
Density determination	kg/m³	AS2282.4
Force deflection (Method B)	Ν	AS2282.8

### 1. Storage

The components should be stored in sealed drums at storage temperatures of 18-25°C out of direct sunlight. **Isocyanate** - to preserve the integrity of the isocyanate content so that the NCO does not decrease, do not expose the isocyanate to moisture or heat (unless otherwise specified as part of the processing conditions for the product). Isocyanate reacting with water will cause an exothermic reaction and will liberate gases such as carbon dioxide, resulting in an expansion of the drum.

**Polyol** - this component may contain a low boiling point solvent. At elevated temperatures, pressure will build up in the drums. When opening the drums, exercise care in releasing the internal pressure slowly.

### 2. Toxicity

Before handling the isocyanate or polyol components, consult the Safety Data Sheet (SDS). Contact with skin or eyes must be avoided. Safety goggles and protective gloves should be worn when handling both of these chemicals.

### 3. General Processing

#### **Machine Mixing**

Era Polymers foam systems can be machine
dispensed by low or high-pressure polyurethane
dispensing equipment. Some are also suitable for
hand mixing. Please contact one of Era
Polymers equipment specialists for a
comprehensive assessment and dispensing
equipment recommendations.

### Hand Mix Procedure

There are a number of ways to successfully produce polyurethane foam. The processing method will contribute to the final finish. In void / cavity filling applications pressure will be created, therefore consideration of the mould material and reinforcement needs to be taken into account. The hand mixing process will be explained in the following section, with emphasis placed on the mixing.





# List of Equipment Required



- Drill / electric mixer. Drill should be capable of reaching at least 2,500 rpm. Note: The mixer size and power is related to the amount of system one intends to mix at a time. Consult one of Era Polymers' foam specialists for recommendations.
- High speed paint type mixer / stirrer
- Container
- Scales (preferably digital)

# **Mixing Procedure**

- Pre-condition the system to the desired working temperatures. Note: Decreasing the temperatures to less than 15°C, will slow the reaction rate and reduce the foam's final yield. Elevated temperatures will speed up the foaming reaction to a point where it may seem to be out of control. Care must be taken.
- Weigh out the correct amount of Polyol into a dry clean mixing container.

- Follow with the correct amount of Isocyanate.
- Thoroughly mix the components for the recommended mixing time.
- Pour the mixed material into a prepared mould / cavity.

### 4. Foam Processing Guidelines

Maintaining the correct mix ratio of polyol to isocyanate is vital in producing reproducible parts of good quality.

- Hand mixing the speed of the drill to reach at least 2,500rpm.
- Slow mixing speed will result in slower rise, unfilled mould and coarse cell structure.
- Weighing Polyol and Isocyanate must be weighed accurately as per the specified mix ratio using calibrated scales.
- **Mixing time** The polyol & isocyanate must be mixed before the cream time begins.
- Containers The containers are to be clean and dry before pouring liquid polyurethane into them.

#### Temperature

**Polyol & Isocyanate** - If chemical temperatures are too high, the reaction profile of the foam is faster.

If the temperature for the components is too low, the reaction profile is slower.

 Moulds – In most cases a mould temperature of 30-50°C is preferable. The polyurethane reaction is exothermic and a cold mould or substrate will act as a heat sink and the foam will not expand as much.  Demould time can be related to a number of factors, including mould & ambient temperature, size, reaction / cure time.

#### Pre-treatment of polyol component

The polyol component should be mechanically mixed prior to use.

The polyol component is a blend of polyols, catalysts, blowing agents, surfactants, pigments and other additives which will settle / separate over time. Therefore it is good practice to mechanically stir the material to ensure a homogenous blend.

#### **Batch Size**

A larger batch of mixed material will react faster than a smaller batch. Consider this when hand processing the foam. If too large a batch is mixed, the stirrer may not produce sufficient mixing or quality mixing which will enable the fine cell structure to form in the foam.

#### Post- Cure

Generally foams will be 80-90% cured within 24hours and full physical properties will typically be attained within 3 days.

### Moulding

New moulds - Fabricated from metal, plastics, fiberglass and timber. Any porous surface should be sealed first. A mould release e.g. a wax based release agent should be used before each moulding. Conditioning of a new mould will require at least 2-3 coats of release agent, applied one after another, with sufficient time between each coat to allow for solvent evaporation. The preference for foams is a wax based release agent.

 Venting – Foams will generate pressure inside a mould.
 Incorporate a few small vent holes or fillets in the mould in any areas where air is becoming trapped. This will allow the air and/or gas to escape. Only allow a minimal amount of material to escape. If too much material escapes through vent holes or through the side of the mould, this may result in voids forming inside the mould.

Positioning of mould – Angle
 the mould so the vents are at the
 highest point.

#### **Release Agent**

- Incorrect type or excessive amounts of release agent can cause voids or other surface defects.
- Periodically clean the wax from the mould as part of general maintenance.

#### Foam Overpack

The mass of material needed to pack the mould will need to be calculated. Several elements will need to be taken into account:

- Type of Foam
- Foam Density
- Mould & Component
   Temperature
- Volume of Mould being filled

### **RIGID: General Purpose Foam Systems**

Ratio	Densities	Hand Mixed	Machine Processed
Various mix ratio by weight	High Density 32kg/m³to 300kg/m³	✓ For Pour-In-Place Applications	* High or Low Pressure Equipment
Applications <ul> <li>INSULATION</li> <li>BUOYANCY</li> <li>STRUCTURAL SUPPORT</li> <li>VOID FILLING</li> </ul>			

### **RIGID: High Density Foam Systems**

Ratio	Densities	Hand Mixed	Machine Processed
Various mix ratio by weight	Free Rise Density 150kg/m³to 900kg/m³	$\checkmark$	* High or Low Pressure Equipment

### Applications

MEDICAL EQUIPMENT / CABINETS
IMITATION WOOD
PIPE SUPPORTS
FISHING LURES
STRUCTURAL PARTS



### **RIGID: Appliance Foam Systems**

Ratio	Densities	Hand Mixed	Machine Processed
100/100 - 150 (P/I) by weight	28kg/m³to 70kg/m³	$\checkmark$	* High or Low Pressure Equipment
Applications <ul> <li>WATER HEATERS</li> <li>DOMESTIC &amp; COMMERICA</li> <li>BEER CHILLERS</li> </ul>	L REFRIGERATION		

### **RIGID: Block Foam Systems**

Ratio	Densities	Hand Mixed	Machine Processed
100/100-200 (PI) by weight	32kg/m³to 150kg/m³	$\checkmark$	* High or Low Pressure Equipment
Applications			
INSULATED PANELS - PIR	/ PUR		
<ul><li>BUOYANCY</li><li>SIGN BOARDS</li></ul>			
<ul> <li>PIPE INSULATION</li> <li>THREE DIMENSIONAL SHARES</li> </ul>	APES	Contraction of the	
I HREE DIMENSIONAL SH	APES	TI	

### **RIGID: Spray Foam Systems**

Ratio	Densities	Hand Mixed	Machine Processed
1:1 by volume	High Density 8kg/m³to 150kg/m³		* High Pressure Plural Component
Applications		A CONTRACTOR	
<ul><li>BUILDING</li><li>INSULATION SHIPPING</li></ul>			
CONTAINERS		and the second second	
REFRIGERATED / COLD	STORES	-	
ROOF / WALL / UNDERF	LOOR		
TANK			
DUCTING			

### **RIGID: Panel Foam Systems**

Ratio	Densities	Hand Mixed	Machine Processed
Various mix ratios by weight	Free Rise Density		* Low / High Pressure Component
	28kg/m³to 80kg/m³		Pressure Equipment

### Applications

POLYISOCYANURATE OR POLYURETHANE CONTINUOUS / DISCONTINUOUS INSULATED PANELS (SIPS) FOR THE CONSTRUCTION INDUSTRY, INSULATED TRUCK BODIES, CARAVANS




### **RIGID: Panel Foam Adhesive System**

Ratio	Densities	Hand Mixed	Machine Processed
100:170-180	Free Rise Density		* Low Pressure Plural Component
	37kg/m³to 130kg/m³		Equipment (Drip & Smear Application)

### Applications

USED AS AN ADHESIVE FOR BONDING EXPANDED POLYSTYRENE (EPS) / PIR / PUR FOAMS TO VARIOUS SUBSTRATES FOR USE IN THE INSULATED PANEL MARKET



### FLEXIBLE: ISF (Integral Skin Foam)

Ratio	Densities	Hand Mixed	Machine Processed
100:30-50 (P/I) by weight	Free Rise Density 120kg/m³ to 300kg/m³	$\checkmark$	* High or Low Plural Component Dispensing Equipment

### Applications

BICYCLE SEATS
---------------

- ARM RESTS
- HEAD RESTS
- BUMP STOPS
- STEERING WHEELS



### FLEXIBLE: Elastomeric (Microcellular) Foam Systems

Ratio	Densities	Hand Mixed	Machine Processed
Various mix ratio by weight	Free Rise Density 150kg/m³ to 500kg/m³	$\checkmark$	* Low Pressure Equipment
Applications			

- BUMP STOPS
- JOUNCE BUMPERS
- SHOCK ABSORBERS
- PIPELINE PIGS





### FLEXIBLE: High Resilience Foam Systems

Ratio	Densities	Hand Mixed	Machine Processed
Various mix ratio by weight	Free Rise Density 50kg/m³to 160kg/m³	$\checkmark$	* Plural Component Equipment
Applications			
SEATING			
<ul><li>HEAD RESTS</li><li>TAXIDERMY</li></ul>			
SOUND ABSORBING PRO	DUCTS	ALZ	

### **RIGID: Surfboard Foam Systems**

Ratio	Densities	Hand Mixed	Machine Processed
Various mix ratio by weight	Free Rise Density 35kg/m³to 50kg/m³	$\checkmark$	

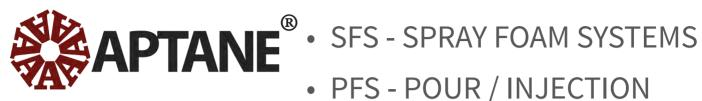
### Applications

SURFBOARD BLANKS (CORES)










- PFS POUR / INJECTION FOAM SYSTEMS
- BFS BLOCK FOAM SYSTEMS



# POLYURETHANE FOAMS FOR CRYOGENIC APPLICATIONS

Applied Polymers, leaders in cryogenic and

pipeline insulation are a division of **Era Polymers**. Specialising in tailor made polyurethane systems, most notably high performance rigid insulation systems for the LNG industry.

Applied Polymers has been producing and formulating tailor made **APTANE®** Polyurethane Systems in Australia since 1972.

Offering innovative solutions to each customer's specific system and processing requirements for over 40 years.

For more information on **Applied Polymers** range of foams please visit:

www.appliedpolymers.com.au



### APPLICATIONS

- Pre-Insulated Pipe
- Valve Box / Flange Insulation
- Pipe Supports
- Tank Walls

### ANCILLARY PRODUCTS

- CRYOGENIC ADHESIVE
- ERALEASE LP57
- ERACLEAN
- ERASOLVE
- REACTINT DYES
- MACHINE FLUSHING AGENTS



### **Strategic Foam Alliances**

### **Agency Products**

Whilst the range of Polyurethane Foams Systems manufactured by Era Polymers is extensive, a complimentary range of products are expertly sourced from around the world to strengthen the Era Polymers product range:

**Stepan** – Polyurethane Foams based on New Blowing Agents **ICP Adhesive & Sealants** – 1 & 2 Component Disposable Polyurethane Foam Systems



Polyurethane Foams based on New Blowing Agents



1 & 2 Component Disposable Polyurethane Foam Systems

**Era Polymers Pty Ltd** is the Australian distributor for Fomo Products Inc. of Ohio, USA. Fomo is the largest global manufacturer of the **one and two component** polyurethane foam systems in pressurized disposable packaging.

Handi-Foam two component systems form a permanent, crack resistant barrier and bond quickly to almost any surface, including wood, masonry, metal, glass and plastic.

Two-Component **Handi-Foam**; a chemically cured foam is better suited to larger applications, tack free in 30-60 seconds, cuttable in 2-5 minutes and fully cured within an hour. It can be sprayed or poured into cavities/ voids and onto surfaces. The two-component systems are available in disposable cylinders or tanks in a variety of densities and sizes. The foam provides a cost effective way to insulate an entire house.

This spray-in-place system offers a permanent air barrier to the elements that can last for the life of your home and does not settle or sag overtime. It can reduce energy bills by up to 50%, improve indoor air quality by reducing allergens, act as a pest deterrent, it is fire rated and helps control moisture content.

Once cured, the foam can be trimmed, sanded and painted.

**Fomo Silent Seal** is a PIR foam that is approved for use in mines as a ventilation sealant that quickly and efficiently creates an air tight seal on and around mine ventilation devices, including metal and block stoppings resulting in improved ventilation efficiency.

# **Foam Dispensing Equipment**

To complement the Era Polymers vast array of polyurethane foam formulations, dispensing equipment via the Era Polymers Machine Division can be provided to support the foam products.

Advantages of machine processing include:

- Improved mixing quality Finer & improved foam cell structure
- More accurate dispensing Foam is always . "on ratio"
- Less wastage Lower overall costs
- **Cleaner production facility**
- Improved efficiency Lower costs & better quality foam

There are two types of machine mixing available:

#### Low Pressure

The foam is mixed in a chamber with a rotary mixer. Low pressure is good entry level machinery; it's economical and is suitable for both low and high volume pours.

#### **High Pressure**

Mixing is done through "impingement" mixing where by the two chemical streams are mixed by colliding at high pressures. There is no need to flush the mixing chambers after pouring as the high pressure heads are self cleaning.

**Era Polymers** have formed strategic alliances with machinery and equipment specialists in order to provide you with a full service to process your foams.



High Pressure Spray Equipment for Foams and Elastomers

> High and Low Pressure **Equipment for Foams**



**Era Polymers** machinery department has in-depth knowledge of these brands and can advise on the most suitable dispensing equipment for your application. A spare parts inventory is on hand at our Sydney head office as well as our technical team who can provide support.

### Era Polymers can supply:

Foam Dispensing Equipment for SPRAY or POUR foams depending on the machine combination chosen ELECTRIC and HYDRAULICALY operated proportioning units with a selection of dispensing guns.

A range of cutting equipment for the processing of flexible foams, where foam blocks need to be cut to length, trimmed, split into thin sheets, profiled slabs or cut into shaped parts etc. depending on their final applications.

# **Foam Dispensing Equipment**



# **GAMA Spray Equipment**

Gama focuses its activities on the design, manufacturing and commercialisation of equipment and accessories for the foaming of polyurethanes and the application of two component polyurea coatings. The design and manufacture of polyurethane dispensing equipment demands experience, creativity and innovative targeted engineering.

Gama is staffed by engineers and technicians highly specialized in commercial equipment design. Gama has more than twenty years of experience in the design of high performance dispensing units for two component foam systems.

# **Foam Dispensing Equipment**



# **SAIP Equipment**

Complete solutions for continuous and discontinuous production of sandwich and composite panels, complete solutions for the insulation of domestic and professional cabinet and refrigerator doors with expanded polyurethane, special systems for thermal insulation and pipe joints, specific technical solutions for turn-key projects and much more.

The range also includes a vast set of technologically advanced and extremely competitive dosing units: high pressure dosing units, low pressure dosing machines and low pressure elastomer dosing machines. SAIP works alongside Era Polymers and its customers to translate every need linked to the application of polyurethane into the best functional project.

# Troubleshooting

# List of commonly experienced problems and their solutions

	Low temperature of iso and / or polyol	Substrate temperature is low	Loss of blowing agent from polyol	Off ratio - the amount of iso used ishigh	Insufficient Mixing	Moisture in the polyol	Off ratio - the amount of polyol used is high	Moisture in substrate	Moisture contamination - water in air supply	Check for contamination by silicone or grease lubricants	Check polyol reactivity	Raise temperature of iso & polyol	Look for errors in machine metering	Catalyst deactivation	Check for lead/lag conditions	Mould temperature	Releaese agent quality	Wax-build-up	Optimize pour pattern & / or size of vent holes	Tilt the mould when pouring	Shot size	Increase rate of polymer gelation	Reduce air entrapment during liquid laydown	Lower temperature of components
Density is high	•	•	•	•	•																			
Density is low						•	•	•	•							•								
Underpacked cavity			•		•		•					•				•			•		•			
rumbles & lacks strength					•		•				•													
Voids				•	•	•	•	•		•	•		•						•				•	
Foam is slow to cure		•			•						•	•	•	•		•								
Smoking				•									•											
Sticky spots					•		•	•		•			•		•									
Striations					•										•									
am rises & then collapses					•					•	•													
Large bubbles bursting on surface										•	•													
Coarse surface cells					•											•	•	•						
Air entrapment											•								•	•				
Excessive flash																			•		•	•	•	
Blowholes - small voids through part					•				•	•									•	•				
Blistering								•	•	•	•					•	•	•						•
Loose skin					•					•						•	•	•						
Poor green strength	•			•	•		•						•		•		•					•		
Shrinkage			•		•					•	•						•							
Tacky part surface					•		•				•		•			•								
Irregular cells under skin										•								•						
Thick skin	•	•									•	•				•			•		•			

### Possible Cause

### **Conversion Factors**

#### **GEOMETRIC FORMULAE**

### CIRCLE Area = $\pi r^2$ or $\pi D^2/4$ Circumference = $\pi D$ or $2\pi r$ (r = radius, D = diameter, $\pi$ = 3.1416) SPHERE Surface Area = $4\pi r^2$ or $\pi D^2$ Volume = $\frac{4}{3}\pi r^3 = \frac{1}{6}\pi D^3 = D^3 \times 0.5236$ **CYLINDER** Volume = $\pi r^2 h$ (h = height)L **RECTANGLE OR SOUARE** h Area = $L \times h$ (L = Length)h Volume = $L \times w \times h$ w (w = width)L ROLLER h

[Volume(outer) =  $(\pi r_0^2 h_0)$ ] - [Volume(inner) =  $(\pi r_i^2 h_i)$ ]

#### CONE

BOX

 $V = \frac{1}{3} \pi r^2 h$ 



**VOLUME TO MASS CALCULATION** 

mass = density x volume

 $h_{i}$ ROLLER INTERIOR EXTERIOR

#### THICKNESS

1 mil = 25 microns = 0.025 mm1 mm = 40 mils = 1000 microns

AREA  $1 \text{ m}^2 = 10.76 \text{ ft}^2$  $1 \text{ ft}^2 = 0.093 \text{ m}^2$ 

#### LENGTH

1 m = 3.28 feet 1 cm = 0.4 inches1 foot = 0.305 m1 inch = 2.5 cm

PHYSICAL PROPERTIES 1 kN/m = 0.175 x pli1 N/mm<sup>2</sup> = 145psi = 1 MPa

WEIGHT 1 kg = 2.2 lbs

1 lb = 0.455 kg

#### VOLUME

1 US Gallon = 3.8 Litres 4 US Gallon = 15.1 Litres 44 US Gallon = 166.3 Litres 55 US Gallon = 208.1 Litres

#### TEMPERATURES

 $^{\circ}C = \frac{5}{9} \times (^{\circ}F - 32)$  $^{\circ}F = (^{9}/_{5} \times ^{\circ}C) + 32$ 

PRESSURES 100 kPa = 0.1 MPa = 14.5 psi = 1 bar

#### DENSITY

 $1 \text{ g/L} = 0.062 \text{ lb/ft}^2$  $1 \text{ lb/sq.ft} = 4.82 \text{ kg/m}^2$  $1 \text{ ft}^3 = 0.028 \text{ m}^3$  $kg/m^3 = lb/ft^3 \times 16$ 

### **TECHNICAL SERVICE CONTACTS**

2-4 Green Street Banksmeadow NSW 2019 AUSTRALIA Tel: +612 9666 3788 | Fax: +612 9666 4805



Era Polymers Pty Limited

Copyright © from1986 till current.

#### **COPYRIGHT PERMISSION**

The copyright for this brochure and any accompanying notes, charts, diagrams, graphics and photographs is held by Era Polymers Pty Ltd. Where relevant, the reader shall give acknowledgement of the source in reference to the material contained therein, and shall not reproduce, modify or supply (by sale or otherwise) any portion of this document / brochure without specific written permission from the owner.

Era Polymers Pty Ltd SYDNEY - HEAD OFFICE 2-4 Green Street Banksmeadow NSW 2019 AUSTRALIA

Tel: +612 9666 3788 Fax: +612 9666 4805 Website:

www.erapol.com.au

#### Applied Polymers MELBOURNE 181-187 Ordish Road Dandenong VIC 3175 AUSTRALIA

Tel: +613 9584 3966 Fax: +613 9583 9979 Website:

www.appliedpolymers.com.au

#### Era Polymers NZ Ltd AUCKLAND 57 Rangi Road, Takanini Auckland 2105 NEW ZEALAND

Tel: +64 9269 0710 Fax: +64 9269 4140 Website: www.erapol.co.nz Era Polymers Pte Ltd SINGAPORE 16 Raffles Quay #33-03 Hong Leong Building Singapore 048581

Tel: +65 6582 8103 Fax: +65 6584 8100 Website:

www.erapol.com.au

#### Era Polymers Africa SOUTH AFRICA 61 Brunton Circle Founders View South Edenvale SOUTH AFRICA

Tel: +27 087 9850657 Fax: +27 08658 57384 Website: www.erapol.co.za

### SYDNEY | MELBOURNE | NEW ZEALAND | SINGAPORE | MALAYSIA | UNITED KINGDOM | SOUTH AFRICA | USA



1101 Highway 27 South, Stanley, NC 28164 USA Telephone: (704) 931 3675

Contacts: Andy Clock – Cell: (203) 558 4620 Miles Macarthur – Cell: (805) 574 9823

### www.erapol.com.au