

WORHSHOP CERR



sales@bendtechgroup.com.au



www.**bendtechgroup**.com.au



2-10 Kewdale Road, Welshpool WA 6106



PERTH

(08) 9459 8600 (08) 8231 1513 (08) 8963 5621

HALGOORLIE (08) 9021 8300 **ADELAIDE**

DARWIN

NEWMAN (08) 9175 1164

MT ISA (07) 4743 6458



THE ENGINEERED RPEX



The brand was born and named after the Grizzly Bear, a highly intelligent, fast, apex predator. The top of their food chain, the grizzly bear uses their immense strength and speed to succeed in their environment.



The GRIZZLY SAFETY PRODUCTS division of the Bend-tech Group is dedicated to supplying intelligent solutions that maximise safety and efficiency, fast. The GRIZZLY division is at the apex of the engineered manufacturing industry. Enabling you to evade danger through proactive, engineered tough solutions that create safe maintenance scenarios, GRIZZLY SAFETY PRODUCTS are safety, on your side.

GRIZZLY CHARACTERISTICS



HIGHLY



THE APEX



CURIOUS



EXCELLENT MEMORY & UNDERSTANDING



FAST



EVADES DANGER

MISSION:

TO BE THE APEX PROVIDER OF INTELLIGENT, ENGINEERED SAFETY SOLUTIONS.





CONTENTS

WORKSHOP	WHITEBOARD	BENCH	L
EFFICIENCY	WORLL MINILE	TOTION	-

WORHBENCHES

WORHBENCH 1200MM 7 **WORKBENCH 1800MM WORHBENCH 2400MM** 9

WORHBENCH 3000MM 10

TRESTLES

2 TONNE TRESTLE STAND 12

2 TONNE TRESTLE STAND 500MM 13

5 TONNE TRESTLE STAND 14

5 TONNE TRESTLE STAND 2400MM 15

> **10 TONNE TRESTLE STAND** 16

STEEL RACKS

SMALL GENERAL PURPOSE STEEL RACH 18

MEDIUM GENERAL PURPOSE STEEL RACH 19 LARGE GENERAL PURPOSE STEEL RACH 20

21

HORIZONTAL STEEL PLATE RACH

HORIZONTAL PLATE STORAGE RACH 8M 22

STEEL FREE STANDING STORAGE RACH 23



WORHSHOP WHITEBOARD BENCH

Our Workshop Whiteboard Bench incorporates work benches, a large whiteboard, and shelving for increased efficiency in mobile equipment workshops. Stands come pre-painted in safety yellow and can also have company identification stickers as an optional extra. In stock for immediate delivery.



Finish:
Grizzly Orange



Dimensions:

2000mm H / 1480mm L / 700mm W













E-HUB EFFICIENCY WORK MINI STATION

The E-Hub Mini is a mobile workstation that allows an operation to harness efficiency and boost safety to the workshop floor. Saves on lost productivity, reduces risk of injury, and allows improved control of the workshop.









GRIZZLY WORHBENCHES

Introducing Grizzly's standard range of workbenches designed for all sites and workshops.

Available in a range of size options including 1200mm, 1800mm, 2400mm and 3000mm these work benches have a 2-tonne load limit and are certified and compliant with Australian standards.

Our standard workbenches provide an affordable solution that promotes both safety and productivity.

We understand the importance of customisation, and that's why we offer a range of fit-out options to tailor to the needs and requirements of your workplace. Lockable castors, forklift pockets, drain trays, and more can be incorporated, providing added convenience and functionality.

THE ENGINEERED APEX





WORKBENCH 1200MM





WLL: **2T**



Finish:
Grizzly Orange



Dimensions: 900mm H / 1200mm L / 1200mm W









PART NO. **CABINETS** 5610406



WORHBENCH 1800MM



Material: Steel



WLL: **2T**



Finish:
Grizzly Orange



Dimensions:

900mm H / 1800mm L / 1200mm W









5610407





WORKBENCH 2400MM



Material:




Finish:
Grizzly Orange



Dimensions:

900mm H / 2400mm L / 1200mm W





PART NO. **BACHBOARD** 5610333



OIL DRAIN TRAY

PART NO. 5610474



PART NO. **CABINETS** 5610408



WORHBENCH 3000MM



Material: Steel



WLL:



Finish:
Grizzly Orange



Dimensions:

900mm H / 3000mm L / 1200mm W





PART NO. BACHBOARD 5610334



OIL DRAIN TRAY

PART NO. 5610475



PART NO. **CABINETS** 5610409





GRIZZLYTRESTLES

Suspended load safety is critical on-site and ensuring maintenance personnel are operating with equipment that ensures their safety should be top of mind.

Grizzly's range of workshop trestle stands are engineered and certified to AS4100 and AS1170. They are designed to be used for workshop duties such as plate cutting and supporting machinery or engineering components.

Grizzly trestles come in 2T,5T and 10T working load limits and are available in a range of sizes to ensure you have the gear you need to perform the maintenance required.

THE ENGINEERED APEX









2 TONNE TRESTLE STAND

Grizzly's engineered and certified workshop trestle stand can be used for general workshop duties such as plate cutting and supporting machine or engineering components up to the weight of 2 tonne (distributed evenly).





WLL: **2T** Finish:
Grizzly Orange







2 TONNE TRESTLE STAND 500MM

Grizzly's engineered and certified workshop trestle stand can be used for general workshop duties such as plate cutting and supporting machine or engineering components up to the weight of 2 tonne (distributed evenly).



















5 TONNE TRESTLE STAND

Grizzly's engineered and certified workshop trestle stand can be used for general workshop duties such as plate cutting and supporting machine or engineering components up to the weight of 5 tonne (distributed evenly).







Finish: Grizzly Orange



Dimensions: 900mm H / 1000mm L





5 TONNE TRESTLE STAND 2400MM

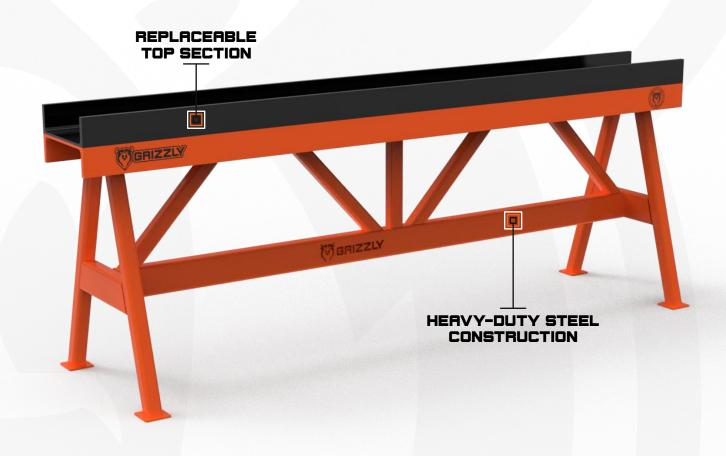
Grizzly's engineered and certified workshop Trestle Stand can be used for general workshop duties such as plate cutting and supporting machine or engineering components up to the weight of 5 tonne (distributed evenly).





Finish:
Grizzly Orange













10 TONNE TRESTLE STAND

Grizzly's engineered and certified workshop trestle stand can be used for general workshop duties such as plate cutting and supporting machine or engineering components up to the weight of 10 tonne (distributed evenly).





WLL: **10T** Finish:
Grizzly Orange



Dimensions: **650mm H / 2400mm L**





GRIZZLY STEEL RACKS

The safe and efficient storage of materials and equipment is critical to personnel safety on your operation. Suspended loads create a significant hazard if not handled correctly with certified equipment.

Grizzly's range of standard general-purpose equipment and material racks are certified to AS4100, AS1554 and AS1170 to ensure they outperform your requirements and eliminate the hazards associated with suspended load storage.

Our range of general-purpose equipment and material racks have a 3T per shelf working load limit and are available in 6m, 7.5m and 9m configurations.

THE ENGINEERED APEX





SMALL GENERAL PURPOSE STEEL RACH

Our Small General Purpose Steel Rack is used for storing steel and equipment. Being certified and compliant with Australian Standards ensures your site will satisfy any compliance audit.



Material: Steel



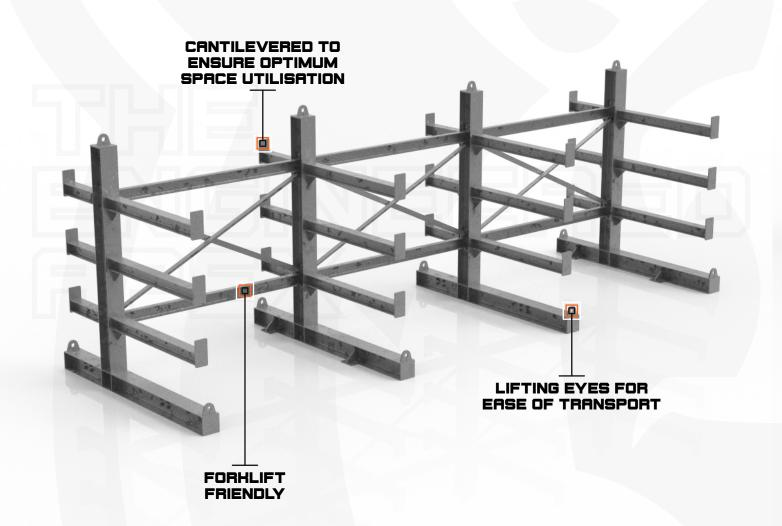
3T per shelf



Finish: Galvanised



Dimensions: **2000mm H / 6000mm L / 2048mm W**

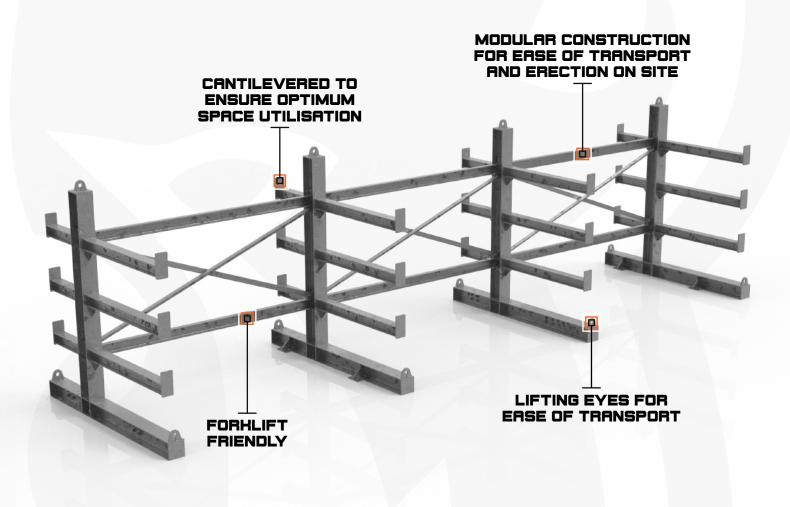












MEDIUM GENERAL PURPOSE STEEL RACH

Our Medium General Purpose Steel Rack is used for storing steel and equipment. Being certified and compliant with Australian Standards ensures your site will satisfy any compliance audit.



3T per shelf



Finish: Galvanised



Dimensions:

2000mm H / 7500mm L / 2048mm W



LARGE GENERAL PURPOSE STEEL RACH

Our Large General Purpose Steel Rack is used for storing steel and equipment. Being certified and compliant with Australian Standards ensures your site will satisfy any compliance audit.



Material: Steel

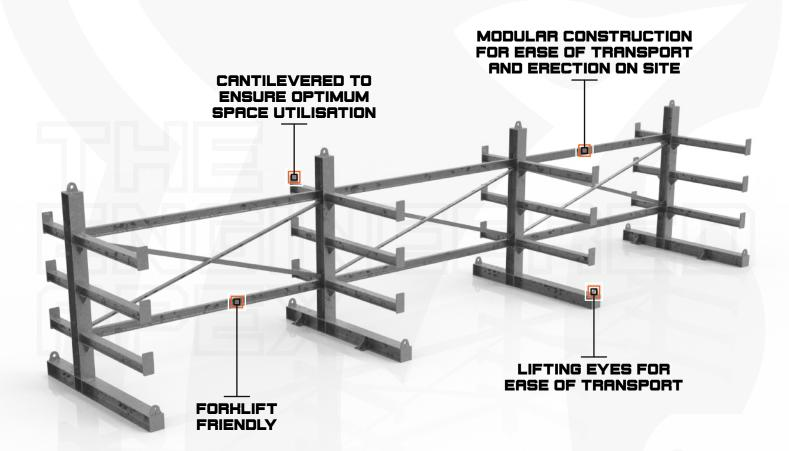


3T per shelf





Dimensions: **2000mm H / 9000mm L / 2048mm W**

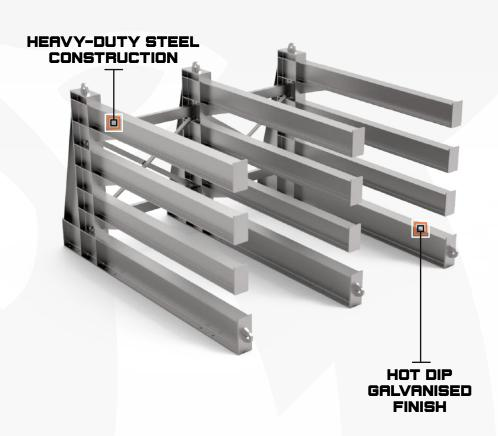












HORIZONTAL STEEL PLATE RACH

A designed and engineered mobile steel plate rack for safe and efficient maintenance. Certified and compliant with Australian Standards.







Finish: 6.5T per shelf Galvanised



Dimensions:

2004mm H / 3000mm L / 3328mm W



HORIZONTAL PLATE STORAGE RACH 8M

Our Horizontal Steel Plate Storage Rack is designed to store full size steel plates and sheeting. Engineered and certified ensures your site will comply with any safety audit.

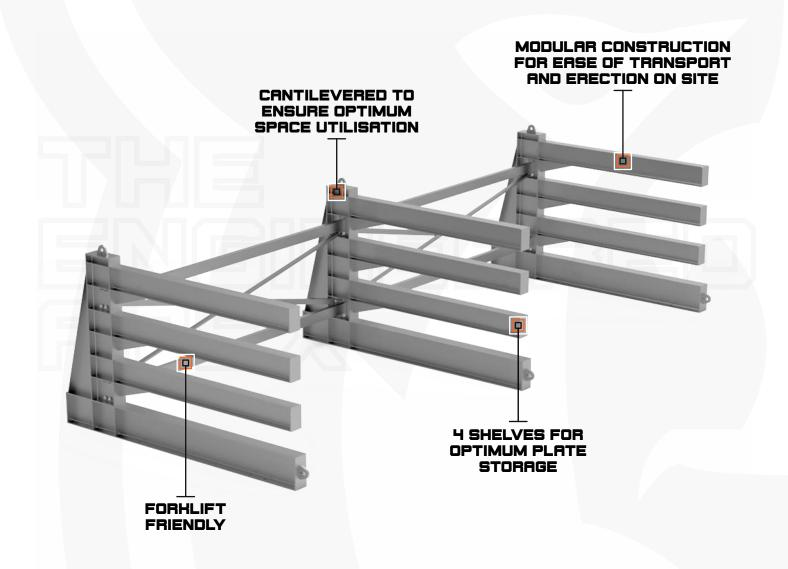


WLL: **6.5T per shelf**



Finish:
Galvanised



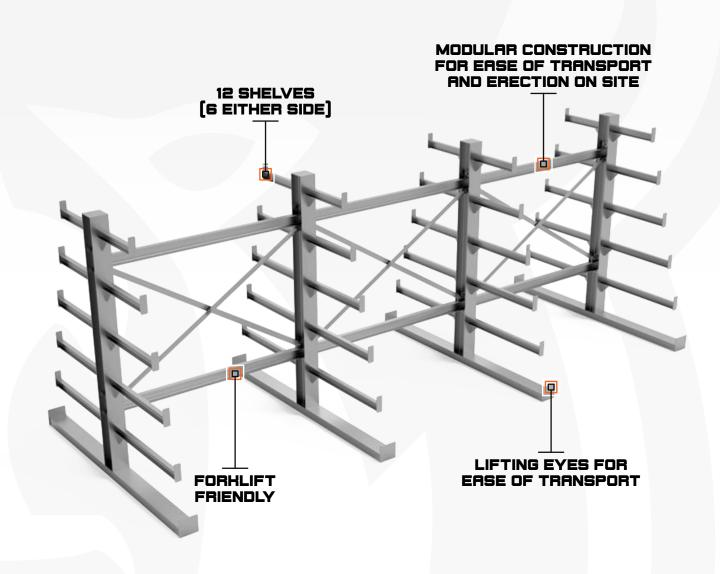












STEEL FREE STANDING STORAGE RACH

Our Steel Free Standing Steel Storage Rack is designed and engineering to be used for the storage of long length steel and tooling and will ensure your site complies in the event of any safety audit.





4.8T per shelf Galvanised



Finish:




Dimensions:

2250mm H / 6000mm L / 2400mm W
















We are excited to announce the redefined identity of our engineered safety products division. The transformation reimagined due to the sustained commitment to enabling and empowering maintenance professionals to succeed, safely.



Our safety parts division offers an intelligent range of engineered safety solutions. The origins are steeped in a curious understanding of what heavy-industry professionals need to maximise safety during maintenance. With a deep-seated connection to the bespoke engineered solutions the Bend-tech provide through consulting, designing, engineered and manufacturing, GRIZZLY SAFETY PRODUCTS have been standardised to provide and answer to suspended loads, lifting and handling, working at heights, falls from height, equipment and material storage and falling objects.



The GRIZZLY SAFETY PRODUCTS range has grown into its own beast of an offering. With solutions that enable the evasion of danger and risks associated with all facets of maintenance, we knew the division required its own identity. We have been at the apex of the industry for many years, we are the go-to solution provider for heavy-industrial safety. The re-brand is an evolution of the offering our customers love.



Our new identity is an affirmation of our commitment to our mission — to be the apex provider of intelligent, engineered safety solutions. We imagine all of our current and future heavy-industrial customers operating in a proactive environment where safety and efficiency is maximised and maintenance associated danger is evaded.



GRIZZLY SAFETY PRODUCTS are designed, engineered and manufactured beyond the relevant safety standards. Our promise is to provide intelligently designed solutions that are manufactured in our state-of-the-art facility in Western Australia. These solutions eliminate risks associated with maintenance are extensive, the GRIZZLY range is all encompassing when it comes to enabling the evasion of danger and empowering personnel to perform safely.















