ROYAL COLLEGE of PODIATRY

### FACULTY OF PODIATRIC SURGERY

# PODIATRIC SURGERY 2023

### 22 NOVEMBER 2023 RCPOD.ORG.UK/PS23



**BRONZE SPONSORS** Biocomposites





**EXHIBITORS** 



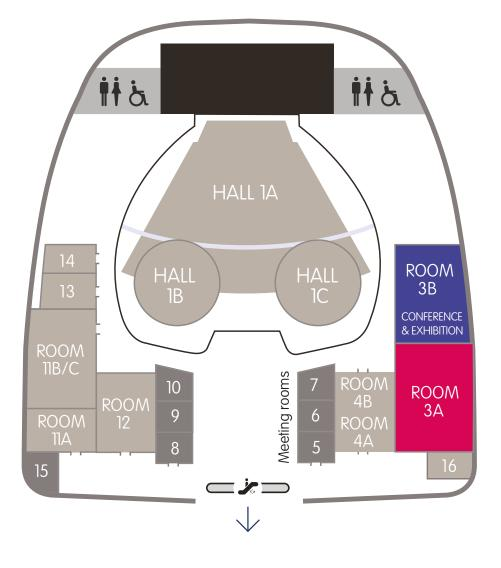
de Soutter MEDICAL





### CONFERENCE HANDBOOK

# ACC LIVERPOOL



### CONTENTS

Welcome	1
About FoPS & RCPod	2
Programme	3
Workshop & Demo Zone	9
Conference Information	10
Exhibitor List & Plan	14
Exhibtior Information	15

EXHIBITION OPENING TIMES			
Faculty of Podiatric Surgery			
Wednesday 22 November	08:00 - 18:30		
Podiatry 2023 (Ticket holders)			
Thursday 23 November	08:30- 18:15		
Friday 24 November	08:15 - 18:15		

# PROGRAMME ABOUT WELCOME

1

## WELCOME

### DEAN OF THE FACULTY OF PODIATRIC SURGERY

Welcome to this year's Faculty of Podiatric Surgery Conference in the great city of Liverpool.

Whether you are attending the Faculty's day today, or extending your stay to enjoy the next three days of the Conference, you are very welcome.

I hope that you have an educational, fun and fascinating time here.

The Faculty's conference offers podiatric surgeons a comprehensive clinical update. It's a chance for us to gather, as a profession, to hear the latest case studies, and it provides an unparalleled opportunity for all of us to listen and to learn from each other.

This year, we have a packed programme with sessions on the spectrum of MIS, the principles of foot and ankle surgery for neurological conditions, osteomyelitis and many more.

I want to thank this year's sponsors, Sovereign Medical, Biocomposites, and Bone Support. I also want to thank the sponsors of our dedicated conference app today, PolyNovo.

Thanks also go to the companies exhibiting today: celticSMR, deSoutter, Lavender Medical and Marquardi. Thank you for your support.

I want to thank the Chairs of this year's conference, Ewan Kannegieter and Helen Milnes. Thank you for designing an excellent programme and for all of your hard work to make today's event possible.

#### Mr Kaser Nazir FRCPodS Dean of Faculty of Podiatric Surgery, UK

## ABOUT

### FACULTY OF PODIATRIC SURGERY



The Faculty of Podiatric Surgery is a specialist division within the Royal College of Podiatry in the United Kingdom. The Faculty focuses specifically on the advancement of podiatric surgery, a specialised field within podiatry that involves surgical interventions for foot and ankle conditions.

Podiatric surgery is the surgical management of the bones, joints and soft tissues of the foot and associated structures. A podiatric surgeon is a highly skilled clinician who in addition to a first degree in podiatric medicine

continues to study at Master's degree level in podiatric surgery. Podiatric surgeons work with vascular consultants, diabetologists, orthopaedic surgeons, interventional radiologists and other members of multidisciplinary teams to ensure each patient receives the highest quality care and the best clinical outcomes.

Becoming a podiatric surgeon begins by gaining experience working as a podiatrist alongside developing your interest in podiatric surgery by reading, networking and obtaining membership support by joining your local Royal College of Podiatry Regional Deanery group.



The Royal College of Podiatry is the premier podiatry organisation in the United Kingdom. It is a learned society, incorporated on 17 November 1945, and an independent trade union affiliated to the TUC. It provides a range of membership services to podiatrists throughout the United Kingdom and overseas, including education, professional practice guidance, employment support, and malpractice insurance (UK only).

It publishes a bi-monthly professional magazine, The Podiatrist, and holds a scientific conference each year. The College has a number of branches, all over the United Kingdom and overseas, which provide an opportunity to meet fellow podiatrists and discuss matters of mutual interest, and promote continuing professional development for members.

All the College's members in professional practice are registered with the Health and Care Professions Council (HCPC).

#### Membership Renewal 2024

Renewing your membership with the Royal College of Podiatry means continuing to be part of a unique community of health professionals working to support foot and lower limb health. Our wide range of benefits have never been more utilised and valued by members.



ROYAL COLLEGE

**INFORMATION** 

EXHIBITOR LIST & PLAN

EXHIBITOR INFORMATION

CONFERENCE

ROYAL COLLEGE of PODIATRY

### FACULTY OF PODIATRIC SURGERY

# PODIATRIC SURGERY 2023

22 NOVEMBER 2023 RCPOD.ORG.UK/PS23



# CONFERENCE OVERVIEW PROGRAMME

#### PODIATRIC SURGERY 2023 SESSION GUIDE

RCPod conference address

Faculty of Podiatric Surgery Dean's address

Opening session - The spectrum of MIS

### MORNING BREAK AND INDUSTRY EXHIBITION

Abstract session

LUNCH AND INDUSTRY EXHIBITION

Minimising risk - VTE

Podiatric Surgery Research Network update

PASCOM registry report

### AFTERNOON BREAK AND INDUSTRY EXHIBITION

Debate session with live voting

Drinks reception, product demo and industry exhibition

CONFERENCE SOCIAL EVENT SPONSORED BY SOVEREIGN MEDICAL GROUP

Please note conference programme details may be subject to change, including but not limited to speaker, speaker time, content of session, virtual or in-person attendance.

R C P O D . O R G . U K / P S 2 3



& DEMO ZONE

CONFERENCE INFORMATION

EXHIBITOR LIST & PLAN

EXHIBITOR INFORMATION

# CONFERENCE PROGRAMME

PROGRAMME					
08:00-08:15	Registration				
08:15-08:20	Chair's welcome				
	Miss Helen Milnes, Conference Co-Chair, Faculty of Podiatric Surgery				
	Mr Ewan Kannegieter, Conference Co-Chair, Faculty of Podiatric Surgery				
	OPENING SESSION				
08:15-08:20	Session: 1				
	Chair: Miss Helen Milnes, Conference Co-Chair, Faculty of Podiatric Surgery				
	Mr Ewan Kannegieter, Conference Co-Chair, Faculty of Podiatric Surgery				
08:20-08:35	Opening address				
	Jane Pritchard, Chief Executive and General Secretary, Royal College of Podiatry				
08:35-08:50	Dean's address				
00.50 00.10	Kaser Nazir, Dean, Faculty of Podiatric Surgery				
08:50-09:10	The principles of foot and ankle surgery for neurological conditions Mr Rick Brown, President, BOFAS				
09:10-10:20	The spectrum of MIS				
	•				
09:10-09:25	Hallux valgus correction via MICA Mr Anthony Wilkinson, Consultant Podiatric Surgeon, Doncaster and Bassetlaw Teaching				
	Hospitals NHSFT				
09:25-09:40	The at risk foot - MIS techniques				
	Prof Ros Miller, Consultant Orthopaedic Surgeon, NHS Lanarkshire				
	Universities Hospitals				
09:40-09:55	The MIS - MDCO				
	Mr Ben Yates, Consultant Podiatric Surgeon, Great Western Hospitals NHSFT				
09:55-10:10	Managing Charcot with MIS (Pre-recorded)				
Virtual	Dr Noman Siddiqui DPM, Director of Podiatric Surgery at the International Center for Limb				
	Lengthening and Chief of Podiatry at Northwest Hospital				
10:10-10:20	Questions				
10:20-11:00	MORNING BREAK AND INDUSTRY EXHIBITION				



ABSTRACTS			
11:00-12:30	Session: 2 Chair: Mr James Cowden, Podiatric Surgeon, Faculty of Podiatric Surgery		
11:00-11:10	First metatarso-cuneiform arthrodesis and early weight bearing post-operative regime. A systematic review of the literature Mr Derek Protheroe, Specialist Registrar in Podiatric Surgery, Wye Valley NHS Trust		
11:10-11:20	<b>Review of diabetic foot surgery in a joint vascular-podiatric surgery NHSE project</b> Mr Ewan Kannegieter, Conference Co-Chair, Faculty of Podiatric Surgery		
11:20-11:30	A limb threatening presentation of an infected diabetic foot ulceration with Group B streptococcus pathogen Mrs Andrea Gledhill, Specialist Registrar in Podiatric Surgery, Great Western Hospitals NHSFT		
11:30-11:40	A single centre retrospective review on the use of local antibiotics on the surgical outcomes of diabetic foot osteomyelitis Mr James Craven, Specialist Registrar in Podiatric Surgery, Great Western Hospitals NHSFT		
11:40-11:50	Short term results on Haglund's resection using double row suture anchor repair of the achilles tendon Mr Harrison Travis, Trainee in Podiatric Surgery, Provide Health		
11:50-12:00	Anatomical plantar plate repair: a case series Matt Mee, Podiatric Surgeon, Provide Health		
12:00-12:10	Intra-medullary implant for digital fusion Miss Selina Begum, Specialty Registrar in Podiatric Surgery, Provide Health and Mid&South Essex NHSFT		
12:10-12:20	<b>Eccrine poroma: a case report</b> Miss Rena Francis, Specialist Registrar in Podiatric Surgery. Derbyshire Community Health Services NHSFT		
12:20-12:30	<b>First metatarso-phalangeal joint arthrodesis: outcomes of a 289 patient case series</b> Mr James Cowden, Podiatric Surgeon, Faculty of Podiatric Surgery, University Hospitals Birmingham NHSFT, Sheffield Teaching Hospitals NHSFT and University of Huddersfield		
12:30	LUNCH AND INDUSTRY EXHIBITION		
MINIMISING RISK			
13:30-15:10	Session: 3 Chair: Mr Ewan Kannegieter, Conference Co-Chair, Faculty of Podiatric Surgery		
13:30-14:00	VTE - Who's at risk? Mrs Lesley Posmyk, Specialist Registrar, North Tees and Hartlepool NHS Foundation Trust		
14:00-14:20	First Contact Podiatry and Podiatric Surgery. RCPod HEE workforce education and reform project: Is collaborative working the way forward? Andrea Gledhill, Specialist Registrar, Great Western Hospitals NHSFT		
14:20-14:40	PASCOM-10 Report 2023 PASCOM-10 Working Party Mr Andrew Coutts, Podiatric Surgeon, Derbyshire Community		

Please note conference programme details may be subject to change, including but not limited to speaker, speaker time, content of session, virtual or in-person attendance.

6

RCPOD.ORG.UK/PS23



WELCOME

PROGRAMME ABOUT

WORKSHOP & DEMO ZONE

**CONFERENCE** INFORMATION

EXHIBITOR LIST & PLAN

EXHIBITOR INFORMATION

### PROGRAMME (CONTINUED)

14:40-15:10	<b>Podiatric Surgery Research Network Update</b> Dr Jill Halstead-Rastrick, Clinical Lead for Research and the Podiatry service, Leeds Community Healthcare NHS Trust and Mrs Lesley Posmyk, Specialist Registrar, North Tees and Hartlepool NHS Foundation Trust
15:10-15:45	BREAK AND INDUSTRY EXHIBITION
	CONFERENCE DEBATES WITH LIVE VOTING
15:45-17:30	Session: 4 Chair: Miss Helen Milnes, Conference Co-Chair, Faculty of Podiatric Surgery
15:45-16:05	Insertional Achilles tendinopathy: Keck 'n' Kelly Osteotomy v Exostectomy with achilles repair Mr Declan Doherty, Podiatric Surgical Trainee, Derbyshire Community Health V Mr Chris Withey, Consultant Podiatric Surgeon, Kings Lynn NHSFT
16:05-16:25	Brachymetatarsia: One stage metatarsal, lengthening v external distraction osteogenesis Mr Kaser Nazir, Consultant Podiatric Surgeon. Dean, Faculty of Podiatric Surgery V Mr Anthony Wilkinson, Consultant Podiatric Surgeon, Doncaster and Bassetlaw Teaching Hospitals NHSFT
16:25-16:45	Osteomyelitis: I need an MRI v clinical and XR evaluation is enough Miss Rena Francis, Specialist Registrar in Podiatric Surgery. Derbyshire Community Health Services NHSFT V Mr George Flanagan, Consultant Podiatric Surgeon, Northamptonshire Healthcare NHSFT
16:45-17:05	<b>The adult flat foot: Lateral approach v medial approach</b> Prof. Mark Tagoe, Consultant Podiatric Surgeon, West Middlesex Hospital V Mr Ben Yates, Consultant Podiatric Surgeon, Great Western Hospitals NHSFT
17:05-17:25	Lesser toe PIP fusions: Intra-medullary implants Versus Percutaneous Kwires Mr James Cowden, Podiatric Surgeon, University Hospitals Birmingham NHSFT, Sheffield Teaching Hospitals NHSFT V Mrs Kerry Clark, Podiatric Surgeon, University Hospitals Birmingham NHSFT
17:25-17:30	CONFERENCE CLOSING REMARKS Miss Helen Milnes, Conference Co-Chair, Faculty of Podiatric Surgery Mr Ewan Kannegieter, Conference Co-Chair, Faculty of Podiatric Surgery
17:30-18:30	Drinks reception, product demo and trade exhibition
20:00	CONFERENCE DINNER SPONSORED BY SOVEREIGN MEDICAL GROUP

ROYAL COLLEGE of PODIATRY



### DOWNLOAD YOUR PODIATRIC SURGERY 2023 APP

We're excited to provide you with a bespoke conference app, sponsored by PolyNovo. With all of the information and tools you need to make the most of the event.

SCAN THE QR CODE TO DOWNLOAD





Promote and protect bone healing® - Get it right the first time!

**CERAMENT®** G with Gentamicin **CERAMENT®** V with Vancomycin **CERAMENT® BONE VOID FILLER** 

### **Evidence-based bone healing**

- Large amount of pre-clinical and clinical data (240+ publications and counting)
- Randomized controlled trial the CERTIFY study involves 135 patients and shows that CERAMENT Bone Void Filler is as good as autograft in bone remodeling<sup>1</sup>
- One and only orthobiologic product with robust long-term evidence: 94% infection-free after 6 year follow-up<sup>2</sup>

### **Clinical outcomes of diabetic foot osteomyelitis** surgeries that include CERAMENT G

The Silo technique for midfoot and hindfoot and intramedullary retrograde filling for the forefoot<sup>3</sup> Diabetic foot osteomyelitis 47 patients Mean follow-up: 16 weeks

> 94% limb salvage rate

88% infection eradication

Debridement and dead space management with CERAMENT G<sup>4</sup> Diabetic foot osteomyelitis 70 patients Mean follow-up time: 10 months

90% infection eradication

The Silo technique with CERAMENT G<sup>5</sup> Diabetic foot osteomyelitis for calcaneus 12 patients Mean follow-up time: 33 months

CERAMENT / ID

100% infection eradication

> 100% did not develop a fracture

uley, S., Guehring, T., Schulz, A.P., Schupfner, R., Raschke, M., et al., 'Autologous Iliac Bone Graft Compared with Biphasic Hydroxyapatite and Calcium S Jal Plateau Fractures: A Prospective, Randomized, Open-Label, Multicenter Study, The Journal of Bone and Joint Surgery. American Volume, 102.3 (2 uson, J.Y., Scarborough, M., Ramsden, A., Stubbs, D.A., Atkins, B.L., 'Mid- to Long Term Results of Single-Stage Surgery for Patients with Chronic Osteo oxyapatite and Calcium Sulfate C ne, 102.3 (2020), 1<u>79–93</u> rrier' The Br nt Journal, 104-B.9 (2022), 1095-1100

d Ceramic Carrier, the Bone & Joint Journal, 104-8-9 (2022), 1095–1100 Jimb salvage surgery in diabetic foot infection: encouraging early results with a local antibiotic carrier. The Diabetic Foot Journal. 2022;25(2):1–5. ant antibiotic loaded bio composite in the management of diabetic foot osteomyelitis - A multicentre study. Foot (Edinb). 2019;39:22-27. 'Single stage treatment of diabetic calcaneal osteomyelitis with an absorbable gentamicin-loaded calcium sulphate/hydroxyapatite biocomposite: The Silo technique.' Foot (Edinb).



### WORKSHOP & DEMO ZONE

The following demonstrations will be taking place at exhibitors' stands during the conference at the specified times.

DEMONSTRATION TIMES: 5.30-6.30PM

SBONESUPPORT USE AND APPLICATION OF CERAMENT IN FOOT AND ANKLE SURGERY

BONESUPPORT AB is a Scandinavian orthobiologics company that develops and markets CERAMENT®, an innovative range of radiopaque injectable osteoconductive and drug-eluting bioceramic products that have a proven ability to heal defects by remodelling to host bone in six to twelve months. We will discuss how to use in Foot and ankle and demonstrate the mixing of the product and answer questions from the floor.

SPEAKERS: Amy Neal – Sales Manager, Simon Morton – Sales Director

DEMONSTRATION TIMES: 5.30-6.30PM

#### Siocomposites' HOW TO PREPARE STIMULAN RAPID CURE READY FOR USE

Gemma will be demonstrating how to prepare STIMULAN Rapid Cure ready for use. The only calcium matrix approved for use in bone and soft tissue, suitable carrier for vancomycin, gentamicin and tobramycin.

SPEAKERS: Gemma Thomas, National Advocacy/North West Market Development Manager



DEMONSTRATION TIMES: Morning break, lunch and afternoon break

### **REGJOINT - SPACER/SCAFFOLD FOR MTP OA AND RA**

RegJoint is a tissue engineered solution using body's own healing mechanism to create a pseudo joint. The implant guides normal scar formation in joint cavity after a surgical operation, forming a flexible connective tissue.

#### PECAPLASTY - COME AND TRY THE PECAPLASTY MIS JIG

The Pecaplasty System delivers reproducible outcomes in percutaneous bunion correction. The instrument helps navigate the challenges of the procedure by controlling translation and providing accurate placement of the K-wires. PECA® Implants are used to fasten and stabilize the correction during the healing process.

### SMARTBONE FOR EVANS AND COTTON OSTEOTOMIES

Video demonstration featuring a case by Kaser Nazir.

NFORMATION

**EXHIBITOR** 



# **CONFERENCE INFORMATION**

### ACCESS

The ACC is fully accessible by wheelchair to all public areas by ramp or lift. If you have any access requirements, specifically in the auditorium, then do please let a member of the organising team know. Alternatively, you may ask any member of staff at the ACC. Admission to conference sessions Please ensure you are in your seat at least five minutes before the start of each session and that any phones or other electronic devices are turned to silent.

### **ATTENDEE LIST**

A downloadable list of participants (subject to the delegates' permission) is part of your digital delegate bag.

### **BADGES**

In the interests of security, please make sure that your name badge

is always clearly visible. If you lose your badge, please ask the staff at the registration desk to enable you to reprint a replacement as soon as possible.

### CERTIFICATES OF ATTENDANCE

Certificates will be emailed to delegates within two weeks of the conference taking place.

The certificate will reflect the number of days attended and the number of learning hours awarded.

### CLOAKROOM

There is a cloakroom for general use on the ground floor of the ACC.

Additional space will be made available for luggage on Saturday.

### RCPod rewards

As a member, you can make fantastic savings on a diverse range of products and services, as well as regular special offers through RCPod rewards. The benefits are designed to support you both professionally and personally and include travel, leisure, business and insurance offers.



Renew for 2024

EXHIBITOR

IST

**ORMATION** 

EXHIBITOR

The cloakrooms are always attended by a member of ACC staff; please note, however, that items are left at your own risk.

### CONFERENCE PRESENTATIONS

Presentations from the conference will be available to download from rcpod.org.uk/ps23 after the conference (subject to agreement by the speakers).

### **EMERGENCIES**

In the event of an emergency please contact a member of staff from Chamberlain Dunn or a member of the ACC security staff, who you will see throughout the building. In all other instances, please dial 999.

### **EXHIBITION**

The exhibition is an integral part of this conference and the support of all the organisations at the event is greatly appreciated. Please take your time to visit their stands. To see a full list of exhibitors at this year's conference, visit: rcpod.org.uk/ps23

### HEARING LOOP

Should you require this service, please visit the registration desk so that we can ensure it is in place for the sessions you are attending wherever possible.

Note that not all the rooms have this equipment.

### LUNCH

Delegates' lunch is provided and refreshments will be served in room 3A.

Water coolers are also located around the ACC.

### PHOTO AND VIDEO PRODUCTION

Please refrain from taking pictures of the presentations at any time.

There will be photography and/or video production taking place during the conference and the resulting images may be used for promotional purposes online and/or in printed materials.

Delegates who do not wish their images to be included in the material should contact the organisers by email at comms@rcpod.org.uk.

The College cannot be held responsible for your image appearing in photography or video taken by anyone attending the conference.

HOURS OF LEARNING









# **CONFERENCE INFORMATION**

### PRAYER ROOM

If you require a quiet space to pray, we have allocated a room for your use. Please speak to the registration staff who will direct you.

### **REFRESHMENTS**

Complimentary refreshments will be served in the exhibition area during the refreshment breaks indicated on the programme. There are several catering points available so please use them all to avoid congestion.

### **REGISTRATION DESK**

If you have any enquiries, please make your way to the registration desk outside of Rooms 3A/B, where a member of the Chamberlain Dunn team will be at hand to answer any questions or deal with any concerns that you may have. Official opening times are 22 November 2023: 08:00.

### SECURITY

In the interests of security, security personnel will be in different areas of the ACC.

Should you wish to report anything please talk to one of the security staff or contact a member of the conference team at the registration desk.

### **SPEAKER LISTINGS**

To see who is speaking at this year's conference, a full list is available to view at rcpod.org.uk/ps23. Dowload the conference app to also view speaker info and presentations.

### SOCIAL MEDIA

Delegates are strongly encouraged to Tweet ideas, debate and chat or to send comments at #FoPS2023 during the conference.

### WI-FI

The conference is offering delegates access to a free Wi-Fi service in the venue.

### LIVE VOTING

Live voting during the debates (session 4) will take place via the conference app. To vote go to the 'poll' tab in the session via the 'Event Agenda' or visit https:// pod23-81c61.apps.crowdcomms. com/pod23/live-polling/13646.

### **CONFERENCE APP**

To download the conference app please either scan the Qr code below or visit: https://crowdcomms.com/pod23/

FACULTY OF PODIATRIC SURGERY PODIATRIC SURGERY 2023

### DOWNLOAD YOUR PODIATRIC SURGERY 2023 APP

We're excited to provide you with a bespoke conference app, sponsored by PolyNovo. With all of the information and tools you need to make the most of the event.

SCAN THE QR CODE TO DOWNLOAD

12

PolyNovo

ROYAL COLLEGE

PROGRAMME ABOUT WELCOME

NFORMATION **EXHIBITOR** 

#### Registered Charity Number: 1193688





### Can you donate to help podiatrists in need?

Every year, Arch Support provides grants to members of the Royal College of Podiatry as well as former members and dependents of deceased members. These grants give financial support and practical help during difficult times.

### Hard times? Need support?

Arch Support is here to help you.

If you are a member or former member of the Royal College of Podiatry and need support, you can apply to the fund.

#### You can:

- Email: archsupport@rcpod.org.uk
- Telephone: 020 7234 8635

### To find out further information please visit: rcpod.org.uk/membership/arch-support

www.rcpod.org.uk The Royal College of Podiatry, Quartz House 207 Providence Square, Mill Street, London SE1 2EW

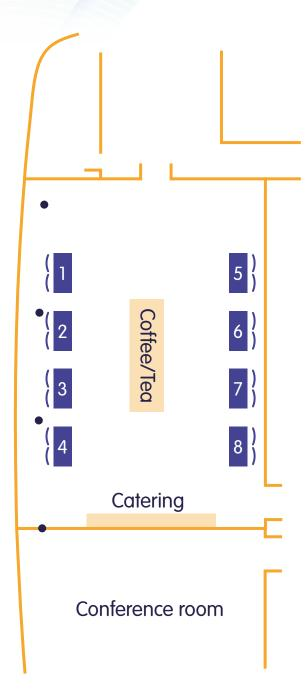
in association with







# EXHIBITION PLAN



### EXHIBITORS

Biocomposites	3
Bonesupport	8
CelticSMR Healthcare	6
deSoutter Medical	1
Lavender Medical	5
Marquardt	2
Polynovo	7
Sovereign Medial Group	4

# EXHIBITOR INFORMATION



**INFORMATION** 

LIST & PLAN

FORMATION

**XHIBITOR** 

**EXHIBITOR** 

CONFERENCE



### Sovereign Medial Group

#### Stand 4

Sovereign medical are proud to be silver sponsors of FOPS. Our mission is clear, providing our customers with top quality

and innovative solutions that improve patient outcomes. With over 23 years experience in supplying Podiatric and Orthopaedic surgeons, we are one of the most experienced medical distributors in the UK.



#### **Biocomposites** Stand 3

Biocomposites is an international medical device company that engineers, manufactures and markets world leading products

for use in infection management in bone and soft tissue.Based in Keele, UK, it has global operations across Europe, USA, Canada, China and India. Biocomposites is a world leader in the development of innovative calcium compounds for surgical use.



#### **Bonesupport** Stand 8

BONESUPPORT<sup>™</sup> sells CERAMENT, synthetic bone substitutes that promote and protect bone healing.

There are three CERAMENT products; CERAMENT BONE VOID FILLER, CERAMENT G with gentamicin and CERAMENT V with vancomycin. Our products are used when bone defects cannot heal by themselves.



### Polynovo

Stand 7

NovoSorb BTM (Biodegradable Temporising Matrix) is a unique synthetic dermal scaffold that provides an effective

reconstructive option for a range of complex wounds.

Including full thickness wounds, pressure ulcers, venous and diabetic ulcers, surgical wounds, trauma wounds, burns, and reconstruction.

### CelticSMR Healthcare

celticSMR

Stand 6

Celtic SMR are a rapidly growing distributor of diagnostic ultrasound, digital x-ray and therapeutic laser equipment.

### de Souttei

#### deSoutter Medical

Stand 1 MEDICAL

De Soutter Medical specialise in high performance powered orthopaedic tools.

The Osteodrive II is our most versatile system yet - with small bone surgery in mind, it now has a wider range of attachments and new ergonomic handle enhancing its flexibility and ease of use.

#### Lavender Medical

Lavender Medical Stand 5

Lavender Medical specialise in supplying innovative products to the orthopaedic community with a particular emphasis on the foot and ankle market. Our company represents several leading research-focused manufacturers to bring the latest technology available to the UK. We have a long association with the UK Podiatric Surgery community.



### Marquardt

Stand 2

Marquardt Medizintechnik is

based in Paichingen, Germany. Founded in 1980 since then production has been consistently geared towards medical implants Thus, Medical engineering solutions by Marquardt Medizintechnik offer the highest level of innovation, quality and service which is the decisive criteria for excellence in medical engineering.

# ROYAL COLLEGE of RO

# NOTES


# Joining membership 2024

As a member of the College you are:

### Always learning

Linked to our website is the College's Learning Management System (TALUS). This learning platform delivers tailored core CPD to members.



Biocomposites

ping you make the most of our products

STIMULAN

genex®

Biocomposites®




Renew for 2024

### The Biocomposites Companion

Your essential guide to making the most of STIMULAN – all in one straightforward app.

Our accessible app provides all the information you need to meet different clinical demands when using **STIMULAN**. From clinician tips to how-to videos, this is the expert support tool you need, right at your fingertips.







22 NOVEMBER 2023



### **PROUD TO BE SILVER SPONSORS** of the 2023 Podiatric Surgery Meeting



come visit us at table 4

smortbone<sup>®</sup> www.sovereignmedical.co.uk

